BUZZ VanEck Social Sentiment ETF



Fund Details

Fund Ticker	BUZZ
Intraday NAV (IIV)	BUZZIV
Index Ticker	BUZZTR
Total Net Assets (\$M)	70.22
Options	Available
Exchange	NYSE Arca
Inception Date	03/02/21

Fund Data

Number of Holdings	76
Currency	USD
Price/Earnings Ratio*	39.43
Price/Book Ratio*	3.33
Weighted Avg. Market Cap (\$M)	\$461,399
30-Day SEC Yield *	0.23%
NAV: 52 Week High/Low	\$21.59/\$13.77

*30-Day SEC Yield is based on the most recent 30-day period and reflects the investment income earned after deducting a fund's expenses for the period. This yield does not necessarily reflect the yield that an investor will receive. Distributions may vary from time to time. A weighted harmonic average is used to calculate this metric. Price/Book Ratio is the price of a security divided by the book value per share of the security. Price/Earnings Ratio is the price of a security divided by the last twelve months earnings per share of the security.

Fees and Expenses*

•	
Management Fee	0.75%
Other Expenses	
Gross Expense Ratio	0.75%
Fee Waivers and Expense Reimbursement	
Net Expense Ratio	0.75%

*Van Eck Associates Corporation (the "Adviser") will pay all expenses of the Fund, except for the fee payment under the investment management agreement, acquired fund fees and expenses, interest expense, offering costs, trading expenses, taxes and extraordinary expenses. Notwithstanding the foregoing, the Adviser has agreed to pay the offering costs until at least February 1, 2025. "Other Expenses" have been restated to reflect current

Fund Description

VanEck Social Sentiment ETF (BUZZ) seeks to track, as closely as possible, before fees and expenses, the price and yield performance of the BUZZ NextGen Al US Sentiment Leaders Index (BUZZTR), which is intended to track the performance of the 75 large cap U.S. stocks which exhibit the highest degree of positive investor sentiment and bullish perception based on content aggregated from online sources including social media, news articles, blog posts and other alternative datasets.

Top 10 Holdings

Holding Name	Ticker	% of Net Assets
COINBASE GLOBAL INC	COIN US	3.31
TESLA INC	TSLA US	3.16
ALPHABET INC	GOOGL US	3.08
SOFI TECHNOLOGIES INC	SOFIUS	3.02
NVIDIA CORP	NVDA US	3.00
RIVIAN AUTOMOTIVE INC	RIVN US	2.99
MICROSTRATEGY INC	MSTR US	2.97
AMAZON.COM INC	AMZN US	2.94
BOEING CO/THE	BA US	2.92
APPLE INC	AAPL US	2.89
Top 10 Total		30.28

These are not recommendations to buy or to sell any security. Securities and holdings may vary.

Performance History: Average Annual Total Returns* (%)

								LIFE
Month End as of 03/31/24	1 MO	3 МО	YTD	1 YR	3 YR	5 YR	10 YR	03/02/21
BUZZ (NAV)	5.37	14.80	14.80	44.49	-3.58			-4.58
BUZZ (Share Price)	5.35	14.77	14.77	44.55	-3.58			-4.57
BUZZTR (Index)	5.39	14.88	14.88	45.00	-3.22	13.76		-4.25
Performance Differential (NAV - Index)	-0.02	-0.08	-0.08	-0.51	-0.36			-0.33
S&P 500 Index	3.22	10.56	10.56	29.88	11.49	15.05	12.96	12.18
								LIFE
Quarter End as of 03/31/24	1 MO	3 МО	YTD	1 YR	3 YR	5 YR	10 YR	03/02/21
BUZZ (NAV)	5.37	14.80	14.80	44.49	-3.58			-4.58
BUZZ (Share Price)	5.35	14.77	14.77	44.55	-3.58			-4.57
BUZZTR (Index)	5.39	14.88	14.88	45.00	-3.22	13.76		-4.25
Performance Differential (NAV - Index)	-0.02	-0.08	-0.08	-0.51	-0.36			-0.33
,								

^{*}Returns less than one year are not annualized.

Effective August 18, 2016, BUZZ Holdings ULC implemented changes to the BUZZ NextGen AI US Sentiment Leaders Index construction rules. The index constituent count was increased from 25 to 75 stocks and the maximum constituent weight was reduce from 15% to 3%. These changes may result in more a diversified exposure to index constituents than under the rules in effect prior to this date. Past performance is no guarantee of future results.

The performance data quoted represents past performance. Past performance is not a guarantee of future results. Investment return and principal value of an investment will fluctuate so that an investor's shares, when redeemed, may be worth more or less than their original cost. Performance may be lower or higher than performance data quoted. Please call 800.826.2333 or visit vaneck.com for performance current to the most recent month ended.

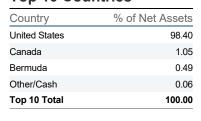
The "Net Asset Value" (NAV) of a VanEck Exchange Traded Fund (ETF) is determined at the close of each business day, and represents the dollar value of one share of the fund; it is calculated by taking the total assets of the fund, subtracting total liabilities, and dividing by the total number of shares outstanding. The NAV is not necessarily the same as the ETF 's intraday trading value. VanEck ETF investors should not expect to buy or sell shares at NAV.

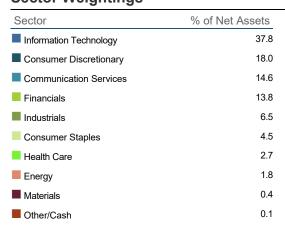
As of March 31, 2024

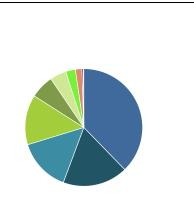
BUZZ VanEck Social Sentiment ETF

Top 10 Countries Sector Weightings

As of March 31, 2024







Index returns are not Fund returns and do not reflect any management fees or brokerage expenses. Certain indices may take into account withholding taxes. Investors can not invest directly in the Index. Index returns assume that dividends have been reinvested.

An investment in the Fund may be subject to risks which include, among others, risks related to social media analytics, equity securities, medium-capitalization companies, information technology sector, communication services sector, consumer discretionary sector, financials sector, market, operational, high portfolio turnover, index tracking, authorized participant concentration, no guarantee of active trading market, trading issues, passive management, fund shares trading, premium/discount risk and liquidity of fund shares, non-diversified and index-related concentration risks, all of which may adversely affect the Fund. Medium-capitalization companies may be subject to elevated risks.

Investing in companies based on social media analytics involves the potential risk of market manipulation because social media posts may be made with an intent to inflate, or otherwise manipulate, the public perception of a company stock or other investment. Although the Sentiment Leaders Index provider attempts to mitigate the potential risk of such manipulation by employing screens to identify posts which may be computer generated or deceptive and by employing market capitalization and trading volume criteria to remove companies which may be more likely targets for such manipulation, there is no guarantee that the Sentiment Leaders Index's model will successfully reduce such risk. Furthermore, text and sentiment analysis of social media postings may prove inaccurate in predicting a company's stock performance.

Investing involves substantial risk and high volatility, including possible loss of principal. An investor should consider the investment objective, risks, charges and expenses of the Fund carefully before investing. To obtain a prospectus and summary prospectus, which contains this and other information, call 800.826.2333 or visit vaneck.com. Please read the prospectus and summary prospectus carefully before investing.

The S&P 500 Index is a product of S&P Dow Jones Indices LLC and/or its affiliates and has been licensed for use by Van Eck Associates Corporation. Copyright © 2024 S&P Dow Jones Indices LLC, a division of S&P Global, Inc., and/or its affiliates. All rights reserved. Redistribution or reproduction in whole or in part are prohibited without written permission of S&P Dow Jones Indices LLC. For more information on any of S&P Dow Jones Indices LLC's indices please visit www.spglobal.com/spdjj/en/. S&P® is a registered trademark of S&P Global and Dow Jones® is a registered trademark of Dow Jones Trademark Holdings LLC. Neither S&P Dow Jones Indices LLC, Dow Jones Trademark Holdings LLC, their affiliates nor their third party licensors make any representation or warranty, express or implied, as to the ability of any index to accurately represent the asset class or market sector that it purports to represent and neither S&P Dow Jones Indices LLC, Dow Jones Trademark Holdings LLC, their affiliates nor their third party licensors shall have any liability for any errors, omissions, or interruptions of any index or the data included therein.

BUZZ NextGen AI US Sentiment Leaders Index (the "BUZZ Index") is a product of BUZZ HOLDINGS ULC ("BUZZ Holdings"), and has been Licensed to Van Eck Corporation for use in connection with the VanEck Social Sentiment ETF. "BUZZ" is a trademark of BUZZ Holdings, which have been licensed by Van Eck Associates Corporation for use in connection with the BUZZ Index. VanEck Social Sentiment ETF is not sponsored, endorsed, sold or promoted by BUZZ Holdings or its shareholders, including Periscope Capital Inc., or the licensor of the BUZZ Index, and/or their respective affiliates and third party licensors. BUZZ Holdings makes no representation or warranty, express or implied, to the owners of the VanEck Social Sentiment ETF or any member of the public regarding the advisability of investing in securities generally or in VanEck Social Sentiment ETF, particularly or the ability of the BUZZ Index to track general market performance. Licensor's only relationship to the Licensee is the licensing of the Index which is determined and composed by Licensor without regard to Licensee or the Product(s). Licensor has no obligation to take the needs of the Licensee or the Product(s) into consideration in determining or composing the Index. Licensor shall not be liable to any person for any error in the Index nor shall it be under any obligation to advise any person of any error therein. BUZZ Holdings is not an investment advisor and the inclusion of a security in the BUZZ Index is not a recommendation by BUZZ Holdings to buy, sell, or hold such security, nor should it be considered investment advisor mentations.

"BUZZ" is a trademark of BUZZ NextGen AI US Sentiment Leaders Index and is used under License.

This content is published in the United States for residents of specified countries. Investors are subject to securities and tax regulations within their applicable jurisdictions that are not addressed on this content. Nothing in this content should be considered a solicitation to buy or an offer to sell shares of any investment in any jurisdiction where the offer or solicitation would be unlawful under the securities laws of such jurisdiction, nor is it intended as investment, tax, financial, or legal advice. Investors should seek such professional advice for their particular situation and jurisdiction.

Van Eck Securities Corporation, Distributor, a wholly-owned subsidiary of Van Eck Associates Corporation | 666 Third Avenue | New York, NY 10017

FUND TICKER: BUZZ 800.826.2333 <u>VANECK.COM</u>