

# No Energy Transition without Green Metals



**Charl Malan** Senior Analyst, Global Resources



**Tom Butcher**Director of ESG,
Product Marketing



Shawn Reynolds Portfolio Manager, Global Resources, Environmental Sustainability

We believe the energy transition can only happen with green metals and minerals. Therefore, availability and security of supply are critical.

The energy transition offers potentially exciting and unprecedented investment opportunities that may be historic in terms of both the impact on the global economy and potential returns. However, we firmly believe that there will be **no successful energy transition without successful development of green metals and minerals**. Investments across several green commodities and those companies engaged in exploring, developing, producing, processing and recycling them, are a necessity and could be compelling.

We believe the "energy trilemma" that the world is facing - that is, delivering secure, clean and affordable energy – can only be successfully addressed by effectively developing secure, clean and affordable green metals and minerals.

Some of the most prominent among the metals and minerals we group as green are cobalt, copper, graphite, lithium, nickel, manganese and the rare earth elements.

Green metals and minerals are essential to a wide variety of clean energy technologies and supporting infrastructure, whether in solar panels, wind turbine nacelles, etc., or the copper wire connecting an electric vehicle ("EV") to its charging station.

# **Relative Importance of Various Minerals for Clean Energy Technologies**

	Copper	Cobalt	Nickel	Lithium	REEs	Chromium	Zinc	PGMs	Aluminum
Solar PV	•			-	-	-			
Wind	•	-				•			•
Hydro	•	-				•			•
CSP	•			•		•	•		•
Bioenergy	•			-	-	-	•		•
Geothermal			•	-	-	•			
Nuclear	•		•		-	•			
Electricity Networks	•								•
EVs & Battery Storage	•	•	•	•	•				•
Hydrogen					•				

■ High ■ Medium ■ Low

Source: IEA, Data as of May 2021. Terminology: REEs=Rare Earth Elements; PGMs = Platinum Group Metals; CSP = Concentrating Solar Power

vaneck.com | 800.826.2333 <u>1</u>

### **An Inflection Point**

We believe that demand for the natural resources, especially green metals and minerals, that are essential to the energy transition, and that the transition itself, are at an inflection point. As both the breadth and depth of requirements become increasingly apparent, so does the challenge of meeting those needs—from where, in terms of supply/demand, we currently (and will) stand.

The International Renewable Energy Agency ("IRENA") estimates that a cumulative investment of \$150 *trillion*<sup>1</sup> is needed to reach "Net Zero" by 2050. We see green metals (without which the Net Zero target will not be possible) as constituting one of our most exciting and compelling natural resources investment themes. As such, it would likely rival the mining super-cycle we had in the 2000s when Chinese demand for metals skyrocketed.

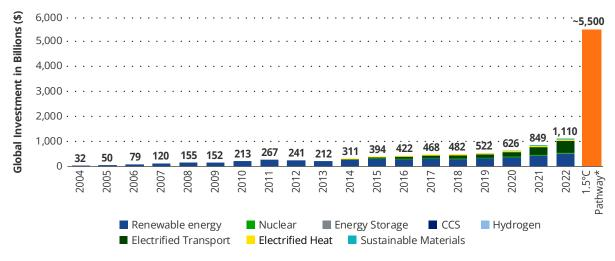
In addition to believing that demand is at an inflection point, thus, creating long-term investment opportunities (the precedent is there: metals have always been vital for industry, including green metals), we have noted three critical drivers:

- Clean energy technologies are *dependent* on the use of green metals and their concentration in those technologies is highly *intensive*. New technologies to produce clean energy require a quantum leap in terms of usage of these metals.
- Supply of these minerals and metals will struggle to keep up with burgeoning demand associated with the inevitable
  energy transition. Every aspect of green metal mining—from access to economics to social acceptance—suggests it
  will take longer and be more difficult and expensive to extract.
- Security of supply concerns are driving major geopolitical concerns. Control of many, if not most, green metals
  and minerals is concentrated in the hands of one country—China. This has led to unprecedented formulation
  of on-shoring/friend-shoring measures and policies creating opportunities across the extraction, processing and
  recycling industries.

IRENA's projected massive investment needed to reach "Net Zero" by 2050 suggests we are at the beginning of a multi-decade structural shift. To reach this figure of \$150 trillion, investment on an annual basis needs to be at approximately \$5.5 trillion, compared to the current \$1.1 trillion estimate.<sup>2</sup>

It is important from an investment standpoint to recognize that opportunities lie not just in renewable energy, but much more broadly in industries such as smart grids, energy efficiency and, in particular, electrified transport and energy storage.

## Global Investment in Resource Transition (\$ Billion)



Source: BloombergNEF. Data as of January 2023.

# Already Happening

While long-term demand looks positive, what about the near term? We believe that, in the near term, demand looks strong, particularly in clean energy.

In 2022, clean energy deployment achieved new records. Globally, approximately 340 Gigawatts ("GW") of capacity was installed. This was mainly driven by solar, which increased by 35% from 2021. While China led the way, adding approximately 100 GW, solar additions in the EU grew almost 50%, not least as the region responded to cuts in the supply of Russian gas. In 2023, global installations are expected to increase 30% over those of 2022, with China alone on track to add a further 150 GW.

vaneck.com | 800.826.2333

Also in 2022, EV sales, registering a 60% increase over 2021, topped 10 million units for the first time. This meant that EV sales were 14% of all new car sales, up from less than 5% in 2020. China, once again, led the way with 60% of global EV sales, followed by the EU and the U.S.

2023 is setting up to be a very strong year. Global solar capacity is expected to increase by 30%, mainly from China, as it is on track to add another 150 GW. And for the first six months of 2023, electric vehicle sales were 40% higher than for the same period last year.

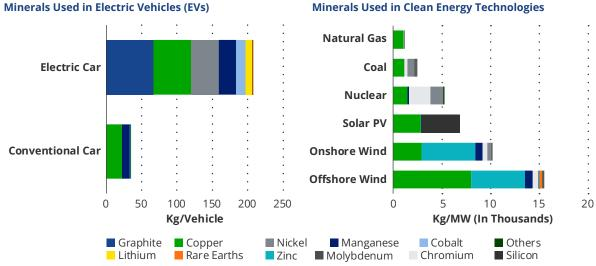
Within the U.S., EVs' market share of U.S. vehicle sales continues to increase. From 3.2% in 2021 to 5.7% in 2022 and to 7.0% in the first half of 2023. (In the second quarter of 2023 alone, there was a 48.8% rise in sales over the same period in 2022.)

# **Green Metals Dependency and Intensity**

Clean energy is both green metals dependent and green metals intensive.

An average-sized electric car needs over 200kg of specialized metals and minerals, while a similar-sized conventional car needs approximately 30 kg. According to the International Energy Agency<sup>3</sup>, EVs can require anywhere between six to eight times (6-8x) more such minerals than conventional gas-powered vehicles (see illustration below).

Equally important, though, is the range of minerals required. While among these the most commonly mentioned metals are cobalt, lithium and nickel, graphite (which is not a metal) is of comparable, if not greater, importance. By weight, graphite accounts for approximately 50% of a lithium-ion battery, while the figure for lithium is just some 8% - 10%. The opportunity set can often be wider than that enumerated by some market commentators.



Source: IEA. Data as of May 2021

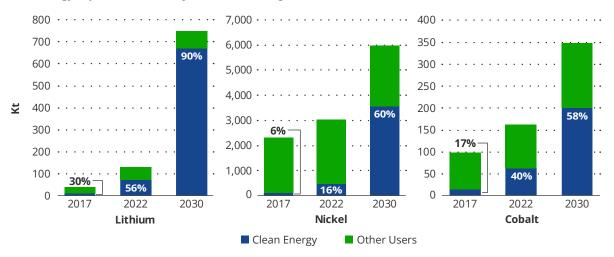
Mineral usage in clean energy technologies is also extremely intensive relative to conventional energy sources. For example, an offshore wind plant requires approximately thirteen times (13x) more minerals than a similarly-sized gas-fired power plant (see illustration above).

vaneck.com | 800.826.2333

### Supply Will Strain to Keep Up with Demand

The dependency and intensity of use of green metals by almost all renewable energy technologies imply that demand for these metals will skyrocket and supply will greatly struggle to keep up.

# Clean Energy Expected to be a Major Force in Driving Demand



Source: IEA. Goldman Sachs, Data as of July 2023. Net-Zero (NZE) scenario in which coordinated efforts alingn us on a pathway well below Paris Agreement's Initial 2°C Target.

Since 2017, demand for lithium has tripled and that for nickel and cobalt has increased by 40% and 70%, respectively. Over the same period, clean energy demand as a percentage of total demand has jumped from 30% to 56% for lithium, for nickel, from 6% to 16% and, for cobalt, from 17% to 40%.

Looking forward to 2030, lithium demand is expected to surge, with approximately 90% of total demand forecast to come from clean energy technologies. The same is true for nickel and cobalt, where demand for clean energy is expected to be around 60% of total demand.

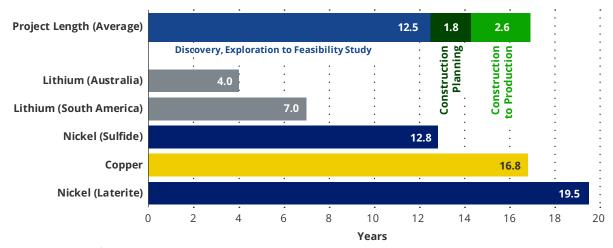
Sustaining current supply is also becoming a major concern: mines are aging, grade quality is diminishing and there has been persistent underinvestment in the industry. In addition to new discoveries becoming less frequent and of lower quality, assets are deeper. This can both add a new layer of complication to production and increase costs. Another issue is the availability of labor, with mining companies finding it **increasingly difficult to find the talent they need.** 

Additionally, bringing on new supplies can take much longer than it used to, leading to insufficient supply volume to meet increasing demand.

Mining is complex and both capital- and equipment-intensive. Typically, mines are in remote and extreme locations. In addition, tighter requirements around ESG can be challenging. The result is that, for a new mine, the lead time, from discovery to exploration, financial investment decisions, construction and production, is very long. The average mining project development time is 16 years (see below). Even expanding existing operations can take years. The U.S. exemplifies the difficulty, time and capital required to develop a new mine. A stark example of this is the Resolution Copper Project in Arizona which remains stalled since 2008.

vaneck.com | 800.826.2333

### Average Mining Project Development Lead Times (From Discovery To Production)

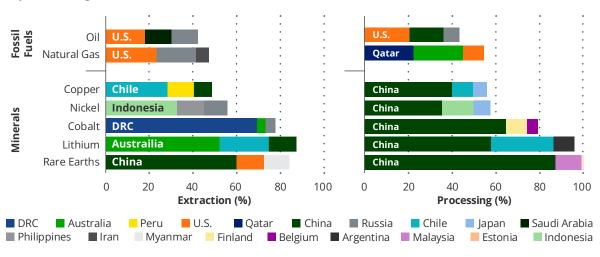


Source: IEA. Data as of May 2021

# **Security of Supply**

While consumers and investors are placing a greater emphasis on responsible sourcing of minerals, there is heightened concern over the increasing geopolitical complexity of supply chains (see below). Global concerns continue to mount over the geographic concentration of minerals extraction/processing. This has led some governments to incentivize development of domestic onshore supply .

Top 3 Producing Countries of Selected Minerals and Fossil Fuels (2019)



Source: IEA. Data as of May 2021.

The U.S. may be the top country both extracting and processing oil (and currently the world's top producer of liquid natural gas ("LNG")), but when it comes to the processing of green metals, for cobalt, copper, lithium, nickel and the rare earth elements ("REEs"), China dominates.

Of these metals, China is also the world's largest miner of REEs. Just four other countries dominate production of the other metals: cobalt - the Democratic Republic of Congo ("DRC"); copper - Chile; lithium - Australia; and nickel - Indonesia.

With this in mind, it is hardly surprising that, in the U.S., the White House lists the security of supply as a significant threat. Using fossil fuels as an analog, despite the country being a significant producer of fossil fuels, we are all too well aware of what can happen when OPEC announces supply cuts.

We believe that herein lies an opportunity as more countries invest in the green metals industry to control their path to energy security and transition.

vaneck.com | 800.826.2333

5

### Conclusion

The energy transition can only happen with green metals and minerals and availability and security of supply are critical. New energy technologies require and are dependent on the intensive use of green metals.

Based on the Paris Accord, the IEA is projecting the following green metals demand growth. Lithium is expected to grow fastest, with demand growing over 40 times by 2040, while that for graphite, cobalt and nickel is expected to grow by over 20 times.

We need to put this into the context of global supply. In 2019, the mining industry produced around 2.6 billion tons of iron ore, of which most was consumed in the steel industry. At the same time, the mining industry produced only about 21 million tons of copper, with most being consumed in the construction industry.

However, this is where it all gets interesting. In the same year, the *whole* mining industry produced only 2.7 million tons of nickel, a little more than 1 million tons of graphite, 950,000 tons of manganese, 280,000 tons of rare earth, 200,000 tons of lithium and about 170,000 tons of cobalt. In terms of volume alone, contrast this with the output of just one of the big six diversified miners: 350 *million* tons of iron ore annually.

The green metals numbers are small. The industry is small. The mines even smaller. And yet, we have inordinately high expectations of the industry. Whether they can be met remains to be seen.

In conclusion, VanEck believes the "energy trilemma"— secure, clean, and affordable energy—is at an inflection point, creating interesting long-term investment opportunities across the green metals "spectrum." From not only a fundamental (supply/demand) standpoint but also from a security perspective, the drivers are already there. We just see them becoming even more powerful.

Recognizing the considerable potential of green metals, the portfolio of VanEck's **Global Resources Fund (ticker GHAAX)** reflects its investment team's confidence in both the metals' importance in the energy transition and, in particular, clean energy solutions. Additionally, it can provide investors with access to green metals exposure.

While large, diversified metals and mining companies are heavily involved in the extraction and processing of green metals, their revenues and expenses are often far more influenced by bulk metals such as iron ore. As a result, investors are left with few other options to gain direct exposure to this long-term narrative.

As passively managed funds, the VanEck Green Metals ETF (GMET) and VanEck Rare Earth/Strategic Metals ETF (REMX) offer exposure to those companies primarily involved in producing, refining and recycling of these metals. Though it can be difficult to pinpoint the exact exposure to any one metal, both ETFs provide meaningful access to the metals taking center stage in the aforementioned secular trend.

Links to third party websites are provided as a convenience and the inclusion of such links does not imply any endorsement, approval, investigation, verification or monitoring by us of any content or information contained within or accessible from the linked sites. By clicking on the link to a non-VanEck webpage, you acknowledge that you are entering a third-party website subject to its own terms and conditions. VanEck disclaims responsibility for content, legality of access or suitability of the third-party websites.

vaneck.com | 800.826.2333 6

<sup>&</sup>lt;sup>1</sup> IRENA: World Energy Transitions Outlook 2023 – VOLUME 1, https://www.irena.org/Digital-Report/World-Energy-Transitions-Outlook-2023.

<sup>&</sup>lt;sup>2</sup>BloombergNEF: Global Low-Carbon Energy Technology Investment Surges Past \$1 Trillion for the First Time, January 26, 2023, https://about.bnef.com/blog/global-low-carbon-energy-technology-investment-surges-past-1-trillion-for-the-first-time/.

<sup>&</sup>lt;sup>3</sup> IEA: The Role of Critical Minerals in Clean Energy Transitions, May 2021, https://www.iea.org/reports/the-role-of-critical-minerals-in-clean-energy-transitions.

### **Important Disclosure**

This is not an offer to buy or sell, or a recommendation to buy or sell any of the securities, financial instruments or digital assets mentioned herein. The information presented does not involve the rendering of personalized investment, financial, legal, tax advice, or any call to action. Certain statements contained herein may constitute projections, forecasts and other forward-looking statements, which do not reflect actual results, are for illustrative purposes only, are valid as of the date of this communication, and are subject to change without notice. Actual future performance of any assets or industries mentioned are unknown. Information provided by third party sources are believed to be reliable and have not been independently verified for accuracy or completeness and cannot be guaranteed. VanEck does not guarantee the accuracy of third party data. The information herein represents the opinion of the author(s), but not necessarily those of VanEck or its other employees.

ESG integration is the practice of incorporating material environmental, social and governance (ESG) information or insights alongside traditional measures into the investment decision process to improve long term financial outcomes of portfolios. **Unless otherwise stated within an active investment strategy's investment objective, inclusion of this statement does not imply that an active investment strategy has an ESG-aligned investment objective, but rather describes how ESG information may be integrated into the overall investment process.** 

ESG investing is qualitative and subjective by nature, and there is no guarantee that the factors utilized by VanEck or any judgment exercised by VanEck will reflect the opinions of any particular investor. Information regarding responsible practices is obtained through voluntary or third-party reporting, which may not be accurate or complete, and VanEck is dependent on such information to evaluate a company's commitment to, or implementation of, responsible practices. Socially responsible norms differ by region. There is no assurance that the socially responsible investing strategy and techniques employed will be successful. **An investment strategy may hold securities of issuers that are not aligned with ESG principles.** 

You can lose money by investing in the VanEck Global Resources Fund (GHAAX). Any investment in the Fund should be part of an overall investment program, not a complete program. The Fund is subject to risks which may include, but are not limited to, risks associated with active management, commodities and commodity-linked derivatives, derivatives, direct investments, emerging market issuers, ESG investing strategy, foreign currency, foreign securities, global resources sector, market, operational, investing in other funds, small- and medium capitalization companies, special purpose acquisition companies, and special risk considerations of investing in Canadian issuers, all of which may adversely affect the Fund. Emerging market issuers and foreign securities may be subject to securities markets, political and economic, investment and repatriation restrictions, different rules and regulations, less publicly available financial information, foreign currency and exchange rates, operational and settlement, and corporate and securities laws risks. Small- and medium-capitalization companies may be subject to elevated risks. Derivatives may involve certain costs and risks such as liquidity, interest rate, and the risk that a position could not be closed when most advantageous.

An investment in the VanEck Green Metals ETF (GMET) may be subject to risks which include, but are not limited to, risks related to investments in green metals, clean energy companies, regulatory action and changes in governments, rare earth and strategic metals companies, special risk considerations of investing in Asian, Australian, Chinese, African and South African issuers, Stock Connect, foreign securities, emerging market issuers, foreign currency, basic materials sector, mining industry, small- and medium-capitalization companies, cash transactions, equity securities, market, operational, index tracking, authorized participant concentration, no guarantee of active trading market, trading issues, passive management, fund shares trading, premium/discount and liquidity of fund shares, non-diversified and index-related concentration risks, all of which may adversely affect the Fund. Emerging market issuers and foreign securities may be subject to securities markets, political and economic, investment and repatriation restrictions, different rules and regulations, less publicly available financial information, foreign currency and exchange rates, operational and settlement, and corporate and securities laws risks. Small- and medium-capitalization companies may be subject to elevated risks. Investments in Chinese issuers may entail additional risks that include, among others, lack of liquidity and price volatility, currency devaluations and exchange rate fluctuations, intervention by the Chinese government, nationalization or expropriation, limitations on the use of brokers, and trade limitations.

An investment in the VanEck Rare Earth/Strategic Metals ETF (REMX) may be subject to risks which include, but are not limited to, risks related to investments in rare earth and strategic metals companies, basic materials sector, regulatory action and changes in governments, special risk considerations of investing in Australian, Asian and Chinese issuers, Stock Connect, foreign securities, emerging market issuers, foreign currency, depositary receipts, small- and medium-capitalization companies, cash transactions, equity securities, market, operational, index tracking, authorized participant concentration, no guarantee of active trading market, trading issues, passive management, fund shares trading, premium/discount risk and liquidity of fund shares, issuer-specific changes, non-diversified and index-related concentration risks, all of which may adversely affect the Fund. Emerging market issuers and foreign securities may be subject to securities markets, political and economic, investment and repatriation restrictions, different rules and regulations, less publicly available financial information, foreign currency and exchange rates, operational and settlement, and corporate and securities laws risks. Small- and medium-capitalization companies may be subject to elevated risks. Investments in Chinese issuers may entail additional risks that include, among others, lack of liquidity and price volatility, currency devaluations and exchange rate fluctuations, intervention by the Chinese government, nationalization or expropriation, limitations on the use of brokers, and trade limitations.

Investing involves risk, including possible loss of principal. Please call 800.826.2333 or visit vaneck.com for a free prospectus and summary prospectus. An investor should consider investment objectives, risks, charges and expenses of the investment company carefully before investing. The prospectus and summary prospectus contain this and other information. Please read the prospectus and summary prospectus carefully before investing.

© 2023 Van Eck Securities Corporation, Distributor, a wholly-owned subsidiary of Van Eck Associates Corporation.



Van Eck Securities Corporation, Distributor A wholly-owned subsidiary of Van Eck Associates Corporation

666 Third Avenue | New York, NY 10017 vaneck.com | 800.826.2333

Exchange-Traded Funds
Mutual Funds
Institutional Funds
Model Delivery
Separately Managed Accounts
UCITS Funds
UCITS Exchange-Traded Funds