

**MARKET VECTORS
CORPORATE BOND ETFs**

Fallen Angel High Yield Bond ETF	ANGL [®]
Investment Grade Floating Rate ETF	FLTR [®]
Treasury-Hedged High Yield Bond ETF	THHY [®]

**MARKET VECTORS
EQUITY INCOME ETFs**

BDC Income ETF	BIZD [®]
Mortgage REIT Income ETF	MORT [®]
Preferred Securities ex Financials ETF	PFXF [®]

**MARKET VECTORS
INTERNATIONAL BOND ETFs**

Emerging Markets Aggregate Bond ETF	EMAG [™]
Emerging Markets High Yield Bond ETF	HYEM [®]
Emerging Markets Local Currency Bond ETF	EMLC [®]
International High Yield Bond ETF	IHY [®]
Renminbi Bond ETF	CHLC [®]

Principal U.S. Listing Exchange for each Fund: NYSE Arca, Inc.

The U.S. Securities and Exchange Commission has not approved or disapproved these securities or passed upon the accuracy or adequacy of this Prospectus. Any representation to the contrary is a criminal offense.

TABLE OF CONTENTS

Summary Information

Market Vectors BDC Income ETF (BIZD)	1
Emerging Markets Aggregate Bond ETF (EMAG)	5
Market Vectors Emerging Markets High Yield Bond ETF (HYEM)	10
Market Vectors Emerging Markets Local Currency Bond ETF (EMLC)	15
Market Vectors Fallen Angel High Yield Bond ETF (ANGL)	20
Market Vectors International High Yield Bond ETF (IHY)	25
Market Vectors Investment Grade Floating Rate ETF (FLTR)	30
Market Vectors Mortgage REIT Income ETF (MORT)	34
Market Vectors Preferred Securities ex Financials ETF (PFXF)	39
Market Vectors Renminbi Bond ETF (CHLC)	44
Market Vectors Treasury-Hedged High Yield Bond ETF (THHY)	50
Summary Information About Purchases and Sales of Fund Shares and Taxes	55
Additional Information About the Funds' Investment Strategies and Risks	56
Tax Advantaged Product Structure	73
Portfolio Holdings	73
Management of the Funds	74
Portfolio Managers	75
Shareholder Information	75
Index Providers	79
Market Vectors® US Business Development Companies Index	80
Market Vectors® EM Aggregate Bond Index	81
The BofA Merrill Lynch High Yield US Emerging Markets Liquid Corporate Plus Index	82
J.P. Morgan Government Bond Index–Emerging Markets Global Core Index	83
The BofA Merrill Lynch US Fallen Angel High Yield Index	84
The BofA Merrill Lynch Global Ex-US Issuers High Yield Constrained Index	85
Market Vectors® US Investment Grade Floating Rate Index	86
Market Vectors® Global Mortgage REITs Index	87
Wells Fargo® Hybrid and Preferred Securities ex Financials Index	88
Market Vectors® Renminbi Bond Index	89
Market Vectors® US Treasury-Hedged High Yield Bond Index	90
License Agreements and Disclaimers	91
Financial Highlights	95
Premium/Discount Information	102
General Information	102

SUMMARY INFORMATION

INVESTMENT OBJECTIVE

Market Vectors BDC Income ETF (the “Fund”) seeks to replicate as closely as possible, before fees and expenses, the price and yield performance of the Market Vectors® US Business Development Companies Index (the “BDC Index”).

FUND FEES AND EXPENSES

The following tables describe the fees and expenses that you may pay if you buy and hold shares of the Fund (“Shares”).

Shareholder Fees <i>(fees paid directly from your investment)</i>	None
---	------

Annual Fund Operating Expenses

(expenses that you pay each year as a percentage of the value of your investment)

Management Fee	0.40%
Other Expenses	0.41%
Acquired Fund Fees and Expenses ^(a)	<u>8.77%</u>
Total Annual Fund Operating Expenses ^(b)	9.58%
Fee Waivers and Expense Reimbursement ^(b)	<u>(0.41)%</u>
Total Annual Fund Operating Expenses After Fee Waiver and Expense Reimbursement ^(b)	9.17%

^(a) “Acquired fund fees and expenses” include fees and expenses incurred indirectly by the Fund as a result of investments in other investment companies, including business development companies (“BDCs”). Because acquired fund fees and expenses are not borne directly by the Fund, they will not be reflected in the expense information in the Fund’s financial statements and the information presented in the table will differ from that presented in the Fund’s financial highlights included in the Fund’s reports to shareholders.

^(b) Van Eck Associates Corporation (the “Adviser”) has agreed to waive fees and/or pay Fund expenses to the extent necessary to prevent the operating expenses of the Fund (excluding acquired fund fees and expenses, interest expense, offering costs, trading expenses, taxes and extraordinary expenses) from exceeding 0.40% of the Fund’s average daily net assets per year until at least September 1, 2015. During such time, the expense limitation is expected to continue until the Fund’s Board of Trustees acts to discontinue all or a portion of such expense limitation.

EXPENSE EXAMPLE

This example is intended to help you compare the cost of investing in the Fund with the cost of investing in other funds. This example does not take into account brokerage commissions that you pay when purchasing or selling Shares of the Fund. The example assumes that you invest \$10,000 in the Fund for the time periods indicated and then redeem all of your Shares at the end of those periods.

The example also assumes that your investment has a 5% annual return and that the Fund’s operating expenses remain the same. Although your actual costs may be higher or lower, based on these assumptions, your costs would be:

YEAR	EXPENSES
1	\$ 898
3	\$2,651
5	\$4,247
10	\$7,640

PORTFOLIO TURNOVER

The Fund will pay transaction costs, such as commissions, when it purchases and sells securities (or “turns over” its portfolio). A higher portfolio turnover will cause the Fund to incur additional transaction costs and may result in higher taxes when Fund Shares are held in a taxable account. These costs, which are not reflected in annual fund operating expenses or in the example, may affect the Fund’s performance. During the most recent fiscal year, the Fund’s portfolio turnover rate was 14% of the average value of its portfolio.

PRINCIPAL INVESTMENT STRATEGIES

The Fund normally invests at least 80% of its total assets in securities that comprise the Fund's benchmark index. The BDC Index is comprised of BDCs. To be eligible for the BDC Index and qualify as a BDC, a company must be organized under the laws of, and have its principal place of business in, the United States, be registered with the Securities and Exchange Commission (the "SEC") and have elected to be regulated as a BDC under the Investment Company Act of 1940, as amended (the "1940 Act"). BDCs are vehicles whose principal business is to invest in, lend capital to or provide services to privately-held companies or thinly traded U.S. public companies. Micro-, small- and medium-capitalization BDCs are eligible for inclusion in the BDC Index. As of June 30, 2014, the BDC Index included 28 securities of companies with a market capitalization range of between approximately \$99.2 million to \$5.3 billion and a weighted average market capitalization of \$2.0 billion. This 80% investment policy is non-fundamental and may be changed without shareholder approval upon 60 days' prior written notice to shareholders.

The 1940 Act places limits on the percentage of the total outstanding stock of a BDC that may be owned by the Fund; however, exemptive relief from the SEC applicable to the Fund permits it to invest in BDCs in excess of this limitation if certain conditions are met (the "Exemptive Relief").

The Fund, using a "passive" or indexing investment approach, attempts to approximate the investment performance of the BDC Index by investing in a portfolio of securities that generally replicates the BDC Index. The Adviser expects that, over time, the correlation between the Fund's performance before fees and expenses and that of the BDC Index will be 95% or better. A figure of 100% would indicate perfect correlation.

The Fund will concentrate its investments in a particular industry or group of industries to the extent that the BDC Index concentrates in an industry or group of industries. As of June 30, 2014, the BDC Index was concentrated in the financial services sector.

PRINCIPAL RISKS OF INVESTING IN THE FUND

Investors in the Fund should be willing to accept a high degree of volatility in the price of the Fund's Shares and the possibility of significant losses. An investment in the Fund involves a substantial degree of risk. An investment in the Fund is not a deposit with a bank and is not insured or guaranteed by the Federal Deposit Insurance Corporation or any other government agency. Therefore, you should consider carefully the following risks before investing in the Fund, each of which could significantly and adversely affect the value of an investment in the Fund.

Risk of Investing in BDCs. BDCs generally invest in less mature U.S. private companies or thinly traded U.S. public companies which involve greater risk than well-established publicly-traded companies. While the BDCs that comprise the BDC Index are expected to generate income in the form of dividends, certain BDCs during certain periods of time may not generate such income. The Fund will indirectly bear its proportionate share of any management fees and other operating expenses incurred by the BDCs and of any performance-based or incentive fees payable by the BDCs in which it invests, in addition to the expenses paid by the Fund. A BDC's incentive fee may be very high, vary from year to year and be payable even if the value of the BDC's portfolio declines in a given time period. Incentive fees may create an incentive for a BDC's manager to make investments that are risky or more speculative than would be the case in the absence of such compensation arrangements, and may also encourage the BDC's manager to use leverage to increase the return on the BDC's investments. The use of leverage by BDCs magnifies gains and losses on amounts invested and increases the risks associated with investing in BDCs. A BDC may make investments with a larger amount of risk of volatility and loss of principal than other investment options and may also be highly speculative and aggressive.

The 1940 Act imposes certain constraints upon the operations of a BDC. For example, BDCs are required to invest at least 70% of their total assets primarily in securities of U.S. private companies or thinly traded U.S. public companies, cash, cash equivalents, U.S. government securities and high quality debt investments that mature in one year or less. Generally, little public information exists for private and thinly traded companies in which a BDC may invest and there is a risk that investors may not be able to make a fully informed evaluation of a BDC and its portfolio of investments. With respect to investments in debt instruments, there is a risk that the issuers of such instruments may default on their payments or declare bankruptcy. Many debt investments in which a BDC may invest will not be rated by a credit rating agency and will be below investment grade quality. These investments are commonly referred to as "junk bonds" and have predominantly speculative characteristics with respect to an issuer's capacity to make payments of interest and principal. Although lower grade securities are potentially higher yielding, they are also characterized by high risk. In addition, the secondary market for lower grade securities may be less liquid than that of higher rated securities.

Certain BDCs may also be difficult to value since many of the assets of BDCs do not have readily ascertainable market values. Therefore, such assets are most often recorded at fair value, in good faith, in accordance with valuation procedures adopted by such companies, which may potentially result in material differences between a BDC's net asset value ("NAV") per share and its market value.

Additionally, a BDC may only incur indebtedness in amounts such that the BDC's asset coverage ratio of total assets to total senior securities equals at least 200% after such incurrence. These limitations on asset mix and leverage may affect the way that the BDC raises capital. BDCs compete with other entities for the types of investments they make, and such entities are not necessarily subject to the same investment constraints as BDCs.

To comply with provisions of the 1940 Act and the Exemptive Relief, the Adviser may be required to vote BDC shares in the same general proportion as shares held by other shareholders of the BDC.

To qualify and remain eligible for the special tax treatment accorded to regulated investment companies and their shareholders under the Internal Revenue Code of 1986, as amended (the "Internal Revenue Code"), the BDCs in which the Fund invests must meet certain source-of-income, asset diversification and annual distribution requirements. If a BDC in which the Fund invests fails to qualify as a regulated investment company, such BDC would be liable for federal, and possibly state, corporate taxes on its taxable income and gains. Such failure by a BDC could substantially reduce the BDC's net assets and the amount of income available for distribution to the Fund, which would in turn decrease the total return of the Fund in respect of such investment.

Risk of Investment Restrictions. The Fund is subject to the conditions set forth in the Exemptive Relief and certain additional provisions of the 1940 Act that limit the amount that the Fund and its affiliates, in the aggregate, can invest in the outstanding voting securities of any one BDC. The Fund and its affiliates may not acquire "control" of a BDC, which is presumed once ownership of a BDC's outstanding voting securities exceeds 25%. This limitation could inhibit the Fund's ability to purchase one or more BDCs in the BDC Index in the proportions represented in the BDC Index. In these circumstances, the Fund would be required to use sampling techniques, which could increase the risk of tracking error.

Risk of Investing in the Financial Services Sector. To the extent that the BDC Index continues to be concentrated in the financial services sector, the Fund will be sensitive to changes in, and its performance will depend to a greater extent on, the overall condition of the financial services sector. Companies in the financial services sector may be subject to extensive government regulation that affects the scope of their activities, the prices they can charge and the amount of capital they must maintain. The profitability of companies in the financial services sector may be adversely affected by increases in interest rates, by loan losses, which usually increase in economic downturns, and by credit rating downgrades. In addition, the financial services sector is undergoing numerous changes, including continuing consolidations, development of new products and structures and changes to its regulatory framework. Furthermore, some companies in the financial services sector perceived as benefitting from government intervention in the past may be subject to future government-imposed restrictions on their businesses or face increased government involvement in their operations. Increased government involvement in the financial services sector, including measures such as taking ownership positions in financial institutions, could result in a dilution of the Fund's investments in financial institutions. Recent developments in the credit markets may cause companies operating in the financial services sector to incur large losses, experience declines in the value of their assets and even cease operations.

Risk of Investing in Small- and Medium-Capitalization Companies. Small- and medium-capitalization companies may be more volatile and more likely than large-capitalization companies to have narrower product lines, fewer financial resources, less management depth and experience and less competitive strength. Returns on investments in securities of small-capitalization and medium-capitalization companies could trail the returns on investments in securities of large-capitalization companies.

Risk of Investing in Micro-Capitalization Companies. Micro-capitalization companies are subject to substantially greater risks of loss and price fluctuations because their earnings and revenues tend to be less predictable (and some companies may be experiencing significant losses), and their share prices tend to be more volatile and their markets less liquid than companies with larger market capitalizations. The shares of micro-capitalization companies tend to trade less frequently than those of larger, more established companies, which can adversely affect the pricing of these securities and the future ability to sell these securities.

Equity Securities Risk. The value of the equity securities held by the Fund may fall due to general market and economic conditions, perceptions regarding the markets in which the issuers of securities held by the Fund participate, or factors relating to specific issuers in which the Fund invests. Equity securities are subordinated to preferred securities and debt in a company's capital structure with respect to priority in right to a share of corporate income, and therefore will be subject to greater dividend risk than preferred securities or debt instruments. In addition, while broad market measures of equity securities have historically generated higher average returns than fixed income securities, equity securities have generally also experienced significantly more volatility in those returns, although under certain market conditions fixed income securities may have comparable or greater price volatility.

Market Risk. The prices of the securities in the Fund are subject to the risks associated with investing in the securities market, including general economic conditions and sudden and unpredictable drops in value. An investment in the Fund may lose money.

Index Tracking Risk. The Fund's return may not match the return of the BDC Index for a number of reasons. For example, the Fund incurs a number of operating expenses not applicable to the BDC Index and incurs costs associated with buying and selling securities, especially when rebalancing the Fund's securities holdings to reflect changes in the composition of the BDC Index. The

MARKET VECTORS BDC INCOME ETF (continued)

Fund also bears the costs and risks associated with buying and selling securities while such costs are not factored into the return of the BDC Index. The Fund is expected to value certain of its investments based on fair value prices. To the extent the Fund calculates its NAV based on fair value prices and the value of the BDC Index is based on securities' closing prices (*i.e.*, the value of the BDC Index is not based on fair value prices), the Fund's ability to track the BDC Index may be adversely affected.

Replication Management Risk. An investment in the Fund involves risks similar to those of investing in any fund of equity securities traded on an exchange, such as market fluctuations caused by such factors as economic and political developments, changes in interest rates and perceived trends in security prices. However, because the Fund is not "actively" managed, unless a specific security is removed from the BDC Index, the Fund generally would not sell a security because the security's issuer was in financial trouble. Therefore, the Fund's performance could be lower than funds that may actively shift their portfolio assets to take advantage of market opportunities or to lessen the impact of a market decline or a decline in the value of one or more issuers.

Premium/Discount Risk. Disruptions to creations and redemptions, the existence of extreme market volatility or potential lack of an active trading market for Shares may result in Shares trading at a significant premium or discount to NAV. If a shareholder purchases Shares at a time when the market price is at a premium to the NAV or sells Shares at a time when the market price is at a discount to the NAV, the shareholder may sustain losses.

Concentration Risk. The Fund's assets will be concentrated in a particular sector or sectors or industry or group of industries to the extent the BDC Index concentrates in a particular sector or sectors or industry or group of industries. Based on the composition of the BDC Index as of June 30, 2014, the Fund's assets were concentrated in the financial services sector; therefore, the Fund will be subject to the risk that economic, political or other conditions that have a negative effect on that sector will negatively impact the Fund to a greater extent than if the Fund's assets were invested in a wider variety of sectors or industries.

PERFORMANCE

The Fund commenced operations on February 11, 2013 and therefore does not have a performance history for a full calendar year. The Fund's financial performance for the Fund's first fiscal period is included in the "Financial Highlights" section of the Prospectus. Visit www.marketvectorsetfs.com for current performance figures.

PORTFOLIO MANAGEMENT

Investment Adviser. Van Eck Associates Corporation.

Portfolio Managers. The following individuals are primarily and jointly responsible for the day-to-day management of the Fund's portfolio:

Name	Title with Adviser	Date Began Managing the Fund
Hao-Hung (Peter) Liao	Portfolio Manager	February 2013
George Cao	Portfolio Manager	February 2013

PURCHASE AND SALE OF FUND SHARES

For important information about the purchase and sale of Fund Shares and tax information, please turn to "Summary Information about Purchases and Sales of Fund Shares and Taxes" on page 55 of this Prospectus.

SUMMARY INFORMATION

INVESTMENT OBJECTIVE

Market Vectors Emerging Markets Aggregate Bond ETF* (the “Fund”) seeks to replicate as closely as possible, before fees and expenses, the price and yield performance of Market Vectors® EM Aggregate Bond Index (the “EM Aggregate Bond Index”).

FUND FEES AND EXPENSES

The following tables describe the fees and expenses that you may pay if you buy and hold shares of the Fund (“Shares”).

Shareholder Fees <i>(fees paid directly from your investment)</i>	None
---	------

Annual Fund Operating Expenses

(expenses that you pay each year as a percentage of the value of your investment)

Management Fee	0.35%
Other Expenses	0.99%
Total Annual Fund Operating Expenses ^(a)	1.34%
Fee Waivers and Expense Reimbursement ^(a)	(0.84)%
Total Annual Fund Operating Expenses After Fee Waiver and Expense Reimbursement ^(a)	0.50%

^(a) Van Eck Associates Corporation (the “Adviser”) has agreed to waive fees and/or pay Fund expenses to the extent necessary to prevent the operating expenses of the Fund (excluding acquired fund fees and expenses, interest expense, offering costs, trading expenses, taxes and extraordinary expenses) from exceeding 0.49% of the Fund’s average daily net assets per year until at least September 1, 2015. During such time, the expense limitation is expected to continue until the Fund’s Board of Trustees acts to discontinue all or a portion of such expense limitation.

EXPENSE EXAMPLE

This example is intended to help you compare the cost of investing in the Fund with the cost of investing in other funds. This example does not take into account brokerage commissions that you pay when purchasing or selling Shares of the Fund.

The example assumes that you invest \$10,000 in the Fund for the time periods indicated and then redeem all of your Shares at the end of those periods. The example also assumes that your investment has a 5% annual return and that the Fund’s operating expenses remain the same. Although your actual costs may be higher or lower, based on these assumptions, your costs would be:

YEAR	EXPENSES
1	\$ 51
3	\$ 342
5	\$ 654
10	\$1,539

PORTFOLIO TURNOVER

The Fund will pay transaction costs, such as commissions, when it purchases and sells securities (or “turns over” its portfolio). A higher portfolio turnover will cause the Fund to incur additional transaction costs and may result in higher taxes when Fund Shares are held in a taxable account. These costs, which are not reflected in annual fund operating expenses or in the example, may affect the Fund’s performance. During the most recent fiscal year, the Fund’s portfolio turnover rate was 58% of the average value of its portfolio.

PRINCIPAL INVESTMENT STRATEGIES

The Fund normally invests at least 80% of its total assets in securities that comprise the Fund’s benchmark index. The EM Aggregate Bond Index is comprised of sovereign bonds and corporate bonds denominated in U.S. dollars, Euros or local currencies of an emerging market country. As of June 30, 2014, emerging market countries represented in the EM Aggregate

* Prior to December 10, 2013, the Fund’s name was Market Vectors LatAm Aggregate Bond ETF and its investment objective was to seek to replicate as closely as possible, before fees and expenses, the price and yield performance of The BofA Merrill Lynch Broad Latin America Bond Index.

MARKET VECTORS EMERGING MARKETS AGGREGATE BOND ETF (continued)

Bond Index include Angola, Argentina, Azerbaijan, Bahrain, Bangladesh, Barbados, Belarus, Belize, Bolivia, Bosnia and Herzegovina, Brazil, Bulgaria, Chile, China, Colombia, Costa Rica, Côte d'Ivoire, Croatia, Czech Republic, Dominican Republic, Ecuador, Egypt, El Salvador, Gabon, Georgia, Ghana, Guatemala, Honduras, Hong Kong, Hungary, India, Indonesia, Iraq, Israel, Jamaica, Jordan, Kazakhstan, Kenya, Kuwait, Latvia, Lebanon, Lithuania, Malawi, Malaysia, Mexico, Mongolia, Morocco, Namibia, Nigeria, Oman, Pakistan, Panama, Paraguay, Peru, Philippines, Poland, Qatar, Romania, Russia, Saudi Arabia, Senegal, Serbia, South Africa, Sri Lanka, Tanzania, Thailand, Tunisia, Turkey, Ukraine, United Arab Emirates, Uruguay, Venezuela, Vietnam and Zambia. The EM Aggregate Bond Index includes both investment grade and below investment grade rated securities. As of June 30, 2014, the EM Aggregate Bond Index included approximately 2,045 bonds of 705 issuers. The Fund's 80% investment policy is non-fundamental and may be changed without shareholder approval upon 60 days' prior written notice to shareholders.

The Fund, using a "passive" or indexing investment approach, attempts to approximate the investment performance of the EM Aggregate Bond Index. The Adviser expects that, over time, the correlation between the Fund's performance before fees and expenses and that of the EM Aggregate Bond Index will be 95% or better. A figure of 100% would indicate perfect correlation. Because of the practical difficulties and expense of purchasing all of the securities in the EM Aggregate Bond Index, the Fund does not purchase all of the securities in the EM Aggregate Bond Index. Instead, the Adviser utilizes a "sampling" methodology in seeking to achieve the Fund's objective. As such, the Fund may purchase a subset of the bonds in the EM Aggregate Bond Index in an effort to hold a portfolio of bonds with generally the same risk and return characteristics of the EM Aggregate Bond Index.

The Fund may concentrate its investments in a particular industry or group of industries to the extent that the EM Aggregate Bond Index concentrates in an industry or group of industries. As of June 30, 2014 the financial services and industrials sectors represented a significant portion of the EM Aggregate Bond Index.

PRINCIPAL RISKS OF INVESTING IN THE FUND

Investors in the Fund should be willing to accept a high degree of volatility in the price of the Fund's Shares and the possibility of significant losses. An investment in the Fund involves a substantial degree of risk. An investment in the Fund is not a deposit with a bank and is not insured or guaranteed by the Federal Deposit Insurance Corporation or any other government agency. Therefore, you should consider carefully the following risks before investing in the Fund, each of which could significantly and adversely affect the value of an investment in the Fund.

Risk of Investing in Emerging Market Issuers. The countries in which the Fund will generally invest are considered to be emerging markets. Investments in securities of emerging market issuers are exposed to a number of risks that may make these investments volatile in price or difficult to trade. Political risks may include unstable governments, nationalization, restrictions on foreign ownership, laws that prevent investors from getting their money out of a country and legal systems that do not protect property rights as well as the laws of the United States. Market risks may include economies that concentrate in only a few industries, securities issues that are held by only a few investors, liquidity issues and limited trading capacity in local exchanges and the possibility that markets or issues may be manipulated by foreign nationals who have inside information.

Credit Risk. Bonds are subject to credit risk. Credit risk refers to the possibility that the issuer of a security will be unable and/or unwilling to make timely interest payments and/or repay the principal on its debt or to otherwise honor its obligations. Bonds are subject to varying degrees of credit risk which may be reflected in credit ratings. There is a possibility that the credit rating of a bond may be downgraded after purchase or the perception of an issuer's credit worthiness may decline, which may adversely affect the value of the security.

Interest Rate Risk. Bonds are also subject to interest rate risk. Interest rate risk refers to fluctuations in the value of a bond resulting from changes in the general level of interest rates. When the general level of interest rates goes up, the prices of most bonds go down. When the general level of interest rates goes down, the prices of most bonds go up. The historically low interest rate environment increases the risk associated with rising interest rates, including the potential for periods of volatility and increased redemptions. The Fund may face a heightened level of interest rate risk, since the U.S. Federal Reserve Board has begun tapering its quantitative easing program and may begin to raise rates. In addition, bonds with longer durations tend to be more sensitive to interest rate changes, usually making them more volatile than bonds with shorter durations.

Sovereign Bond Risk. Investments in sovereign bonds involve special risks not present in corporate bonds. The governmental authority that controls the repayment of the bonds may be unable or unwilling to make interest payments and/or repay the principal on its bonds or to otherwise honor its obligations. If an issuer of sovereign bonds defaults on payments of principal and/or interest, the Fund may have limited recourse against the issuer. During periods of economic uncertainty, the market prices of sovereign bonds, and the Fund's net asset value ("NAV"), may be more volatile than prices of corporate bonds, which may result in losses. In the past, certain governments of emerging market countries have declared themselves unable to meet their financial obligations on a timely basis, which has resulted in losses for holders of sovereign bonds.

Foreign Currency Risk. Because some or all the Fund's assets will be invested in debt denominated in foreign currencies, the income received by the Fund from these investments may be in foreign currencies. The Fund's exposure to foreign currencies

and changes in the value of foreign currencies versus the U.S. dollar may result in reduced returns for the Fund. Moreover, the Fund may incur costs in connection with conversions between U.S. dollars and foreign currencies. The value of an emerging market country's currency may be subject to a high degree of fluctuation. This fluctuation may be due to changes in interest rates, investors' expectations concerning inflation and interest rates, the emerging market country's debt levels and trade deficit, the effects of monetary policies issued by the United States, foreign governments, central banks or supranational entities, the imposition of currency controls or other national or global political or economic developments. The economies of certain emerging market countries can be significantly affected by currency devaluations. Certain emerging market countries may also have managed currencies which are maintained at artificial levels relative to the U.S. dollar rather than at levels determined by the market. This type of system could lead to sudden and large adjustments in the currency, which in turn, can have a negative effect on the Fund and its investments.

High Yield Securities Risk. Securities rated below investment grade are commonly referred to as high yield securities or "junk bonds." Junk bonds are often issued by issuers that are restructuring, are smaller or less creditworthy, or are more highly indebted than other issuers. Junk bonds are subject to greater risk of loss of income and principal than higher rated securities and are considered speculative. The prices of junk bonds are likely to be more sensitive to adverse economic changes or individual issuer developments than higher rated securities. During an economic downturn or substantial period of rising interest rates, junk bond issuers may experience financial stress that would adversely affect their ability to service their principal and interest payment obligations, to meet their projected business goals or to obtain additional financing. In the event of a default, the Fund may incur additional expenses to seek recovery. The secondary market for securities that are junk bonds may be less liquid than the markets for higher quality securities and, as such, may have an adverse effect on the market prices of and the Fund's ability to arrive at a fair value for certain securities. The illiquidity of the market also could make it difficult for the Fund to sell certain securities in connection with a rebalancing of the EM Aggregate Bond Index. In addition, periods of economic uncertainty and change may result in an increased volatility of market prices of high yield securities and a corresponding volatility in the Fund's NAV.

Risk of Investing in the Financial Services Sector. To the extent that the financial services sector continues to represent a significant portion of the EM Aggregate Bond Index, the Fund will be sensitive to changes in, and its performance may depend to a greater extent on, the overall condition of the financial services sector. Companies in the financial services sector may be subject to extensive government regulation that affects the scope of their activities, the prices they can charge and the amount of capital they must maintain. The profitability of companies in the financial services sector may be adversely affected by increases in interest rates, by loan losses, which usually increase in economic downturns, and by credit rating downgrades. In addition, the financial services sector is undergoing numerous changes, including continuing consolidations, development of new products and structures and changes to its regulatory framework. Furthermore, some companies in the financial services sector perceived as benefitting from government intervention in the past may be subject to future government-imposed restrictions on their businesses or face increased government involvement in their operations. Increased government involvement in the financial services sector, including measures such as taking ownership positions in financial institutions, could result in a dilution of the Fund's investments in financial institutions. Recent developments in the credit markets may cause companies operating in the financial services sector to incur large losses, experience declines in the value of their assets and even cease operations.

Risk of Investing in the Industrials Sector. To the extent that the industrials sector continues to represent a significant portion of the EM Aggregate Bond Index, the Fund will be sensitive to changes in, and its performance may depend to a greater extent on, the overall condition of the industrials sector. Companies in the industrials sector may be adversely affected by changes in government regulation, world events and economic conditions. In addition, companies in the industrials sector may be adversely affected by environmental damages, product liability claims and exchange rates.

Market Risk. The prices of the securities in the Fund are subject to the risks associated with investing in bonds, including general economic conditions and sudden and unpredictable drops in value. An investment in the Fund may lose money.

Call Risk. The Fund may invest in callable bonds. If interest rates fall, it is possible that issuers of callable securities will "call" (or prepay) their bonds before their maturity date. If a call were exercised by the issuer during or following a period of declining interest rates, the Fund is likely to have to replace such called security with a lower yielding security. If that were to happen, it would decrease the Fund's net investment income.

Risk of Investing in Foreign Securities. Investments in the securities of foreign issuers involve risks beyond those associated with investments in U.S. securities. These additional risks include greater market volatility, the availability of less reliable financial information, higher transactional and custody costs, taxation by foreign governments, decreased market liquidity and political instability. Because certain foreign securities markets may be limited in size, the activity of large traders may have an undue influence on the prices of securities that trade in such markets. The risks of investing in emerging market countries are greater than risks associated with investments in foreign developed countries.

Sampling Risk. The Fund's use of a representative sampling approach will result in its holding a smaller number of securities than are in the EM Aggregate Bond Index. As a result, an adverse development respecting an issuer of securities held by the Fund could result in a greater decline in NAV than would be the case if the Fund held all of the securities in the EM Aggregate Bond Index. Conversely, a positive development relating to an issuer of securities in the EM Aggregate Bond Index that is not held by the Fund could cause the Fund to underperform the EM Aggregate Bond Index. To the extent the assets in the Fund are smaller, these risks will be greater.

Index Tracking Risk. The Fund's return may not match the return of the EM Aggregate Bond Index for a number of reasons. For example, the Fund incurs a number of operating expenses not applicable to the EM Aggregate Bond Index and incurs costs associated with buying and selling securities, especially when rebalancing the Fund's securities holdings to reflect changes in the composition of the EM Aggregate Bond Index and raising cash to meet redemptions or deploying cash in connection with newly created Creation Units (defined herein). The Fund also bears the costs and risks associated with buying and selling securities while such costs are not factored into the return of the EM Aggregate Bond Index. The Fund may not be fully invested at times either as a result of cash flows into the Fund or reserves of cash held by the Fund to meet redemptions or pay expenses. In addition, the Fund's use of a representative sampling approach may cause the Fund to not be as well correlated with the return of the EM Aggregate Bond Index as would be the case if the Fund purchased all of the securities in the EM Aggregate Bond Index in the proportions in which they are represented in the EM Aggregate Bond Index. The Fund is expected to value certain of its investments based on fair value prices. To the extent the Fund calculates its NAV based on fair value prices and the value of the EM Aggregate Bond Index is based on securities' closing prices on local foreign markets (*i.e.*, the value of the EM Aggregate Bond Index is not based on fair value prices), the Fund's ability to track the EM Aggregate Bond Index may be adversely affected.

Risk of Cash Transactions. Unlike other exchange-traded funds ("ETFs"), the Fund expects to effect its creations and redemptions partially for cash, rather than in-kind securities. As such, investments in Shares may be less tax-efficient than an investment in a conventional ETF.

Replication Management Risk. An investment in the Fund involves risks similar to those of investing in any bond fund, such as market fluctuations caused by such factors as economic and political developments, changes in interest rates and perceived trends in security prices. However, because the Fund is not "actively" managed, unless a specific security is removed from the EM Aggregate Bond Index, the Fund generally would not sell a security because the security's issuer was in financial trouble. Therefore, the Fund's performance could be lower than funds that may actively shift their portfolio assets to take advantage of market opportunities or to lessen the impact of a market decline or a decline in the value of one or more issuers.

Premium/Discount Risk. Disruptions to creations and redemptions, the existence of extreme market volatility or potential lack of an active trading market for Shares may result in Shares trading at a significant premium or discount to NAV. If a shareholder purchases Shares at a time when the market price is at a premium to the NAV or sells Shares at a time when the market price is at a discount to the NAV, the shareholder may sustain losses.


Non-Diversified Risk. The Fund is classified as a "non-diversified" investment company under the Investment Company Act of 1940, as amended (the "1940 Act"). Therefore, the Fund may invest a relatively high percentage of its assets in a smaller number of issuers or may invest a larger proportion of its assets in obligations of a single issuer. As a result, the gains and losses on a single investment may have a greater impact on the Fund's NAV and may make the Fund more volatile than more diversified funds.

Concentration Risk. The Fund's assets may be concentrated in a particular sector or sectors or industry or group of industries to the extent the EM Aggregate Bond Index concentrates in a particular sector or sectors or industry or group of industries. To the extent that the Fund's investments are concentrated in a particular sector or industry, the Fund will be subject to the risk that economic, political or other conditions that have a negative effect on that sector or industry will negatively impact the Fund to a greater extent than if the Fund's assets were invested in a wider variety of sectors or industries.

PERFORMANCE

The bar chart that follows shows how the Fund performed for the calendar years shown. The table below the bar chart shows the Fund's average annual returns (before and after taxes). The bar chart and table provide an indication of the risks of investing in the Fund by showing the Fund's performance from year to year and by showing how the Fund's average annual returns for the one year and since inception periods compared with the Fund's benchmark index. All returns assume reinvestment of dividends and distributions. Prior to December 10, 2013, the Fund sought to replicate as closely as possible, before fees and expenses, the price and yield performance of an index called The BofA Merrill Lynch Broad Latin America Bond Index (the "Prior Index"). Therefore index data prior to December 10, 2013, reflects that of the Prior Index. From December 10, 2013, the index data reflects that of the EM Aggregate Bond Index. The Fund's past performance (before and after taxes) is not necessarily indicative of how the Fund will perform in the future. Updated performance information is available online at www.marketvectorsetfs.com.

Annual Total Returns (%)—Calendar Years



The year-to-date total return as of June 30, 2014 was 6.64%.

Best Quarter: 7.04% 1Q '12

Worst Quarter: -6.98% 2Q '13

Average Annual Total Returns for the Periods Ended December 31, 2013

The after-tax returns presented in the table below are calculated using the highest historical individual federal marginal income tax rates and do not reflect the impact of state and local taxes. Your actual after-tax returns will depend on your specific tax situation and may differ from those shown below. After-tax returns are not relevant to investors who hold Shares of the Fund through tax-deferred arrangements, such as 401(k) plans or individual retirement accounts.

	Past One Year	Since Inception (5/11/2011)
Market Vectors Emerging Markets Aggregate Bond ETF (return before taxes)	-4.49%	2.39%
Market Vectors Emerging Markets Aggregate Bond ETF (return after taxes on distributions)	-5.54%	0.88%
Market Vectors Emerging Markets Aggregate Bond ETF (return after taxes on distributions and sale of Fund Shares)	-2.51%	1.30%
Market Vectors EM Aggregate Bond Index* (reflects no deduction for fees, expenses or taxes)	-5.07%	4.81%

* Prior to December 10, 2013, the Fund sought to replicate as closely as possible, before fees and expenses, the price and yield performance of an index called The BofA Merrill Lynch Broad Latin America Bond Index (the "Prior Index"). Therefore index data prior to December 10, 2013, reflects that of the Prior Index. From December 10, 2013, the index data reflects that of the EM Aggregate Bond Index.

PORTFOLIO MANAGEMENT

Investment Adviser. Van Eck Associates Corporation.

Portfolio Managers. The following individuals are jointly and primarily responsible for the day-to-day management of the Fund's portfolio:

Name	Title with Adviser	Date Began Managing the Fund
Michael F. Mazier	Portfolio Manager	May 2011
Francis G. Rodillo	Portfolio Manager	September 2012

PURCHASE AND SALE OF FUND SHARES

For important information about the purchase and sale of Fund Shares and tax information, please turn to "Summary Information about Purchases and Sales of Fund Shares and Taxes" on page 55 of this Prospectus.

MARKET VECTORS EMERGING MARKETS HIGH YIELD BOND ETF

SUMMARY INFORMATION

INVESTMENT OBJECTIVE

Market Vectors Emerging Markets High Yield Bond ETF (the “Fund”) seeks to replicate as closely as possible, before fees and expenses, the price and yield performance of The BofA Merrill Lynch High Yield US Emerging Markets Liquid Corporate Plus Index (the “Emerging Markets High Yield Index”).

FUND FEES AND EXPENSES

The following tables describe the fees and expenses that you may pay if you buy and hold shares of the Fund (“Shares”).

Shareholder Fees <i>(fees paid directly from your investment)</i>	None
---	------

Annual Fund Operating Expenses

(expenses that you pay each year as a percentage of the value of your investment)

Management Fee	0.40%
Other Expenses	<u>0.13%</u>
Total Annual Fund Operating Expenses ^(a)	0.53%
Fee Waivers and Expense Reimbursement ^(a)	<u>(0.13)%</u>
Total Annual Fund Operating Expenses After Fee Waiver and Expense Reimbursement ^(a)	0.40%

^(a) Van Eck Associates Corporation (the “Adviser”) has contractually agreed to waive fees and/or pay Fund expenses to the extent necessary to prevent the operating expenses of the Fund (excluding acquired fund fees and expenses, interest expense, offering costs, trading expenses, taxes and extraordinary expenses) from exceeding 0.40% of the Fund’s average daily net assets per year until at least September 1, 2015. During such time, the expense limitation is expected to continue until the Fund’s Board of Trustees acts to discontinue all or a portion of such expense limitation.

EXPENSE EXAMPLE

This example is intended to help you compare the cost of investing in the Fund with the cost of investing in other funds. This example does not take into account brokerage commissions that you pay when purchasing or selling Shares of the Fund.

The example assumes that you invest \$10,000 in the Fund for the time periods indicated and then redeem all of your Shares at the end of those periods. The example also assumes that your investment has a 5% annual return and that the Fund’s operating expenses remain the same. Although your actual costs may be higher or lower, based on these assumptions, your costs would be:

YEAR	EXPENSES
1	\$ 41
3	\$157
5	\$283
10	\$652

PORTFOLIO TURNOVER

The Fund will pay transaction costs, such as commissions, when it purchases and sells securities (or “turns over” its portfolio). A higher portfolio turnover will cause the Fund to incur additional transaction costs and may result in higher taxes when Fund Shares are held in a taxable account. These costs, which are not reflected in annual fund operating expenses or in the example, may affect the Fund’s performance. During the most recent fiscal year, the Fund’s portfolio turnover rate was 16% of the average value of its portfolio.

PRINCIPAL INVESTMENT STRATEGIES

The Fund normally invests at least 80% of its total assets in securities that comprise the Fund’s benchmark index. The Emerging Markets High Yield Index is comprised of U.S. dollar denominated bonds issued by non-sovereign emerging market issuers that are rated BB1 or lower (based on an average of ratings from Moody’s Investors Service, Inc. (“Moody’s”), Standard & Poor’s Rating Services (“S&P”) and Fitch International Rating Agency (“Fitch”)) and that are issued in the major domestic and Eurobond markets. In order to qualify for inclusion in the Emerging Markets High Yield Index, an issuer must have risk exposure to countries other than members of the FX Group of Ten, all Western European countries and territories of the United States and

Western European countries. The FX Group of Ten includes all Euro members, Australia, Canada, Japan, New Zealand, Norway, Sweden, Switzerland, the United Kingdom and the United States. As of June 30, 2014, the Emerging Markets High Yield Index included 436 below investment grade bonds of 266 issuers and approximately 79% of the Emerging Markets High Yield Index was comprised of Rule 144A securities. The Fund's 80% investment policy is non-fundamental and may be changed without shareholder approval upon 60 days' prior written notice to shareholders.

The Fund, using a "passive" or indexing investment approach, attempts to approximate the investment performance of the Emerging Markets High Yield Index. The Adviser expects that, over time, the correlation between the Fund's performance before fees and expenses and that of the Emerging Markets High Yield Index will be 95% or better. A figure of 100% would indicate perfect correlation. Because of the practical difficulties and expense of purchasing all of the securities in the Emerging Markets High Yield Index, the Fund does not purchase all of the securities in the Emerging Markets High Yield Index. Instead, the Adviser utilizes a "sampling" methodology in seeking to achieve the Fund's objective. As such, the Fund may purchase a subset of the bonds in the Emerging Markets High Yield Index in an effort to hold a portfolio of bonds with generally the same risk and return characteristics of the Emerging Markets High Yield Index.

The Fund may concentrate its investments in a particular industry or group of industries to the extent that the Emerging Markets High Yield Index concentrates in an industry or group of industries. As of June 30, 2014, the Emerging Markets High Yield Index was concentrated in the industrials and financial services sectors.

PRINCIPAL RISKS OF INVESTING IN THE FUND

Investors in the Fund should be willing to accept a high degree of volatility in the price of the Fund's Shares and the possibility of significant losses. An investment in the Fund involves a substantial degree of risk. An investment in the Fund is not a deposit with a bank and is not insured or guaranteed by the Federal Deposit Insurance Corporation or any other government agency. Therefore, you should consider carefully the following risks before investing in the Fund, each of which could significantly and adversely affect the value of an investment in the Fund.

High Yield Securities Risk. Securities rated below investment grade are commonly referred to as high yield securities or "junk bonds." Junk bonds are often issued by issuers that are restructuring, are smaller or less creditworthy, or are more highly indebted than other issuers. Junk bonds are subject to greater risk of loss of income and principal than higher rated securities and are considered speculative. The prices of junk bonds are likely to be more sensitive to adverse economic changes or individual issuer developments than higher rated securities. During an economic downturn or substantial period of rising interest rates, junk bond issuers may experience financial stress that would adversely affect their ability to service their principal and interest payment obligations, to meet their projected business goals or to obtain additional financing. In the event of a default, the Fund may incur additional expenses to seek recovery. The secondary market for securities that are junk bonds may be less liquid than the markets for higher quality securities and, as such, may have an adverse effect on the market prices of and the Fund's ability to arrive at a fair value for certain securities. The illiquidity of the market also could make it difficult for the Fund to sell certain securities in connection with a rebalancing of the Emerging Markets High Yield Index. In addition, periods of economic uncertainty and change may result in an increased volatility of market prices of high yield securities and a corresponding volatility in the Fund's net asset value ("NAV").

Risk of Investing in Emerging Market Issuers. The countries in which the Fund will generally invest are considered to be emerging markets. Investments in securities of emerging market issuers are exposed to a number of risks that may make these investments volatile in price or difficult to trade. Political risks may include unstable governments, nationalization, restrictions on foreign ownership, laws that prevent investors from getting their money out of a country and legal systems that do not protect property rights as well as the laws of the United States. Market risks may include economies that concentrate in only a few industries, securities issues that are held by only a few investors, liquidity issues and limited trading capacity in local exchanges and the possibility that markets or issues may be manipulated by foreign nationals who have inside information.

Credit Risk. Bonds are subject to credit risk. Credit risk refers to the possibility that the issuer of a security will be unable and/or unwilling to make timely interest payments and/or repay the principal on its debt or to otherwise honor its obligations. Bonds are subject to varying degrees of credit risk which may be reflected in credit ratings. There is a possibility that the credit rating of a bond may be downgraded after purchase or the perception of an issuer's credit worthiness may decline, which may adversely affect the value of the security.

Interest Rate Risk. Bonds are also subject to interest rate risk. Interest rate risk refers to fluctuations in the value of a bond resulting from changes in the general level of interest rates. When the general level of interest rates goes up, the prices of most bonds go down. When the general level of interest rates goes down, the prices of most bonds go up. The historically low interest rate environment increases the risk associated with rising interest rates, including the potential for periods of volatility and increased redemptions. The Fund may face a heightened level of interest rate risk, since the U.S. Federal Reserve Board has

begun tapering its quantitative easing program and may begin to raise rates. In addition, bonds with longer durations tend to be more sensitive to interest rate changes, usually making them more volatile than bonds with shorter durations.

Restricted Securities Risk. Rule 144A securities are restricted securities. Restricted securities are securities that are not registered under the Securities Act of 1933, as amended (the “Securities Act”). They may be less liquid and more difficult to value than other investments because such securities may not be readily marketable. The Fund may not be able to sell a restricted security promptly or at a reasonable time or price. Although there may be a substantial institutional market for these securities, it is not possible to predict exactly how the market for such securities will develop or whether it will continue to exist. A restricted security that was liquid at the time of purchase may subsequently become illiquid and its value may decline as a result. In addition, transaction costs may be higher for restricted securities than for more liquid securities. The Fund may have to bear the expense of registering restricted securities for resale and the risk of substantial delays in effecting the registration.

Quasi-Sovereign Bond Risk. Investments in quasi-sovereign bonds involve special risks not present in corporate bonds. The governmental authority that controls the repayment of the bonds may be unable or unwilling to make interest payments and/or repay the principal on its bonds or to otherwise honor its obligations. If an issuer of quasi-sovereign bonds defaults on payments of principal and/or interest, the Fund may have limited recourse against the issuer. During periods of economic uncertainty, the market prices of quasi-sovereign bonds, and the Fund’s NAV, may be more volatile than prices of corporate bonds, which may result in losses. In the past, certain governments of emerging market countries have declared themselves unable to meet their financial obligations on a timely basis, which has resulted in losses to the holders of quasi-sovereign bonds.

Risk of Investing in the Industrials Sector. To the extent that the Emerging Markets High Yield Index continues to be concentrated in the industrials sector, the Fund will be sensitive to changes in, and its performance will depend to a greater extent on, the overall condition of the industrials sector. Companies in the industrials sector may be adversely affected by changes in government regulation, world events and economic conditions. In addition, companies in the industrials sector may be adversely affected by environmental damages, product liability claims and exchange rates.

Risk of Investing in the Financial Services Sector. To the extent that the Emerging Markets High Yield Index continues to be concentrated in the financial services sector, the Fund will be sensitive to changes in, and its performance will depend to a greater extent on, the overall condition of the financial services sector. Companies in the financial services sector may be subject to extensive government regulation that affects the scope of their activities, the prices they can charge and the amount of capital they must maintain. The profitability of companies in the financial services sector may be adversely affected by increases in interest rates, by loan losses, which usually increase in economic downturns, and by credit rating downgrades. In addition, the financial services sector is undergoing numerous changes, including continuing consolidations, development of new products and structures and changes to its regulatory framework. Furthermore, some companies in the financial services sector perceived as benefitting from government intervention in the past may be subject to future government-imposed restrictions on their businesses or face increased government involvement in their operations. Increased government involvement in the financial services sector, including measures such as taking ownership positions in financial institutions, could result in a dilution of the Fund’s investments in financial institutions. Recent developments in the credit markets may cause companies operating in the financial services sector to incur large losses, experience declines in the value of their assets and even cease operations.

Market Risk. The prices of the securities in the Fund are subject to the risks associated with investing in bonds, including general economic conditions and sudden and unpredictable drops in value. An investment in the Fund may lose money.

Call Risk. The Fund may invest in callable bonds. If interest rates fall, it is possible that issuers of callable securities will “call” (or prepay) their bonds before their maturity date. If a call were exercised by the issuer during or following a period of declining interest rates, the Fund is likely to have to replace such called security with a lower yielding security. If that were to happen, it would decrease the Fund’s net investment income.

Risk of Investing in Foreign Securities. Investments in the securities of foreign issuers involve risks beyond those associated with investments in U.S. securities. These additional risks include greater market volatility, the availability of less reliable financial information, higher transactional and custody costs, taxation by foreign governments, decreased market liquidity and political instability. Because many foreign securities markets may be limited in size, the activity of large traders may have an undue influence on the prices of securities that trade in such markets. The risks of investing in emerging market countries are greater than risks associated with investments in foreign developed countries.

Sampling Risk. The Fund’s use of a representative sampling approach will result in its holding a smaller number of securities than are in the Emerging Markets High Yield Index. As a result, an adverse development respecting an issuer of securities held by the Fund could result in a greater decline in NAV than would be the case if the Fund held all of the securities in the Emerging Markets High Yield Index. Conversely, a positive development relating to an issuer of securities in the Emerging Markets High Yield Index that is not held by the Fund could cause the Fund to underperform the Emerging Markets High Yield Index. To the extent the assets in the Fund are smaller, these risks will be greater.

Risk of Cash Transactions. Unlike other exchange-traded funds (“ETFs”), the Fund expects to effect its creations and redemptions partially for cash, rather than in-kind securities. As such, investments in Shares may be less tax-efficient than an investment in a conventional ETF.

Index Tracking Risk. The Fund’s return may not match the return of the Emerging Markets High Yield Index for a number of reasons. For example, the Fund incurs a number of operating expenses not applicable to the Emerging Markets High Yield Index and incurs costs associated with buying and selling securities, especially when rebalancing the Fund’s securities holdings to reflect changes in the composition of the Emerging Markets High Yield Index and raising cash to meet redemptions or deploying cash in connection with newly created Creation Units (defined herein). The Fund also bears the costs and risks associated with buying and selling securities while such costs and risks are not factored into the return of the Emerging Markets High Yield Index. The Fund may not be fully invested at times either as a result of cash flows into the Fund or reserves of cash held by the Fund to meet redemptions or pay expenses. In addition, the Fund’s use of a representative sampling approach may cause the Fund to not be as well correlated with the return of the Emerging Markets High Yield Index as would be the case if the Fund purchased all of the securities in the Emerging Markets High Yield Index in the proportions in which they are represented in the Emerging Markets High Yield Index. The Fund is expected to value certain of its investments based on fair value prices. To the extent the Fund calculates its NAV based on fair value prices and the value of the Emerging Markets High Yield Index is based on securities’ closing prices on local foreign markets (*i.e.*, the value of the Emerging Markets High Yield Index is not based on fair value prices), the Fund’s ability to track the Emerging Markets High Yield Index may be adversely affected.

Replication Management Risk. An investment in the Fund involves risks similar to those of investing in any bond fund, such as market fluctuations caused by such factors as economic and political developments, changes in interest rates and perceived trends in security prices. However, because the Fund is not “actively” managed, unless a specific security is removed from the Emerging Markets High Yield Index, the Fund generally would not sell a security because the security’s issuer was in financial trouble. Therefore, the Fund’s performance could be lower than funds that may actively shift their portfolio assets to take advantage of market opportunities or to lessen the impact of a market decline or a decline in the value of one or more issuers.

Premium/Discount Risk. Disruptions to creations and redemptions, the existence of extreme market volatility or potential lack of an active trading market for Shares may result in Shares trading at a significant premium or discount to NAV. If a shareholder purchases Shares at a time when the market price is at a premium to the NAV or sells Shares at a time when the market price is at a discount to the NAV, the shareholder may sustain losses.

Non-Diversified Risk. The Fund is classified as a “non-diversified” investment company under the Investment Company Act of 1940, as amended (the “1940 Act”). Therefore, the Fund may invest a relatively high percentage of its assets in a smaller number of issuers or may invest a larger proportion of its assets in the obligations of a single issuer. As a result, the gains and losses on a single investment may have a greater impact on the Fund’s NAV and may make the Fund more volatile than more diversified funds.

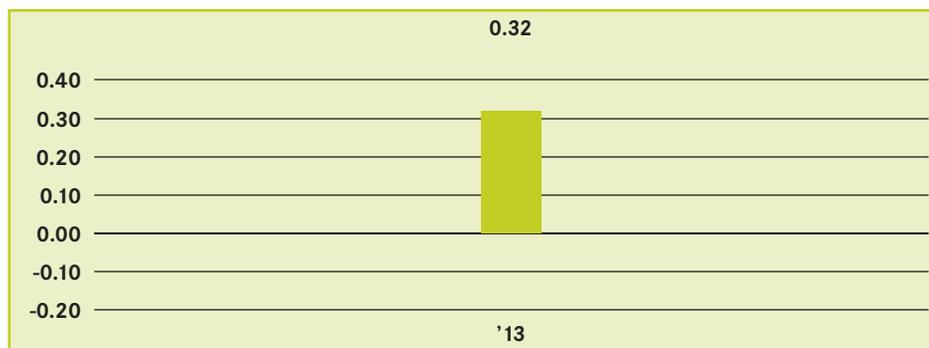
Concentration Risk. The Fund’s assets may be concentrated in a particular sector or sectors or industry or group of industries to the extent the Emerging Markets High Yield Index concentrates in a particular sector or sectors or industry or group of industries. Based on the composition of the Emerging Markets High Yield Index as of June 30, 2014, the Fund’s assets were concentrated in the industrials and financial services sectors; therefore, the Fund will be subject to the risk that economic, political or other conditions that have a negative effect on those sectors will negatively impact the Fund to a greater extent than if the Fund’s assets were invested in a wider variety of sectors or industries.

PERFORMANCE

The bar chart that follows shows how the Fund performed for the last calendar year. The table below the bar chart shows the Fund’s average annual returns (before and after taxes). The bar chart and table provide an indication of the risks of investing in the Fund by showing the Fund’s performance from year to year and by showing how the Fund’s average annual returns for the one year and since inception periods compared with the Fund’s benchmark index. All returns assume reinvestment of dividends and distributions. The Fund’s past performance (before and after taxes) is not necessarily indicative of how the Fund will perform in the future. Updated performance information is available online at www.marketvectorsetfs.com.

MARKET VECTORS EMERGING MARKETS HIGH YIELD BOND ETF (continued)

Annual Total Returns (%)—Calendar Years



The year-to-date total return as of June 30, 2014 was 7.64%.

Best Quarter: 1.89% 1Q '13

Worst Quarter: -4.98% 2Q '13

Average Annual Total Returns for the Periods Ended December 31, 2013

The after-tax returns presented in the table below are calculated using the highest historical individual federal marginal income tax rates and do not reflect the impact of state and local taxes. Your actual after-tax returns will depend on your specific tax situation and may differ from those shown below. After-tax returns are not relevant to investors who hold Shares of the Fund through tax-deferred arrangements, such as 401(k) plans or individual retirement accounts.

	Past One Year	Since Inception (5/8/2012)
Market Vectors Emerging Markets High Yield Bond ETF (return before taxes)	0.32%	6.55%
Market Vectors Emerging Markets High Yield Bond ETF (return after taxes on distributions)	-2.21%	4.12%
Market Vectors Emerging Markets High Yield Bond ETF (return after taxes on distributions and sale of Fund Shares)	0.18%	4.00%
The BofA Merrill Lynch High Yield US Emerging Markets Liquid Corporate Plus Index (reflects no deduction for fees, expenses or taxes)	0.70%	8.60%

PORTFOLIO MANAGEMENT

Investment Adviser. Van Eck Associates Corporation.

Portfolio Managers. The following individuals are jointly and primarily responsible for the day-to-day management of the Fund's portfolio:

Name	Title with Adviser	Date Began Managing the Fund
Michael F. Mazier	Portfolio Manager	May 2012
Francis G. Rodillo	Portfolio Manager	September 2012

PURCHASE AND SALE OF FUND SHARES

For important information about the purchase and sale of Fund Shares and tax information, please turn to "Summary Information about Purchases and Sales of Fund Shares and Taxes" on page 55 of this Prospectus.

SUMMARY INFORMATION

INVESTMENT OBJECTIVE

Market Vectors Emerging Markets Local Currency Bond ETF (the “Fund”) seeks to replicate as closely as possible, before fees and expenses, the price and yield performance of the J.P. Morgan Government Bond Index – Emerging Markets Global Core (the “Emerging Markets Index”).

FUND FEES AND EXPENSES

The following tables describe the fees and expenses that you may pay if you buy and hold shares of the Fund (“Shares”).

Shareholder Fees <i>(fees paid directly from your investment)</i>	None
---	------

Annual Fund Operating Expenses

(expenses that you pay each year as a percentage of the value of your investment)

Management Fee	0.35%
Other Expenses	0.17%
Total Annual Fund Operating Expenses ^(a)	0.52%
Fee Waivers and Expense Reimbursement ^(a)	(0.05)%
Total Annual Fund Operating Expenses After Fee Waiver and Expense Reimbursement ^(a)	0.47%

^(a) Van Eck Associates Corporation (the “Adviser”) has agreed to waive fees and/or pay Fund expenses to the extent necessary to prevent the operating expenses of the Fund (excluding acquired fund fees and expenses, interest expense, offering costs, trading expenses, taxes and extraordinary expenses) from exceeding 0.47% of the Fund’s average daily net assets per year until at least September 1, 2015. During such time, the expense limitation is expected to continue until the Fund’s Board of Trustees acts to discontinue all or a portion of such expense limitation.

EXPENSE EXAMPLE

This example is intended to help you compare the cost of investing in the Fund with the cost of investing in other funds. This example does not take into account brokerage commissions that you pay when purchasing or selling Shares of the Fund.

The example assumes that you invest \$10,000 in the Fund for the time periods indicated and then redeem all of your Shares at the end of those periods. The example also assumes that your investment has a 5% annual return and that the Fund’s operating expenses remain the same. Although your actual costs may be higher or lower, based on these assumptions, your costs would be:

YEAR	EXPENSES
1	\$ 48
3	\$162
5	\$286
10	\$648

PORTFOLIO TURNOVER

The Fund will pay transaction costs, such as commissions, when it purchases and sells securities (or “turns over” its portfolio). A higher portfolio turnover will cause the Fund to incur additional transaction costs and may result in higher taxes when Fund Shares are held in a taxable account. These costs, which are not reflected in annual fund operating expenses or in the example, may affect the Fund’s performance. During the most recent fiscal year, the Fund’s portfolio turnover rate was 16% of the average value of its portfolio.

PRINCIPAL INVESTMENT STRATEGIES

The Fund normally invests at least 80% of its total assets in securities that comprise the Fund’s benchmark index. The Emerging Markets Index is comprised of bonds issued by emerging market governments and denominated in the local currency of the issuer. As of June 30, 2014, the Emerging Markets Index included 194 bonds of 16 sovereign issuers. This 80% investment policy is non-fundamental and may be changed without shareholder approval upon 60 days’ prior written notice to shareholders.

The Fund, using a “passive” or indexing investment approach, attempts to approximate the investment performance of the Emerging Markets Index. The Adviser expects that, over time, the correlation between the Fund’s performance before fees and expenses and that of the Emerging Markets Index will be 95% or better. A figure of 100% would indicate perfect correlation. Because of the practical difficulties and expense of purchasing all of the securities in the Emerging Markets Index, the Fund does not purchase all of the securities in the Emerging Markets Index. Instead, the Adviser utilizes a “sampling” methodology in seeking to achieve the Fund’s objective. As such, the Fund may purchase a subset of the bonds in the Emerging Markets Index in an effort to hold a portfolio of bonds with generally the same risk and return characteristics of the Emerging Markets Index.

The Fund may concentrate its investments in a particular industry or group of industries to the extent that the Emerging Markets Index concentrates in an industry or group of industries.

PRINCIPAL RISKS OF INVESTING IN THE FUND

Investors in the Fund should be willing to accept a high degree of volatility in the price of the Fund’s Shares and the possibility of significant losses. An investment in the Fund involves a substantial degree of risk. An investment in the Fund is not a deposit with a bank and is not insured or guaranteed by the Federal Deposit Insurance Corporation or any other government agency. Therefore, you should consider carefully the following risks before investing in the Fund, each of which could significantly and adversely affect the value of an investment in the Fund.

Risk of Investing in Emerging Market Issuers. The countries in which the Fund will generally invest are considered to be emerging markets. Investments in securities of emerging market issuers are exposed to a number of risks that may make these investments volatile in price or difficult to trade. Political risks may include unstable governments, nationalization, restrictions on foreign ownership, laws that prevent investors from getting their money out of a country and legal systems that do not protect property rights as well as the laws of the United States. Market risks may include economies that concentrate in only a few industries, securities issues that are held by only a few investors, liquidity issues and limited trading capacity in local exchanges and the possibility that markets or issues may be manipulated by foreign nationals who have inside information.

High Yield Securities Risk. Securities rated below investment grade are commonly referred to as high yield securities or “junk bonds.” Junk bonds are subject to greater risk of loss of income and principal than higher rated securities and are considered speculative. The prices of junk bonds are likely to be more sensitive to adverse economic changes or individual issuer developments than higher rated securities. During an economic downturn or substantial period of rising interest rates, junk bond issuers may experience financial stress that would adversely affect their ability to service their principal and interest payment obligations, to meet their projected business goals or to obtain additional financing. In the event of a default, the Fund may incur additional expenses to seek recovery. The secondary market for securities that are junk bonds may be less liquid than the markets for higher quality securities and, as such, may have an adverse effect on the market prices of and the Fund’s ability to arrive at a fair value for certain securities. The illiquidity of the market also could make it difficult for the Fund to sell certain securities in connection with a rebalancing of the Emerging Markets Index. In addition, periods of economic uncertainty and change may result in an increased volatility of market prices of high yield securities and a corresponding volatility in the Fund’s net asset value (“NAV”).

Credit Risk. Bonds are subject to credit risk. Credit risk refers to the possibility that the issuer of a security will be unable and/or unwilling to make timely interest payments and/or repay the principal on its debt or to otherwise honor its obligations. Bonds are subject to varying degrees of credit risk which may be reflected in credit ratings. There is a possibility that the credit rating of a bond may be downgraded after purchase or the perception of an issuer’s credit worthiness may decline, which may adversely affect the value of the security.

Interest Rate Risk. Bonds are also subject to interest rate risk. Interest rate risk refers to fluctuations in the value of a bond resulting from changes in the general level of interest rates. When the general level of interest rates goes up, the prices of most bonds go down. When the general level of interest rates goes down, the prices of most bonds go up. The historically low interest rate environment increases the risk associated with rising interest rates, including the potential for periods of volatility and increased redemptions. The Fund may face a heightened level of interest rate risk, since the U.S. Federal Reserve Board has begun tapering its quantitative easing program and may begin to raise rates. In addition, bonds with longer durations tend to be more sensitive to interest rate changes, usually making them more volatile than bonds with shorter durations.

Sovereign Bond Risk. Investments in sovereign bonds involves special risks not present in corporate bonds. The governmental authority that controls the repayment of the bonds may be unable or unwilling to make interest payments and/or repay the principal on its bonds or to otherwise honor its obligations. If an issuer of sovereign bonds defaults on payments of principal and/or interest, the Fund may have limited recourse against the issuer. During periods of economic uncertainty, the market prices of sovereign bonds, and the Fund’s NAV, may be more volatile than prices of corporate bonds, which may result in losses. In the past, certain governments of emerging market countries have declared themselves unable to meet their financial obligations on a timely basis, which has resulted in losses to the holders of sovereign bonds.

Risk of Investing in Foreign Securities. Investments in the securities of foreign issuers involve risks beyond those associated with investments in U.S. securities. These additional risks include greater market volatility, the availability of less reliable financial information, higher transactional and custody costs, taxation by foreign governments, decreased market liquidity and political instability. Because many foreign securities markets may be limited in size, the activity of large traders may have an undue influence on the prices of securities that trade in such markets. The risks of investing in emerging market countries are greater than risks associated with investments in foreign developed countries.

Foreign Currency Risk. Because the Fund's assets generally are invested in debt denominated in foreign currencies, the income received by the Fund from these investments will generally be in foreign currencies. The Fund's exposure to foreign currencies and changes in the value of foreign currencies versus the U.S. dollar may result in reduced returns for the Fund. Moreover, the Fund may incur costs in connection with conversions between U.S. dollars and foreign currencies. The value of an emerging market country's currency may be subject to a high degree of fluctuation. This fluctuation may be due to changes in interest rates, investors' expectations concerning inflation and interest rates, the emerging market country's debt levels and trade deficit, the effects of monetary policies issued by the United States, foreign governments, central banks or supranational entities, the imposition of currency controls or other national or global political or economic developments. The economies of certain emerging market countries can be significantly affected by currency devaluations. Certain emerging market countries may also have managed currencies which are maintained at artificial levels relative to the U.S. dollar rather than at levels determined by the market. This type of system could lead to sudden and large adjustments in the currency, which in turn, can have a negative effect on the Fund and its investments.

Market Risk. The prices of the securities in the Fund are subject to the risks associated with investing in bonds, including general economic conditions and sudden and unpredictable drops in value. An investment in the Fund may lose money.

Sampling Risk. The Fund's use of a representative sampling approach will result in its holding a smaller number of securities than are in the Emerging Markets Index. As a result, an adverse development respecting an issuer of securities held by the Fund could result in a greater decline in NAV than would be the case if the Fund held all of the securities in the Emerging Markets Index. Conversely, a positive development relating to an issuer of securities in the Emerging Markets Index that is not held by the Fund could cause the Fund to underperform the Emerging Markets Index. To the extent the assets in the Fund are smaller, these risks will be greater.

Index Tracking Risk. The Fund's return may not match the return of the Emerging Markets Index for a number of reasons. For example, the Fund incurs a number of operating expenses not applicable to the Emerging Markets Index and incurs costs associated with buying and selling securities, especially when rebalancing the Fund's securities holdings to reflect changes in the composition of the Emerging Markets Index and raising cash to meet redemptions or deploying cash in connection with newly created Creation Units (defined herein). The Fund also bears the costs and risks associated with buying and selling securities while such costs are not factored into the return of the Emerging Markets Index. The Fund may not be fully invested at times either as a result of cash flows into the Fund or reserves of cash held by the Fund to meet redemptions or pay expenses. In addition, the Fund's use of a representative sampling approach may cause the Fund to not be as well correlated with the return of the Emerging Markets Index as would be the case if the Fund purchased all of the securities in the Emerging Markets Index in the proportions in which they are represented in the Emerging Markets Index. The Fund is expected to value certain of its investments based on fair value prices. To the extent the Fund calculates its NAV based on fair value prices and the value of the Emerging Markets Index is based on securities' closing prices on local foreign markets (*i.e.*, the value of the Emerging Markets Index is not based on fair value prices), the Fund's ability to track the Emerging Markets Index may be adversely affected.

Replication Management Risk. An investment in the Fund involves risks similar to those of investing in any bond fund, such as market fluctuations caused by such factors as economic and political developments, changes in interest rates and perceived trends in security prices. However, because the Fund is not "actively" managed, unless a specific security is removed from the Emerging Markets Index, the Fund generally would not sell a security because the security's issuer was in financial trouble. Therefore, the Fund's performance could be lower than funds that may actively shift their portfolio assets to take advantage of market opportunities or to lessen the impact of a market decline or a decline in the value of one or more issuers.

Risk of Cash Transactions. Unlike other exchange-traded funds ("ETFs"), the Fund expects to effect its creations and redemptions partially for cash, rather than in-kind securities. As such, investments in Shares may be less tax-efficient than an investment in a conventional ETF.

Premium/Discount Risk. Disruptions to creations and redemptions, the existence of extreme market volatility or potential lack of an active trading market for Shares may result in Shares trading at a significant premium or discount to NAV. If a shareholder purchases Shares at a time when the market price is at a premium to the NAV or sells Shares at a time when the market price is at a discount to the NAV, the shareholder may sustain losses.

MARKET VECTORS EMERGING MARKETS LOCAL CURRENCY BOND ETF (continued)

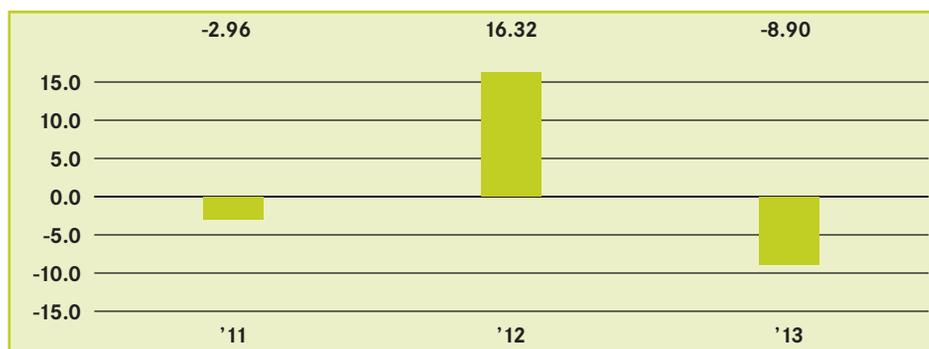
Non-Diversified Risk. The Fund is classified as a “non-diversified” investment company under the Investment Company Act of 1940, as amended (the “1940 Act”). Therefore, the Fund may invest a relatively high percentage of its assets in a smaller number of issuers or may invest a larger proportion of its assets in a single company. As a result, the gains and losses on a single investment may have a greater impact on the Fund’s NAV and may make the Fund more volatile than more diversified funds.

Concentration Risk. The Fund’s assets may be concentrated in a particular sector or sectors or industry or group of industries to the extent the Emerging Markets Index concentrates in a particular sector or sectors or industry or group of industries. To the extent that the Fund’s investments are concentrated in a particular sector or sectors or industry or group of industries, the Fund will be subject to the risk that economic, political or other conditions that have a negative effect on that sector or industry will negatively impact the Fund to a greater extent than if the Fund’s assets were invested in a wider variety of sectors or industries.

PERFORMANCE

The bar chart that follows shows how the Fund performed for the calendar years shown. The table below the bar chart shows the Fund’s average annual returns (before and after taxes). The bar chart and table provide an indication of the risks of investing in the Fund by showing the Fund’s performance from year to year and by showing how the Fund’s average annual returns for the one year and since inception periods compared with the Fund’s benchmark index. All returns assume reinvestment of dividends and distributions. The Fund’s past performance (before and after taxes) is not necessarily indicative of how the Fund will perform in the future. Updated performance information is available online at www.marketvectorsetfs.com.

Annual Total Returns (%)—Calendar Years



The year-to-date total return as of June 30, 2014 was 6.22%.

Best Quarter: 8.68% 1Q '12

Worst Quarter: -8.92% 3Q '11

Average Annual Total Returns for the Periods Ended December 31, 2013

The after-tax returns presented in the table below are calculated using the highest historical individual federal marginal income tax rates and do not reflect the impact of state and local taxes. Your actual after-tax returns will depend on your specific tax situation and may differ from those shown below. After-tax returns are not relevant to investors who hold Shares of the Fund through tax-deferred arrangements, such as 401(k) plans or individual retirement accounts.

	Past One Year	Since Inception (7/22/2010)
Market Vectors Emerging Markets Local Currency Bond ETF (return before taxes)	-8.90%	2.78%
Market Vectors Emerging Markets Local Currency Bond ETF (return after taxes on distributions)	-10.59%	1.11%
Market Vectors Emerging Markets Local Currency Bond ETF (return after taxes on distributions and sale of Fund Shares)	-4.98%	1.55%
J.P. Morgan Government Bond Index—Emerging Markets Global Core Index (reflects no deduction for fees, expenses or taxes)	-8.30%	4.01%

PORTFOLIO MANAGEMENT

Investment Adviser. Van Eck Associates Corporation.

Portfolio Managers. The following individuals are jointly and primarily responsible for the day-to-day management of the Fund's portfolio:

<u>Name</u>	<u>Title with Adviser</u>	<u>Date Began Managing the Fund</u>
Michael F. Mazier	Portfolio Manager	July 2010
Francis G. Rodillo	Portfolio Manager	September 2012

PURCHASE AND SALE OF FUND SHARES

For important information about the purchase and sale of Fund Shares and tax information, please turn to "Summary Information about Purchases and Sales of Fund Shares and Taxes" on page 55 of this Prospectus.

MARKET VECTORS FALLEN ANGEL HIGH YIELD BOND ETF

SUMMARY INFORMATION

INVESTMENT OBJECTIVE

Market Vectors Fallen Angel High Yield Bond ETF (the “Fund”) seeks to replicate as closely as possible, before fees and expenses, the price and yield performance of The BofA Merrill Lynch US Fallen Angel High Yield Index (the “Fallen Angel Index”).

FUND FEES AND EXPENSES

The following tables describe the fees and expenses that you may pay if you buy and hold shares of the Fund (“Shares”).

Shareholder Fees <i>(fees paid directly from your investment)</i>	None
---	------

Annual Fund Operating Expenses

(expenses that you pay each year as a percentage of the value of your investment)

Management Fee	0.40%
Other Expenses	1.07%
Total Annual Fund Operating Expenses ^(a)	1.47%
Fee Waivers and Expense Reimbursement ^(a)	(1.07)%
Total Annual Fund Operating Expenses After Fee Waiver and Expense Reimbursement ^(a)	0.40%

^(a) Van Eck Associates Corporation (the “Adviser”) has contractually agreed to waive fees and/or pay Fund expenses to the extent necessary to prevent the operating expenses of the Fund (excluding acquired fund fees and expenses, interest expense, offering costs, trading expenses, taxes and extraordinary expenses) from exceeding 0.40% of the Fund’s average daily net assets per year until at least September 1, 2015. During such time, the expense limitation is expected to continue until the Fund’s Board of Trustees acts to discontinue all or a portion of such expense limitation.

EXPENSE EXAMPLE

This example is intended to help you compare the cost of investing in the Fund with the cost of investing in other funds. This example does not take into account brokerage commissions that you pay when purchasing or selling Shares of the Fund.

The example assumes that you invest \$10,000 in the Fund for the time periods indicated and then redeem all of your Shares at the end of those periods. The example also assumes that your investment has a 5% annual return and that the Fund’s operating expenses remain the same. Although your actual costs may be higher or lower, based on these assumptions, your costs would be:

YEAR	EXPENSES
1	\$ 41
3	\$ 359
5	\$ 701
10	\$1,665

PORTFOLIO TURNOVER

The Fund will pay transaction costs, such as commissions, when it purchases and sells securities (or “turns over” its portfolio). A higher portfolio turnover will cause the Fund to incur additional transaction costs and may result in higher taxes when Fund Shares are held in a taxable account. These costs, which are not reflected in annual fund operating expenses or in the example, may affect the Fund’s performance. During the most recent fiscal year, the Fund’s portfolio turnover rate was 35% of the average value of its portfolio.

PRINCIPAL INVESTMENT STRATEGIES

The Fund normally invests at least 80% of its total assets in securities that comprise the Fund’s benchmark index. The Fallen Angel Index is comprised of below investment grade corporate bonds denominated in U.S. dollars that were rated investment grade at the time of issuance. Qualifying securities must be issued in the U.S. domestic market and have a below investment grade rating (based on an average of ratings from Moody’s Investors Service, Inc. (“Moody’s”), Standard & Poor’s Rating Services (“S&P”) and Fitch International Rating Agency (“Fitch”). Defaulted securities are excluded from the Fallen Angel Index. The Fallen Angel Index is comprised of bonds issued by both U.S. and non-U.S. issuers. The country of risk of qualifying issuers must be a member of the FX Group of Ten, a Western European nation, or a territory of the United States or a Western European nation.

The FX Group of Ten includes all Euro members, Australia, Canada, Japan, New Zealand, Norway, Sweden, Switzerland, the United Kingdom and the United States. As of June 30, 2014, the Fallen Angel Index included 316 below investment grade bonds of 132 issuers and approximately 17% of the Fallen Angel Index was comprised of Rule 144A securities. The Fund's 80% investment policy is non-fundamental and may be changed without shareholder approval upon 60 days' prior written notice to shareholders.

The Fund, using a "passive" or indexing investment approach, attempts to approximate the investment performance of the Fallen Angel Index. The Adviser expects that, over time, the correlation between the Fund's performance before fees and expenses and that of the Fallen Angel Index will be 95% or better. A figure of 100% would indicate perfect correlation. Because of the practical difficulties and expense of purchasing all of the securities in the Fallen Angel Index, the Fund does not purchase all of the securities in the Fallen Angel Index. Instead, the Adviser utilizes a "sampling" methodology in seeking to achieve the Fund's objective. As such, the Fund may purchase a subset of the bonds in the Fallen Angel Index in an effort to hold a portfolio of bonds with generally the same risk and return characteristics of the Fallen Angel Index.

The Fund may concentrate its investments in a particular industry or group of industries to the extent that the Fallen Angel Index concentrates in an industry or group of industries. As of June 30, 2014, the Fallen Angel Index was concentrated in the industrials and financial services sectors.

PRINCIPAL RISKS OF INVESTING IN THE FUND

Investors in the Fund should be willing to accept a high degree of volatility in the price of the Fund's Shares and the possibility of significant losses. An investment in the Fund involves a substantial degree of risk. An investment in the Fund is not a deposit with a bank and is not insured or guaranteed by the Federal Deposit Insurance Corporation or any other government agency. Therefore, you should consider carefully the following risks before investing in the Fund, each of which could significantly and adversely affect the value of an investment in the Fund.

High Yield Securities Risk. Securities rated below investment grade are commonly referred to as high yield securities or "junk bonds." Junk bonds are often issued by issuers that are restructuring, are smaller or less creditworthy, or are more highly indebted than other issuers. Junk bonds are subject to greater risk of loss of income and principal than higher rated securities and are considered speculative. The prices of junk bonds are likely to be more sensitive to adverse economic changes or individual issuer developments than higher rated securities. During an economic downturn or substantial period of rising interest rates, junk bond issuers may experience financial stress that would adversely affect their ability to service their principal and interest payment obligations, to meet their projected business goals or to obtain additional financing. In the event of a default, the Fund may incur additional expenses to seek recovery. The secondary market for securities that are junk bonds may be less liquid than the markets for higher quality securities and, as such, may have an adverse effect on the market prices of and the Fund's ability to arrive at a fair value for certain securities. The illiquidity of the market also could make it difficult for the Fund to sell certain securities in connection with a rebalancing of the Fallen Angel Index. In addition, periods of economic uncertainty and change may result in an increased volatility of market prices of high yield securities and a corresponding volatility in the Fund's net asset value ("NAV").

Credit Risk. Bonds are subject to credit risk. Credit risk refers to the possibility that the issuer of a security will be unable and/or unwilling to make timely interest payments and/or repay the principal on its debt or to otherwise honor its obligations. Bonds are subject to varying degrees of credit risk which may be reflected in credit ratings. There is a possibility that the credit rating of a bond may be downgraded after purchase or the perception of an issuer's credit worthiness may decline, which may adversely affect the value of the bond.

Interest Rate Risk. Bonds are also subject to interest rate risk. Interest rate risk refers to fluctuations in the value of a bond resulting from changes in the general level of interest rates. When the general level of interest rates goes up, the prices of most bonds go down. When the general level of interest rates goes down, the prices of most bonds go up. The historically low interest rate environment increases the risk associated with rising interest rates, including the potential for periods of volatility and increased redemptions. The Fund may face a heightened level of interest rate risk, since the U.S. Federal Reserve Board has begun tapering its quantitative easing program and may begin to raise rates. In addition, bonds with longer durations tend to be more sensitive to interest rate changes, usually making them more volatile than bonds with shorter durations.

Restricted Securities Risk. Rule 144A securities are restricted securities. Restricted securities are securities that are not registered under the Securities Act of 1933, as amended (the "Securities Act"). They may be less liquid and more difficult to value than other investments because such securities may not be readily marketable. The Fund may not be able to sell a restricted security promptly or at a reasonable time or price. Although there may be a substantial institutional market for these securities, it is not possible to predict exactly how the market for such securities will develop or whether it will continue to exist. A restricted security that was liquid at the time of purchase may subsequently become illiquid and its value may decline as a result. In addition, transaction costs may be higher for restricted securities than for more liquid securities. The Fund may have to bear the expense of registering restricted securities for resale and the risk of substantial delays in effecting the registration.

Market Risk. The prices of the securities in the Fund are subject to the risks associated with investing in bonds, including general economic conditions and sudden and unpredictable drops in value. An investment in the Fund may lose money.

Call Risk. The Fund may invest in callable bonds. If interest rates fall, it is possible that issuers of callable securities will “call” (or prepay) their bonds before their maturity date. If a call were exercised by the issuer during or following a period of declining interest rates, the Fund is likely to have to replace such called security with a lower yielding security. If that were to happen, it would decrease the Fund’s net investment income.

Risk of Investing in Foreign Securities. Investments in the securities of foreign issuers involve risks beyond those associated with investments in U.S. securities. These additional risks include greater market volatility, the availability of less reliable financial information, taxation by foreign governments, decreased market liquidity and political instability. Because many foreign securities markets may be limited in size, the activity of large traders may have an undue influence on the prices of securities that trade in such markets. The risks of investing in emerging market countries are greater than risks associated with investments in foreign developed countries.

Risk of Investing in the Industrials Sector. To the extent that the Fallen Angel Index continues to be concentrated in the industrials sector, the Fund will be sensitive to changes in, and its performance will depend to a greater extent on, the overall condition of the industrials sector. Companies in the industrials sector may be adversely affected by changes in government regulation, world events and economic conditions. In addition, companies in the industrials sector may be adversely affected by environmental damages, product liability claims and exchange rates.

Risk of Investing in the Financial Services Sector. To the extent that the Fallen Angel Index continues to be concentrated in the financial services sector, the Fund will be sensitive to changes in, and its performance will depend to a greater extent on, the overall condition of the financial services sector. Companies in the financial services sector may be subject to extensive government regulation that affects the scope of their activities, the prices they can charge and the amount of capital they must maintain. The profitability of companies in the financial services sector may be adversely affected by increases in interest rates, by loan losses, which usually increase in economic downturns, and by credit rating downgrades. In addition, the financial services sector is undergoing numerous changes, including continuing consolidations, development of new products and structures and changes to its regulatory framework. Furthermore, some companies in the financial services sector perceived as benefitting from government intervention in the past may be subject to future government-imposed restrictions on their businesses or face increased government involvement in their operations. Increased government involvement in the financial services sector, including measures such as taking ownership positions in financial institutions, could result in a dilution of the Fund’s investments in financial institutions. Recent developments in the credit markets may cause companies operating in the financial services sector to incur large losses, experience declines in the value of their assets and even cease operations.

Sampling Risk. The Fund’s use of a representative sampling approach will result in its holding a smaller number of securities than are in the Fallen Angel Index. As a result, an adverse development respecting an issuer of securities held by the Fund could result in a greater decline in NAV than would be the case if the Fund held all of the securities in the Fallen Angel Index. Conversely, a positive development relating to an issuer of securities in the Fallen Angel Index that is not held by the Fund could cause the Fund to underperform the Fallen Angel Index. To the extent the assets in the Fund are smaller, these risks will be greater.

Index Tracking Risk. The Fund’s return may not match the return of the Fallen Angel Index for a number of reasons. For example, the Fund incurs a number of operating expenses not applicable to the Fallen Angel Index and incurs costs associated with buying and selling securities, especially when rebalancing the Fund’s securities holdings to reflect changes in the composition of the Fallen Angel Index and raising cash to meet redemptions or deploying cash in connection with newly created Creation Units (defined herein). The Fund also bears the costs and risks associated with buying and selling securities while such costs and risks are not factored into the return of the Fallen Angel Index. The Fund may not be fully invested at times either as a result of cash flows into the Fund or reserves of cash held by the Fund to meet redemptions or pay expenses. In addition, the Fund’s use of a representative sampling approach may cause the Fund to not be as well correlated with the return of the Fallen Angel Index as would be the case if the Fund purchased all of the securities in the Fallen Angel Index in the proportions in which they are represented in the Fallen Angel Index. The Fund is expected to value certain of its investments based on fair value prices. To the extent the Fund calculates its NAV based on fair value prices and the value of the Fallen Angel Index is based on securities’ closing prices on local foreign markets (*i.e.*, the value of the Fallen Angel Index is not based on fair value prices), the Fund’s ability to track the Fallen Angel Index may be adversely affected.

Replication Management Risk. An investment in the Fund involves risks similar to those of investing in any bond fund, such as market fluctuations caused by such factors as economic and political developments, changes in interest rates and perceived trends in security prices. However, because the Fund is not “actively” managed, unless a specific security is removed from the Fallen Angel Index, the Fund generally would not sell a security because the security’s issuer was in financial trouble. Therefore,

the Fund's performance could be lower than funds that may actively shift their portfolio assets to take advantage of market opportunities or to lessen the impact of a market decline or a decline in the value of one or more issuers.

Risk of Cash Transactions. Unlike other exchange-traded funds ("ETFs"), the Fund expects to effect its creations and redemptions partially for cash, rather than in-kind securities. As such, investments in Shares may be less tax-efficient than an investment in a conventional ETF.

Premium/Discount Risk. Disruptions to creations and redemptions, the existence of extreme market volatility or potential lack of an active trading market for Shares may result in Shares trading at a significant premium or discount to NAV. If a shareholder purchases Shares at a time when the market price is at a premium to the NAV or sells Shares at a time when the market price is at a discount to the NAV, the shareholder may sustain losses.


Non-Diversified Risk. The Fund is classified as a "non-diversified" investment company under the Investment Company Act of 1940, as amended (the "1940 Act"). Therefore, the Fund may invest a relatively high percentage of its assets in a smaller number of issuers or may invest a larger proportion of its assets in the obligations of a single issuer. As a result, the gains and losses on a single investment may have a greater impact on the Fund's NAV and may make the Fund more volatile than more diversified funds.

Concentration Risk. The Fund's assets may be concentrated in a particular sector or sectors or industry or group of industries to the extent the Fallen Angel Index concentrates in a particular sector or sectors or industry or group of industries. Based on the composition of the Fallen Angel Index as of June 30, 2014, the Fund's assets were concentrated in the industrials and financial services sectors; therefore, the Fund will be subject to the risk that economic, political or other conditions that have a negative effect on those sectors will negatively impact the Fund to a greater extent than if the Fund's assets were invested in a wider variety of sectors or industries.

PERFORMANCE

The bar chart that follows shows how the Fund performed for the last calendar year. The table below the bar chart shows the Fund's average annual returns (before and after taxes). The bar chart and table provide an indication of the risks of investing in the Fund by showing the Fund's performance from year to year and by showing how the Fund's average annual returns for the one year and since inception periods compared with the Fund's benchmark index. All returns assume reinvestment of dividends and distributions. The Fund's past performance (before and after taxes) is not necessarily indicative of how the Fund will perform in the future. Updated performance information is available online at www.marketvectorsetfs.com.

Annual Total Returns(%)—Calendar Years



The year-to-date total return as of June 30, 2014 was 8.31%.

Best Quarter: 3.61% 1Q '13

Worst Quarter: -1.33% 2Q '13

Average Annual Total Returns for the Periods Ended December 31, 2013

The after-tax returns presented in the table below are calculated using the highest historical individual federal marginal income tax rates and do not reflect the impact of state and local taxes. Your actual after-tax returns will depend on your specific tax situation and may differ from those shown below. After-tax returns are not relevant to investors who hold Shares of the Fund through tax-deferred arrangements, such as 401(k) plans or individual retirement accounts.

MARKET VECTORS FALLEN ANGEL HIGH YIELD BOND ETF (continued)

	Past One Year	Since Inception (4/10/2012)
Market Vectors Fallen Angel High Yield Bond ETF (return before taxes)	7.13%	10.67%
Market Vectors Fallen Angel High Yield Bond ETF (return after taxes on distributions)	4.21%	8.07%
Market Vectors Fallen Angel High Yield Bond ETF (return after taxes on distributions and sale of Fund Shares)	3.98%	7.07%
The BofA Merrill Lynch US Fallen Angel High Yield Index (reflects no deduction for fees, expenses or taxes)	9.25%	15.58%

PORTFOLIO MANAGEMENT

Investment Adviser. Van Eck Associates Corporation.

Portfolio Managers. The following individuals are jointly and primarily responsible for the day-to-day management of the Fund's portfolio:

Name	Title with Adviser	Date Began Managing the Fund
Michael F. Mazier	Portfolio Manager	April 2012
Francis G. Rodilosso	Portfolio Manager	April 2012

PURCHASE AND SALE OF FUND SHARES

For important information about the purchase and sale of Fund Shares and tax information, please turn to "Summary Information about Purchases and Sales of Fund Shares and Taxes" on page 55 of this Prospectus.

INVESTMENT OBJECTIVE

Market Vectors International High Yield Bond ETF (the “Fund”) seeks to replicate as closely as possible, before fees and expenses, the price and yield performance of The BofA Merrill Lynch Global Ex-US Issuers High Yield Constrained Index (the “High Yield Index”).

FUND FEES AND EXPENSES

The following tables describe the fees and expenses that you may pay if you buy and hold shares of the Fund (“Shares”).

Shareholder Fees <i>(fees paid directly from your investment)</i>	None
---	------

Annual Fund Operating Expenses

(expenses that you pay each year as a percentage of the value of your investment)

Management Fee	0.40%
Other Expenses	0.18%
Total Annual Fund Operating Expenses ^(a)	0.58%
Fee Waivers and Expense Reimbursement ^(a)	(0.18)%
Total Annual Fund Operating Expenses After Fee Waiver and Expense Reimbursement ^(a)	0.40%

^(a) Van Eck Associates Corporation (the “Adviser”) has contractually agreed to waive fees and/or pay Fund expenses to the extent necessary to prevent the operating expenses of the Fund (excluding acquired fund fees and expenses, interest expense, offering costs, trading expenses, taxes and extraordinary expenses) from exceeding 0.40% of the Fund’s average daily net assets per year until at least September 1, 2015. During such time, the expense limitation is expected to continue until the Fund’s Board of Trustees acts to discontinue all or a portion of such expense limitation.

EXPENSE EXAMPLE

This example is intended to help you compare the cost of investing in the Fund with the cost of investing in other funds. This example does not take into account brokerage commissions that you pay when purchasing or selling Shares of the Fund.

The example assumes that you invest \$10,000 in the Fund for the time periods indicated and then redeem all of your Shares at the end of those periods. The example also assumes that your investment has a 5% annual return and that the Fund’s operating expenses remain the same. Although your actual costs may be higher or lower, based on these assumptions, your costs would be:

YEAR	EXPENSES
1	\$ 41
3	\$168
5	\$306
10	\$709

PORTFOLIO TURNOVER

The Fund will pay transaction costs, such as commissions, when it purchases and sells securities (or “turns over” its portfolio). A higher portfolio turnover will cause the Fund to incur additional transaction costs and may result in higher taxes when Fund Shares are held in a taxable account. These costs, which are not reflected in annual fund operating expenses or in the example, may affect the Fund’s performance. During the most recent fiscal year, the Fund’s portfolio turnover rate was 27% of the average value of its portfolio.

PRINCIPAL INVESTMENT STRATEGIES

The Fund normally invests at least 80% of its total assets in securities that comprise the Fund’s benchmark index. The High Yield Index is comprised of below investment grade bonds issued by corporations located throughout the world (which may include emerging market countries) excluding the United States denominated in Euros, U.S. dollars, Canadian dollars or pound sterling issued in the major domestic or eurobond markets. Qualifying securities must have a below investment grade rating (based on an average of ratings from Moody’s Investors Service, Inc. (“Moody’s”), Standard & Poor’s Rating Services (“S&P”) and Fitch

International Rating Agency (“Fitch”). As of June 30, 2014, the High Yield Index included 1,590 below investment grade securities of 798 issuers and approximately 39% of the High Yield Index was comprised of Rule 144A securities. The Fund’s 80% investment policy is non-fundamental and may be changed without shareholder approval upon 60 days’ prior written notice to shareholders.

The Fund, using a “passive” or indexing investment approach, attempts to approximate the investment performance of the High Yield Index. The Adviser expects that, over time, the correlation between the Fund’s performance before fees and expenses and that of the High Yield Index will be 95% or better. A figure of 100% would indicate perfect correlation. Because of the practical difficulties and expense of purchasing all of the securities in the High Yield Index, the Fund does not purchase all of the securities in the High Yield Index. Instead, the Adviser utilizes a “sampling” methodology in seeking to achieve the Fund’s objective. As such, the Fund may purchase a subset of the bonds in the High Yield Index in an effort to hold a portfolio of bonds with generally the same risk and return characteristics of the High Yield Index.

The Fund may concentrate its investments in a particular industry or group of industries to the extent that the High Yield Index concentrates in an industry or group of industries. As of June 30, 2014, the High Yield Index was concentrated in the industrials and financial services sectors.

PRINCIPAL RISKS OF INVESTING IN THE FUND

Investors in the Fund should be willing to accept a high degree of volatility in the price of the Fund’s Shares and the possibility of significant losses. An investment in the Fund involves a substantial degree of risk. An investment in the Fund is not a deposit with a bank and is not insured or guaranteed by the Federal Deposit Insurance Corporation or any other government agency. Therefore, you should consider carefully the following risks before investing in the Fund, each of which could significantly and adversely affect the value of an investment in the Fund.

High Yield Securities Risk. Securities rated below investment grade are commonly referred to as high yield securities or “junk bonds.” Junk bonds are often issued by issuers that are restructuring, are smaller or less creditworthy, or are more highly indebted than other issuers. Junk bonds are subject to greater risk of loss of income and principal than higher rated securities and are considered speculative. The prices of junk bonds are likely to be more sensitive to adverse economic changes or individual issuer developments than higher rated securities. During an economic downturn or substantial period of rising interest rates, junk bond issuers may experience financial stress that would adversely affect their ability to service their principal and interest payment obligations, to meet their projected business goals or to obtain additional financing. In the event of a default, the Fund may incur additional expenses to seek recovery. The secondary market for securities that are junk bonds may be less liquid than the markets for higher quality securities and, as such, may have an adverse effect on the market prices of and the Fund’s ability to arrive at a fair value for certain securities. The illiquidity of the market also could make it difficult for the Fund to sell certain securities in connection with a rebalancing of the High Yield Index. In addition, periods of economic uncertainty and change may result in an increased volatility of market prices of high yield securities and a corresponding volatility in the Fund’s net asset value (“NAV”).

Credit Risk. Bonds are subject to credit risk. Credit risk refers to the possibility that the issuer of a security will be unable and/or unwilling to make timely interest payments and/or repay the principal on its debt or to otherwise honor its obligations. Bonds are subject to varying degrees of credit risk which may be reflected in credit ratings. There is a possibility that the credit rating of a bond may be downgraded after purchase or the perception of an issuer’s credit worthiness may decline, which may adversely affect the value of the bond.

Interest Rate Risk. Bonds are also subject to interest rate risk. Interest rate risk refers to fluctuations in the value of a bond resulting from changes in the general level of interest rates. When the general level of interest rates goes up, the prices of most bonds go down. When the general level of interest rates goes down, the prices of most bonds go up. The historically low interest rate environment increases the risk associated with rising interest rates, including the potential for periods of volatility and increased redemptions. The Fund may face a heightened level of interest rate risk, since the U.S. Federal Reserve Board has begun tapering its quantitative easing program and may begin to raise rates. In addition, bonds with longer durations tend to be more sensitive to interest rate changes, usually making them more volatile than bonds with shorter durations.

Restricted Securities Risk. Rule 144A securities are restricted securities. Restricted securities are securities that are not registered under the Securities Act of 1933, as amended (the “Securities Act”). They may be less liquid and more difficult to value than other investments because such securities may not be readily marketable. The Fund may not be able to sell a restricted security promptly or at a reasonable time or price. Although there may be a substantial institutional market for these securities, it is not possible to predict exactly how the market for such securities will develop or whether it will continue to exist. A restricted security that was liquid at the time of purchase may subsequently become illiquid and its value may decline as a result. In addition, transaction costs may be higher for restricted securities than for more liquid securities. The Fund may have to bear the expense of registering restricted securities for resale and the risk of substantial delays in effecting the registration.

Risk of Investing in the Industrials Sector. To the extent that the High Yield Index continues to be concentrated in the industrials sector, the Fund will be sensitive to changes in, and its performance will depend to a greater extent on, the overall condition of the industrials sector. Companies in the industrials sector may be adversely affected by changes in government regulation, world events and economic conditions. In addition, companies in the industrials sector may be adversely affected by environmental damages, product liability claims and exchange rates.

Risk of Investing in the Financial Services Sector. To the extent that the High Yield Index continues to be concentrated in the financial services sector, the Fund will be sensitive to changes in, and its performance will depend to a greater extent on, the overall condition of the financial services sector. Companies in the financial services sector may be subject to extensive government regulation that affects the scope of their activities, the prices they can charge and the amount of capital they must maintain. The profitability of companies in the financial services sector may be adversely affected by increases in interest rates, by loan losses, which usually increase in economic downturns, and by credit rating downgrades. In addition, the financial services sector is undergoing numerous changes, including continuing consolidations, development of new products and structures and changes to its regulatory framework. Furthermore, some companies in the financial services sector perceived as benefitting from government intervention in the past may be subject to future government-imposed restrictions on their businesses or face increased government involvement in their operations. Increased government involvement in the financial services sector, including measures such as taking ownership positions in financial institutions, could result in a dilution of the Fund's investments in financial institutions. Recent developments in the credit markets may cause companies operating in the financial services sector to incur large losses, experience declines in the value of their assets and even cease operations.

Market Risk. The prices of the securities in the Fund are subject to the risks associated with investing in bonds, including general economic conditions and sudden and unpredictable drops in value. An investment in the Fund may lose money.

Call Risk. The Fund may invest in callable bonds. If interest rates fall, it is possible that issuers of callable securities will "call" (or prepay) their bonds before their maturity date. If a call were exercised by the issuer during or following a period of declining interest rates, the Fund is likely to have to replace such called security with a lower yielding security. If that were to happen, it would decrease the Fund's net investment income.

Risk of Investing in Foreign Securities. Investments in the securities of foreign issuers involve risks beyond those associated with investments in U.S. securities. These additional risks include greater market volatility, the availability of less reliable financial information, higher transactional and custody costs, taxation by foreign governments, decreased market liquidity and political instability. Because many foreign securities markets may be limited in size, the activity of large traders may have an undue influence on the prices of securities that trade in such markets. The risks of investing in emerging market countries are greater than risks associated with investments in foreign developed countries.

Foreign Currency Risk. Because some or all the Fund's assets will be invested in bonds denominated in foreign currencies, the income received by the Fund from these investments will generally be in foreign currencies. The Fund's exposure to foreign currencies and changes in the value of foreign currencies versus the U.S. dollar may result in reduced returns for the Fund. Moreover, the Fund may incur costs in connection with conversions between U.S. dollars and foreign currencies. Several factors may affect the price of the Euro and British pound sterling, including the debt level and trade deficit of countries in the European Monetary Union ("EMU") and the United Kingdom, inflation and interest rates of the EMU and the United Kingdom and investors' expectations concerning inflation and interest rates and global or regional political, economic or financial events and situations. The European financial markets have recently experienced volatility and adverse trends due to economic downturns or concerns about rising government debt levels of certain European countries, each of which may require external assistance to meet its obligations and run the risk of default on its debt, possible bail-out by the rest of the European Union ("EU") or debt restructuring. Assistance given to an EU member state may be dependent on a country's implementation of reforms, including austerity measures, in order to curb the risk of default on its debt, and a failure to implement these reforms or increase revenues could result in a deep economic downturn. These events have adversely affected the exchange rate of the Euro and may adversely affect the Fund and its investments. In addition, one or more countries may abandon the Euro and the impact of these actions, especially in a disorderly manner, may have significant and far-reaching consequences on the Euro.

Risk of Investing in Emerging Market Issuers. The countries in which the Fund will generally invest are considered to be emerging markets. Investments in securities of emerging market issuers are exposed to a number of risks that may make these investments volatile in price or difficult to trade. Political risks may include unstable governments, nationalization, restrictions on foreign ownership, laws that prevent investors from getting their money out of a country and legal systems that do not protect property rights as well as the laws of the United States. Market risks may include economies that concentrate in only a few industries, securities issues that are held by only a few investors, liquidity issues and limited trading capacity in local exchanges and the possibility that markets or issues may be manipulated by foreign nationals who have inside information.

Sampling Risk. The Fund's use of a representative sampling approach will result in its holding a smaller number of securities than are in the High Yield Index. As a result, an adverse development respecting an issuer of securities held by the Fund could result in a greater decline in NAV than would be the case if the Fund held all of the securities in the High Yield Index. Conversely, a positive development relating to an issuer of securities in the High Yield Index that is not held by the Fund could cause the Fund to underperform the High Yield Index. To the extent the assets in the Fund are smaller, these risks will be greater.

Index Tracking Risk. The Fund's return may not match the return of the High Yield Index for a number of reasons. For example, the Fund incurs a number of operating expenses not applicable to the High Yield Index and incurs costs associated with buying and selling securities, especially when rebalancing the Fund's securities holdings to reflect changes in the composition of the High Yield Index and raising cash to meet redemptions or deploying cash in connection with newly created Creation Units (defined herein). The Fund also bears the costs and risks associated with buying and selling securities while such costs are not factored into the return of the High Yield Index. The Fund may not be fully invested at times either as a result of cash flows into the Fund or reserves of cash held by the Fund to meet redemptions or pay expenses. In addition, the Fund's use of a representative sampling approach may cause the Fund to not be as well correlated with the return of the High Yield Index as would be the case if the Fund purchased all of the securities in the High Yield Index in the proportions in which they are represented in the High Yield Index. The Fund is expected to value certain of its investments based on fair value prices. To the extent the Fund calculates its NAV based on fair value prices and the value of the High Yield Index is based on securities' closing prices on local foreign markets (*i.e.*, the value of the High Yield Index is not based on fair value prices), the Fund's ability to track the High Yield Index may be adversely affected.

Replication Management Risk. An investment in the Fund involves risks similar to those of investing in any bond fund, such as market fluctuations caused by such factors as economic and political developments, changes in interest rates and perceived trends in security prices. However, because the Fund is not "actively" managed, unless a specific security is removed from the High Yield Index, the Fund generally would not sell a security because the security's issuer was in financial trouble. Therefore, the Fund's performance could be lower than funds that may actively shift their portfolio assets to take advantage of market opportunities or to lessen the impact of a market decline or a decline in the value of one or more issuers.

Risk of Cash Transactions. Unlike other exchange-traded funds ("ETFs"), the Fund expects to effect its creations and redemptions partially for cash, rather than in-kind securities. As such, investments in Shares may be less tax-efficient than an investment in a conventional ETF.

Premium/Discount Risk. Disruptions to creations and redemptions, the existence of extreme market volatility or potential lack of an active trading market for Shares may result in Shares trading at a significant premium or discount to NAV. If a shareholder purchases Shares at a time when the market price is at a premium to the NAV or sells Shares at a time when the market price is at a discount to the NAV, the shareholder may sustain losses.


Non-Diversified Risk. The Fund is classified as a "non-diversified" investment company under the Investment Company Act of 1940, as amended (the "1940 Act"). Therefore, the Fund may invest a relatively high percentage of its assets in a smaller number of issuers or may invest a larger proportion of its assets in the obligations of a single issuer. As a result, the gains and losses on a single investment may have a greater impact on the Fund's NAV and may make the Fund more volatile than more diversified funds.

Concentration Risk. The Fund's assets may be concentrated in a particular sector or sectors or industry or group of industries to the extent the High Yield Index concentrates in a particular sector or sectors or industry or group of industries. Based on the composition of the High Yield Index as of June 30, 2014, the Fund's assets were concentrated in the industrials and financial services sectors; therefore, the Fund will be subject to the risk that economic, political or other conditions that have a negative effect on those sectors will negatively impact the Fund to a greater extent than if the Fund's assets were invested in a wider variety of sectors or industries.

PERFORMANCE

The bar chart that follows shows how the Fund performed for the last calendar year. The table below the bar chart shows the Fund's average annual returns (before and after taxes). The bar chart and table provide an indication of the risks of investing in the Fund by showing the Fund's performance from year to year and by showing how the Fund's average annual returns for the one year and since inception periods compared with the Fund's benchmark index. All returns assume reinvestment of dividends and distributions. The Fund's past performance (before and after taxes) is not necessarily indicative of how the Fund will perform in the future. Updated performance information is available online at www.marketvectorsetfs.com.

Annual Total Returns (%)—Calendar Years



The year-to-date total return as of June 30, 2014 was 6.21%.

Best Quarter: 4.90% 3Q '13

Worst Quarter: -1.95% 2Q '13

Average Annual Total Returns for the Periods Ended December 31, 2013

The after-tax returns presented in the table below are calculated using the highest historical individual federal marginal income tax rates and do not reflect the impact of state and local taxes. Your actual after-tax returns will depend on your specific tax situation and may differ from those shown below. After-tax returns are not relevant to investors who hold Shares of the Fund through tax-deferred arrangements, such as 401(k) plans or individual retirement accounts.

	Past One Year	Since Inception (4/2/2012)
Market Vectors International High Yield Bond ETF (return before taxes)	7.49%	11.07%
Market Vectors International High Yield Bond ETF (return after taxes on distributions)	4.53%	8.52%
Market Vectors International High Yield Bond ETF (return after taxes on distributions and sale of Fund Shares)	4.17%	7.37%
The BofA Merrill Lynch Global Ex-US Issuers High Yield Constrained Index (reflects no deduction for fees, expenses or taxes)	8.93%	14.38%

PORTFOLIO MANAGEMENT

Investment Adviser. Van Eck Associates Corporation.

Portfolio Managers. The following individuals are jointly and primarily responsible for the day-to-day management of the Fund's portfolio:

Name	Title with Adviser	Date Began Managing the Fund
Michael F. Mazier	Portfolio Manager	April 2012
Francis G. Rodillosso	Portfolio Manager	April 2012

PURCHASE AND SALE OF FUND SHARES

For important information about the purchase and sale of Fund Shares and tax information, please turn to "Summary Information about Purchases and Sales of Fund Shares and Taxes" on page 55 of this Prospectus.

MARKET VECTORS INVESTMENT GRADE FLOATING RATE ETF

SUMMARY INFORMATION

INVESTMENT OBJECTIVE

Market Vectors Investment Grade Floating Rate ETF (the “Fund”) seeks to replicate as closely as possible, before fees and expenses, the price and yield performance of the Market Vectors® US Investment Grade Floating Rate Index (the “Floating Rate Index”).

FUND FEES AND EXPENSES

The following tables describe the fees and expenses that you may pay if you buy and hold shares of the Fund (“Shares”).

Shareholder Fees <i>(fees paid directly from your investment)</i>	None
---	------

Annual Fund Operating Expenses

(expenses that you pay each year as a percentage of the value of your investment)

Management Fee	0.35%
Other Expenses	0.19%
Total Annual Fund Operating Expenses ^(a)	0.54%
Fee Waivers and Expense Reimbursement ^(a)	(0.35)%
Total Annual Fund Operating Expenses After Fee Waiver and Expense Reimbursement ^(a)	0.19%

^(a) Van Eck Associates Corporation (the “Adviser”) has agreed to waive fees and/or pay Fund expenses to the extent necessary to prevent the operating expenses of the Fund (excluding acquired fund fees and expenses, interest expense, offering costs, trading expenses, taxes and extraordinary expenses) from exceeding 0.19% of the Fund’s average daily net assets per year until at least September 1, 2015. During such time, the expense limitation is expected to continue until the Fund’s Board of Trustees acts to discontinue all or a portion of such expense limitation.

Expense Example

This example is intended to help you compare the cost of investing in the Fund with the cost of investing in other funds. This example does not take into account brokerage commissions that you pay when purchasing or selling Shares of the Fund.

The example assumes that you invest \$10,000 in the Fund for the time periods indicated and then redeem all of your Shares at the end of those periods. The example also assumes that your investment has a 5% annual return and that the Fund’s operating expenses remain the same. Although your actual costs may be higher or lower, based on these assumptions, your costs would be:

YEAR	EXPENSES
1	\$ 19
3	\$138
5	\$267
10	\$643

PORTFOLIO TURNOVER

The Fund will pay transaction costs, such as commissions, when it purchases and sells securities (or “turns over” its portfolio). A higher portfolio turnover will cause the Fund to incur additional transaction costs and may result in higher taxes when Fund Shares are held in a taxable account. These costs, which are not reflected in annual fund operating expenses or in the example, may affect the Fund’s performance. During the most recent fiscal year, the Fund’s portfolio turnover rate was 13% of the average value of its portfolio.

PRINCIPAL INVESTMENT STRATEGIES

The Fund normally invests at least 80% of its total assets in securities that comprise the Fund’s benchmark index. The Floating Rate Index is comprised of U.S. dollar-denominated floating rate notes issued by corporate entities or similar commercial entities that are public reporting companies in the United States and rated investment grade by at least one of three rating services: Moody’s Investors Service, Inc. (“Moody’s”), Standard & Poor’s Rating Services (“S&P”) or Fitch International Rating Agency (“Fitch”). Investment grade securities are those rated Baa3 or higher by Moody’s or rated BBB- or higher by S&P or Fitch. The Fund will generally invest a significant portion of its assets in Rule 144A securities. As of June 30, 2014, the Floating Rate Index included 302 notes of 121 issuers and approximately 20% of the Floating Rate Index was comprised of Rule 144A securities. The

Fund's 80% investment policy is non-fundamental and may be changed without shareholder approval upon 60 days' prior written notice to shareholders.

The Fund, using a "passive" or indexing investment approach, attempts to approximate the investment performance of the Floating Rate Index. The Adviser expects that, over time, the correlation between the Fund's performance before fees and expenses and that of the Floating Rate Index will be 95% or better. A figure of 100% would indicate perfect correlation. Because of the practical difficulties and expense of purchasing all of the securities in the Floating Rate Index, the Fund does not purchase all of the securities in the Floating Rate Index. Instead, the Adviser utilizes a "sampling" methodology in seeking to achieve the Fund's objective. As such, the Fund may purchase a subset of the bonds in the Floating Rate Index in an effort to hold a portfolio of bonds with generally the same risk and return characteristics of the Floating Rate Index.

The Fund may concentrate its investments in a particular industry or group of industries to the extent that the Floating Rate Index concentrates in an industry or group of industries. As of June 30, 2014, the Floating Rate Index was concentrated in the financial services and industrials sectors.

PRINCIPAL RISKS OF INVESTING IN THE FUND

Investors in the Fund should be willing to accept a high degree of volatility in the price of the Fund's Shares and the possibility of significant losses. An investment in the Fund involves a substantial degree of risk. An investment in the Fund is not a deposit with a bank and is not insured or guaranteed by the Federal Deposit Insurance Corporation or any other government agency. Therefore, you should consider carefully the following risks before investing in the Fund, each of which could significantly and adversely affect the value of an investment in the Fund.

Credit Risk. Bonds are subject to credit risk. Credit risk refers to the possibility that the issuer of a security will be unable and/or unwilling to make timely interest payments and/or repay the principal on its debt or to otherwise honor its obligations. Bonds are subject to varying degrees of credit risk which may be reflected in credit ratings. There is a possibility that the credit rating of a bond may be downgraded after purchase or the perception of an issuer's credit worthiness may decline, which may adversely affect the value of the security.

Interest Rate Risk. Bonds are also subject to interest rate risk. Interest rate risk refers to fluctuations in the value of a bond resulting from changes in the general level of interest rates. When the general level of interest rates goes up, the prices of most bonds go down. When the general level of interest rates goes down, the prices of most bonds go up. The historically low interest rate environment increases the risk associated with rising interest rates, including the potential for periods of volatility and increased redemptions. The Fund may face a heightened level of interest rate risk, since the U.S. Federal Reserve Board has begun tapering its quantitative easing program and may begin to raise rates. In addition, bonds with longer durations tend to be more sensitive to interest rate changes, usually making them more volatile than bonds with shorter durations.

Risk of Investing in the Financial Services Sector. To the extent that the Floating Rate Index continues to be concentrated in the financial services sector, the Fund will be sensitive to changes in, and its performance will depend to a greater extent on, the overall condition of the financial services sector. Companies in the financial services sector may be subject to extensive government regulation that affects the scope of their activities, the prices they can charge and the amount of capital they must maintain. The profitability of companies in the financial services sector may be adversely affected by increases in interest rates, by loan losses, which usually increase in economic downturns, and by credit rating downgrades. In addition, the financial services sector is undergoing numerous changes, including continuing consolidations, development of new products and structures and changes to its regulatory framework. Furthermore, some companies in the financial services sector perceived as benefitting from government intervention in the past may be subject to future government-imposed restrictions on their businesses or face increased government involvement in their operations. Increased government involvement in the financial services sector, including measures such as taking ownership positions in financial institutions, could result in a dilution of the Fund's investments in financial institutions. Recent developments in the credit markets may cause companies operating in the financial services sector to incur large losses, experience declines in the value of their assets and even cease operations.

Risk of Investing in the Industrials Sector. To the extent that the Floating Rate Index continues to be concentrated in the industrials sector, the Fund will be sensitive to changes in, and its performance will depend to a greater extent on, the overall condition of the industrials sector. Companies in the industrials sector may be adversely affected by changes in government regulation, world events and economic conditions. In addition, companies in the industrials sector may be adversely affected by environmental damages, product liability claims and exchange rates.

Restricted Securities Risk. Rule 144A securities are restricted securities. Restricted securities are securities that are not registered under the Securities Act of 1933, as amended (the "Securities Act"). They may be less liquid and more difficult to value than other investments because such securities may not be readily marketable. The Fund may not be able to sell a restricted security promptly or at a reasonable time or price. Although there may be a substantial institutional market for these securities, it is not possible to predict exactly how the market for such securities will develop or whether it will continue to exist.

A restricted security that was liquid at the time of purchase may subsequently become illiquid and its value may decline as a result. In addition, transaction costs may be higher for restricted securities than for more liquid securities. The Fund may have to bear the expense of registering restricted securities for resale and the risk of substantial delays in effecting the registration.

Market Risk. The prices of the securities in the Fund are subject to the risks associated with investing in bonds, including general economic conditions and sudden and unpredictable drops in value. An investment in the Fund may lose money.

Sampling Risk. The Fund's use of a representative sampling approach will result in its holding a smaller number of securities than are in the Floating Rate Index. As a result, an adverse development respecting an issuer of securities held by the Fund could result in a greater decline in net asset value ("NAV") than would be the case if the Fund held all of the securities in the Floating Rate Index. Conversely, a positive development relating to an issuer of securities in the Floating Rate Index that is not held by the Fund could cause the Fund to underperform the Floating Rate Index. To the extent the assets in the Fund are smaller, these risks will be greater.

Index Tracking Risk. The Fund's return may not match the return of the Floating Rate Index for a number of reasons. For example, the Fund incurs a number of operating expenses not applicable to the Floating Rate Index and incurs costs associated with buying and selling securities, especially when rebalancing the Fund's securities holdings to reflect changes in the composition of the Floating Rate Index and raising cash to meet redemptions or deploying cash in connection with newly created Creation Units (defined herein). The Fund also bears the costs and risks associated with buying and selling securities while such costs are not factored into the return of the Floating Rate Index. The Fund may not be fully invested at times either as a result of cash flows into the Fund or reserves of cash held by the Fund to meet redemptions or pay expenses. In addition, the Fund's use of a representative sampling approach may cause the Fund to not be as well correlated with the return of the Floating Rate Index as would be the case if the Fund purchased all of the securities in the Floating Rate Index in the proportions in which they are represented in the Floating Rate Index. The Fund is expected to value certain of its investments based on fair value prices. To the extent the Fund calculates its NAV based on fair value prices and the value of the Floating Rate Index is based on securities' closing prices (*i.e.*, the value of the Floating Rate Index is not based on fair value prices), the Fund's ability to track the Floating Rate Index may be adversely affected.

Replication Management Risk. An investment in the Fund involves risks similar to those of investing in any bond fund, such as market fluctuations caused by such factors as economic and political developments, changes in interest rates and perceived trends in security prices. However, because the Fund is not "actively" managed, unless a specific security is removed from the Floating Rate Index, the Fund generally would not sell a security because the security's issuer was in financial trouble. Therefore, the Fund's performance could be lower than mutual funds that may actively shift their portfolio assets to take advantage of market opportunities or to lessen the impact of a market decline or a decline in the value of one or more issuers.

Risk of Cash Transactions. Unlike other exchange-traded funds ("ETFs"), the Fund expects to effect its creations and redemptions partially for cash, rather than in-kind securities. As such, investments in Shares may be less tax-efficient than an investment in a conventional ETF.

Premium/Discount Risk. Disruptions to creations and redemptions, the existence of extreme market volatility or potential lack of an active trading market for Shares may result in Shares trading at a significant premium or discount to NAV. If a shareholder purchases Shares at a time when the market price is at a premium to the NAV or sells Shares at a time when the market price is at a discount to the NAV, the shareholder may sustain losses.

Non-Diversified Risk. The Fund is classified as a "non-diversified" investment company under the Investment Company Act of 1940, as amended (the "1940 Act"). Therefore, the Fund may invest a relatively high percentage of its assets in a smaller number of issuers or may invest a larger proportion of its assets in a single issuer. As a result, the gains and losses on a single investment may have a greater impact on the Fund's NAV and may make the Fund more volatile than more diversified funds.


Concentration Risk. The Fund's assets may be concentrated in a particular sector or sectors or industry or group of industries to the extent the Floating Rate Index concentrates in a particular sector or sectors or industry or group of industries. Based on the composition of the Floating Rate Index as of June 30, 2014, the Fund's assets were concentrated in the financial services and industrials sectors; therefore the Fund will be subject to the risk that economic, political or other conditions that have a negative effect on those sectors will negatively impact the Fund to a greater extent than if the Fund's assets were invested in a wider variety of sectors or industries.

PERFORMANCE

The bar chart that follows shows how the Fund performed for the calendar years shown. The table below the bar chart shows the Fund's average annual returns (before and after taxes). The bar chart and table provide an indication of the risks of investing in the Fund by showing the Fund's performance from year to year and by showing how the Fund's average annual returns for the one year and since inception periods compared with the Fund's benchmark index. All returns assume reinvestment of dividends

and distributions. The Fund's past performance (before and after taxes) is not necessarily indicative of how the Fund will perform in the future. Updated performance information is available online at www.marketvectorsetfs.com.

Annual Total Returns (%)—Calendar Years



The year-to-date total return as of June 30, 2014 was 0.62%.

Best Quarter: 3.77% 1Q '12

Worst Quarter: -0.23% 2Q '13

Average Annual Total Returns for the Periods Ended December 31, 2013

The after-tax returns presented in the table below are calculated using the highest historical individual federal marginal income tax rates and do not reflect the impact of state and local taxes. Your actual after-tax returns will depend on your specific tax situation and may differ from those shown below. After-tax returns are not relevant to investors who hold Shares of the Fund through tax-deferred arrangements, such as 401(k) plans or individual retirement accounts.

	Past One Year	Since Inception (4/25/2011)
Market Vectors Investment Grade Floating Rate ETF (return before taxes)	1.65%	1.04%
Market Vectors Investment Grade Floating Rate ETF (return after taxes on distributions)	1.35%	0.73%
Market Vectors Investment Grade Floating Rate ETF (return after taxes on distributions and sale of Fund Shares)	0.93%	0.68%
Market Vectors® US Investment Grade Floating Rate Index (reflects no deduction for fees, expenses or taxes)	1.86%	1.69%

PORTFOLIO MANAGEMENT

Investment Adviser. Van Eck Associates Corporation.

Portfolio Managers. The following individuals are jointly and primarily responsible for the day-to-day management of the Fund's portfolio:

Name	Title with Adviser	Date Began Managing the Fund
Michael F. Mazier	Portfolio Manager	April 2011
Francis G. Rodillo	Portfolio Manager	September 2012

PURCHASE AND SALE OF FUND SHARES

For important information about the purchase and sale of Fund Shares and tax information, please turn to "Summary Information about Purchases and Sales of Fund Shares and Taxes" on page 55 of this Prospectus.

MARKET VECTORS MORTGAGE REIT INCOME ETF

SUMMARY INFORMATION

INVESTMENT OBJECTIVE

Market Vectors Mortgage REIT Income ETF (the “Fund”) seeks to replicate as closely as possible, before fees and expenses, the price and yield performance of the Market Vectors® Global Mortgage REITs Index (the “Mortgage REITs Index”).

FUND FEES AND EXPENSES

The following tables describe the fees and expenses that you may pay if you buy and hold shares of the Fund (“Shares”).

Shareholder Fees <i>(fees paid directly from your investment)</i>	None
---	------

Annual Fund Operating Expenses

(expenses that you pay each year as a percentage of the value of your investment)

Management Fee	0.40%
Other Expenses	<u>0.20%</u>
Total Annual Fund Operating Expenses ^(a)	0.60%
Fee Waivers and Expense Reimbursement ^(a)	<u>(0.19)%</u>
Total Annual Fund Operating Expenses After Fee Waiver and Expense Reimbursement ^(a)	0.41%

^(a) Van Eck Associates Corporation (the “Adviser”) has agreed to waive fees and/or pay Fund expenses to the extent necessary to prevent the operating expenses of the Fund (excluding acquired fund fees and expenses, interest expense, offering costs, trading expenses, taxes and extraordinary expenses) from exceeding 0.40% of the Fund’s average daily net assets per year until at least September 1, 2015. During such time, the expense limitation is expected to continue until the Fund’s Board of Trustees acts to discontinue all or a portion of such expense limitation.

EXPENSE EXAMPLE

This example is intended to help you compare the cost of investing in the Fund with the cost of investing in other funds. This example does not take into account brokerage commissions that you pay when purchasing or selling Shares of the Fund.

The example assumes that you invest \$10,000 in the Fund for the time periods indicated and then redeem all of your Shares at the end of those periods. The example also assumes that your investment has a 5% annual return and that the Fund’s operating expenses remain the same. Although your actual costs may be higher or lower, based on these assumptions, your costs would be:

YEAR	EXPENSES
1	\$ 42
3	\$173
5	\$316
10	\$732

PORTFOLIO TURNOVER

The Fund will pay transaction costs, such as commissions, when it purchases and sells securities (or “turns over” its portfolio). A higher portfolio turnover will cause the Fund to incur additional transaction costs and may result in higher taxes when Fund Shares are held in a taxable account. These costs, which are not reflected in annual fund operating expenses or in the example, may affect the Fund’s performance. During the most recent fiscal year, the Fund’s portfolio turnover rate was 26% of the average value of its portfolio.

PRINCIPAL INVESTMENT STRATEGIES

The Fund normally invests at least 80% of its total assets in securities that comprise the Fund’s benchmark index. While publicly traded U.S. and non-U.S. real estate investment trusts (“REITs”) that derive at least 50% of their revenues (or, where applicable, have at least 50% of their assets) from mortgage-related activity are eligible for inclusion in the Mortgage REITs Index, as of the date of this Prospectus, the Mortgage REITs Index is comprised of stocks of publicly traded U.S. REITs that derive at least 50% of their revenues (or, where applicable, have at least 50% of their assets) from mortgage-related activity. A mortgage REIT makes loans to developers and owners of properties and invests primarily in mortgages and similar real estate interests, and includes

companies or trusts that are primarily engaged in the purchasing or servicing of commercial or residential mortgage loans or mortgage-related securities, which may include mortgage-backed securities issued by private issuers and those issued or guaranteed by U.S. Government agencies, instrumentalities or sponsored entities. The Mortgage REITs Index may include small-capitalization and medium-capitalization companies. As of June 30, 2014, the Mortgage REITs Index included 24 securities of companies with a market capitalization range of \$484.1 million and \$10.8 billion and a weighted average market capitalization of \$4.8 billion. The Fund's 80% investment policy is non-fundamental and may be changed without shareholder approval upon 60 days' prior written notice to shareholders.

The Fund, using a "passive" or indexing investment approach, attempts to approximate the investment performance of the Mortgage REITs Index by investing in a portfolio of securities that generally replicates the Mortgage REITs Index. The Adviser expects that, over time, the correlation between the Fund's performance before fees and expenses and that of the Mortgage REITs Index will be 95% or better. A figure of 100% would indicate perfect correlation.

The Fund may concentrate its investments in a particular industry or group of industries to the extent that the Mortgage REITs Index concentrates in an industry or group of industries. As of June 30, 2014, the Mortgage REITs Index was concentrated in the financial services sector and real estate industry.

PRINCIPAL RISKS OF INVESTING IN THE FUND

Investors in the Fund should be willing to accept a high degree of volatility in the price of the Fund's Shares and the possibility of significant losses. An investment in the Fund involves a substantial degree of risk. An investment in the Fund is not a deposit with a bank and is not insured or guaranteed by the Federal Deposit Insurance Corporation or any other government agency. Therefore, you should consider carefully the following risks before investing in the Fund, each of which could significantly and adversely affect the value of an investment in the Fund.

Risk of Investing in Mortgage REITs. Mortgage REITs are exposed to the risks specific to the real estate market as well as the risks that relate specifically to the way in which mortgage REITs are organized and operated. Mortgage REITs receive principal and interest payments from the owners of the mortgaged properties. Accordingly, mortgage REITs are subject to the credit risk of the borrowers. Credit risk refers to the possibility that the borrower will be unable and/or unwilling to make timely interest payments and/or repay the principal on the loan to a mortgage REIT when due. To the extent that a mortgage REIT invests in mortgage-backed securities offered by private issuers, such as commercial banks, savings and loan institutions, private mortgage insurance companies, mortgage bankers and other secondary market issuers, the mortgage REIT may be subject to additional risks. Timely payment of interest and principal of non-governmental issuers may be supported by various forms of private insurance or guarantees, including individual loan, title, pool and hazard insurance purchased by the issuer. However, there can be no assurance that the private insurers can or will meet their obligations under such policies. Unexpected high rates of default on the mortgages held by a mortgage pool may adversely affect the value of a mortgage-backed security and could result in losses to a mortgage REIT. The risk of such defaults is generally higher in the case of mortgage pools that include subprime mortgages. To the extent that a mortgage REIT's portfolio is exposed to lower-rated, unsecured or subordinated instruments, the risk of loss may increase, which may have a negative impact on the Fund. Mortgage REITs also are subject to the risk that the value of mortgaged properties may be less than the amounts owed on the properties. If a mortgage REIT is required to foreclose on a borrower, the amount recovered in connection with the foreclosure may be less than the amount owed to the mortgage REIT.

Mortgage REITs are subject to significant interest rate risk. Interest rate risk refers to fluctuations in the value of a mortgage REIT's investment in fixed rate obligations resulting from changes in the general level of interest rates. When the general level of interest rates goes up, the value of a mortgage REIT's investment in fixed rate obligations goes down.

Mortgage REITs typically use leverage and many are highly leveraged, which exposes them to leverage risk and the risks generally associated with debt financing. Leverage risk refers to the risk that leverage created from borrowing may impair a mortgage REIT's liquidity, cause it to liquidate positions at an unfavorable time and increase the volatility of the values of securities issued by the mortgage REIT. The use of leverage may not be advantageous to a mortgage REIT. The success of using leverage is dependent on whether the return earned on the investments made using the proceeds of leverage exceed the cost of using leverage. To the extent that a mortgage REIT incurs significant leverage, it may incur substantial losses if its borrowing costs increase. Borrowing costs may increase for any of the following reasons: short-term interest rates increase; the market value of a mortgage REIT's assets decrease; interest rate volatility increases; or the availability of financing in the market decreases. During periods of adverse market conditions, downturns in the economy or deterioration in the conditions of the REIT's mortgage-related assets, the use of leverage may cause a mortgage REIT to lose more money that would have been the case if leverage was not used.

Mortgage REITs are subject to prepayment risk, which is the risk that borrowers may prepay their mortgage loans at faster than expected rates. Prepayment rates generally increase when interest rates fall and decrease when interest rates rise. These faster than expected payments may adversely affect a mortgage REIT's profitability because the mortgage REIT may be forced to

replace investments that have been redeemed or repaid early with other investments having a lower yield. Additionally, rising interest rates may cause the duration of a mortgage REIT's investments to be longer than anticipated and increase such investments' interest rate sensitivity.

REITs are subject to special U.S. federal tax requirements. A REIT's failure to comply with these requirements may negatively affect its performance.

Mortgage REITs may be dependent upon the management skills and may have limited financial resources. Mortgage REITs are generally not diversified and may be subject to heavy cash flow dependency, default by borrowers and self-liquidation. In addition, transactions between mortgage REITs and their affiliates may be subject to conflicts of interest which may adversely affect a mortgage REIT's shareholders.

Equity Securities Risk. The value of the equity securities held by the Fund may fall due to general market and economic conditions, perceptions regarding the markets in which the issuers of securities held by the Fund participate, or factors relating to specific issuers in which the Fund invests. Equity securities are subordinated to preferred securities and debt in a company's capital structure with respect to priority in right to a share of corporate income, and therefore will be subject to greater dividend risk than preferred securities or debt instruments. In addition, while broad market measures of equity securities have historically generated higher average returns than fixed income securities, equity securities have generally also experienced significantly more volatility in those returns, although under certain market conditions fixed income securities may have comparable or greater price volatility.

Risk of Investing in the Financial Services Sector. To the extent that the Mortgage REITs Index continues to be concentrated in the financial services sector, the Fund will be sensitive to changes in, and its performance will depend to a greater extent on, the overall condition of the financial services sector. Companies in the financial services sector may be subject to extensive government regulation that affects the scope of their activities, the prices they can charge and the amount of capital they must maintain. The profitability of companies in the financial services sector may be adversely affected by increases in interest rates, by loan losses, which usually increase in economic downturns, and by credit rating downgrades. In addition, the financial services sector is undergoing numerous changes, including continuing consolidations, development of new products and structures and changes to its regulatory framework. Furthermore, some companies in the financial services sector perceived as benefitting from government intervention in the past may be subject to future government-imposed restrictions on their businesses or face increased government involvement in their operations. Increased government involvement in the financial services sector, including measures such as taking ownership positions in financial institutions, could result in a dilution of the Fund's investments in financial institutions. Recent developments in the credit markets may cause companies operating in the financial services sector to incur large losses, experience declines in the value of their assets and even cease operations.

Risk of Investing in the Real Estate Industry. The Fund invests in companies that invest in real estate, such as mortgage REITs, which subjects the Fund to the risks of owning real estate directly. To the extent that the Mortgage REITs Index continues to be concentrated in the real estate industry, the Fund will be sensitive to changes in, and its performance will depend to a greater extent on, the overall condition of the real estate industry. Real estate is highly sensitive to general and local economic conditions and developments, and characterized by intense competition and periodic overbuilding. Adverse economic, business or political developments affecting real estate could have a major effect on the value of the Fund's investments.

Risk of Investing in Small- and Medium-Capitalization Companies. Small- and medium-capitalization companies may be more volatile and more likely than large-capitalization companies to have narrower product lines, fewer financial resources, less management depth and experience and less competitive strength. Returns on investments in securities of small-capitalization and medium-capitalization companies could trail the returns on investments in securities of large-capitalization companies.

Issuer-Specific Changes Risk. The value of an individual security or particular type of security can be more volatile than the market as a whole and can perform differently from the value of the market as a whole. The value of securities of smaller issuers can be more volatile than that of larger issuers.

Market Risk. The prices of the securities in the Fund are subject to the risk associated with investing in the securities market, including general economic conditions and sudden and unpredictable drops in value. An investment in the Fund may lose money.

Index Tracking Risk. The Fund's return may not match the return of the Mortgage REITs Index for a number of reasons. For example, the Fund incurs a number of operating expenses not applicable to the Mortgage REITs Index and incurs costs associated with buying and selling securities, especially when rebalancing the Fund's securities holdings to reflect changes in the composition of the Mortgage REITs Index. The Fund also bears the costs and risks associated with buying and selling securities while such costs are not factored into the return of the Mortgage REITs Index. In addition, the Fund may not be able to invest in certain securities included in the Mortgage REITs Index, or invest in them in the exact proportions they represent of the Mortgage REITs Index, due to legal restrictions or limitations imposed by the governments of certain countries or a lack of

liquidity on stock exchanges in which such securities trade. The Fund is expected to value certain of its investments based on fair value prices. To the extent the Fund calculates its net asset value (“NAV”) based on fair value prices and the value of the Mortgage REITs Index is based on securities’ closing prices (*i.e.*, the value of the Mortgage REITs Index is not based on fair value prices), the Fund’s ability to track the Mortgage REITs Index may be adversely affected.

Replication Management Risk. An investment in the Fund involves risks similar to those of investing in any fund of equity securities traded on an exchange, such as market fluctuations caused by such factors as economic and political developments, changes in interest rates and perceived trends in security prices. However, because the Fund is not “actively” managed, unless a specific security is removed from the Mortgage REITs Index, the Fund generally would not sell a security because the security’s issuer was in financial trouble. Therefore, the Fund’s performance could be lower than funds that may actively shift their portfolio assets to take advantage of market opportunities or to lessen the impact of a market decline or a decline in the value of one or more issuers.

Premium/Discount Risk. Disruptions to creations and redemptions, the existence of extreme market volatility or potential lack of an active trading market for Shares may result in Shares trading at a significant premium or discount to NAV. If a shareholder purchases Shares at a time when the market price is at a premium to the NAV or sells Shares at a time when the market price is at a discount to the NAV, the shareholder may sustain losses.


Non-Diversified Risk. The Fund is classified as a “non-diversified” investment company under the Investment Company Act of 1940, as amended (the “1940 Act”). Therefore, the Fund may invest a relatively high percentage of its assets in a smaller number of issuers or may invest a larger proportion of its assets in a single company. As a result, the gains and losses on a single investment may have a greater impact on the Fund’s NAV and may make the Fund more volatile than more diversified funds. The Fund may be particularly vulnerable to this risk because the Mortgage REITs Index it seeks to replicate is comprised of securities of a very limited number of companies.

Concentration Risk. The Fund’s assets may be concentrated in a particular sector or sectors or industry or group of industries to the extent the Mortgage REITs Index concentrates in a particular sector or sectors or industry or group of industries. Based on the composition of the Mortgage REITs Index as of June 30, 2014, the Fund’s assets were concentrated in the financial services sector and real estate industry; therefore, the Fund will be subject to the risk that economic, political or other conditions that have a negative effect on that sector or industry will negatively impact the Fund to a greater extent than if the Fund’s assets were invested in a wider variety of sectors or industries.

PERFORMANCE

The bar chart that follows shows how the Fund performed for the calendar years shown. The table below the bar chart shows the Fund’s average annual returns (before and after taxes). The bar chart and table provide an indication of the risks of investing in the Fund by showing the Fund’s performance from year to year and by showing how the Fund’s average annual returns for the one year and since inception periods compared with the Fund’s benchmark index. All returns assume reinvestment of dividends and distributions. The Fund’s past performance (before and after taxes) is not necessarily indicative of how the Fund will perform in the future. Updated performance information is available online at www.marketvectorsetfs.com.

Annual Total Returns (%)—Calendar Years



The year-to-date total return as of June 30, 2014 was 25.10%.

Best Quarter: 22.07% 1Q '13
 Worst Quarter: -14.23% 2Q '13

MARKET VECTORS MORTGAGE REIT INCOME ETF (continued)

Average Annual Total Returns for the Periods Ended December 31, 2013

The after-tax returns presented in the table below are calculated using the highest historical individual federal marginal income tax rates and do not reflect the impact of state and local taxes. Your actual after-tax returns will depend on your specific tax situation and may differ from those shown below. After-tax returns are not relevant to investors who hold Shares of the Fund through tax-deferred arrangements, such as 401(k) plans or individual retirement accounts.

	Past One Year	Since Inception (8/16/2011)
Market Vectors Mortgage REIT Income ETF (return before taxes)	-2.28%	5.31%
Market Vectors Mortgage REIT Income ETF (return after taxes on distributions)	-6.54%	1.36%
Market Vectors Mortgage REIT Income ETF (return after taxes on distributions and sale of Fund Shares)	-0.94%	2.67%
Market Vectors® Global Mortgage REITs Index (reflects no deduction for fees, expenses or taxes, except foreign withholding taxes)	-2.14%	4.55%

PORTFOLIO MANAGEMENT

Investment Adviser. Van Eck Associates Corporation.

Portfolio Managers. The following individuals are jointly and primarily responsible for the day-to-day management of the Fund's portfolio:

Name	Title with Adviser	Date Began Managing the Fund
Hao-Hung (Peter) Liao	Portfolio Manager	August 2011
George Cao	Portfolio Manager	August 2011

PURCHASE AND SALE OF FUND SHARES

For important information about the purchase and sale of Fund Shares and tax information, please turn to "Summary Information about Purchases and Sales of Fund Shares and Taxes" on page 55 of this Prospectus.

SUMMARY INFORMATION

INVESTMENT OBJECTIVE

Market Vectors Preferred Securities ex Financials ETF (the “Fund”) seeks to replicate as closely as possible, before fees and expenses, the price and yield performance of the Wells Fargo® Hybrid and Preferred Securities ex Financials Index (the “Preferred Securities Index”).

FUND FEES AND EXPENSES

The following tables describe the fees and expenses that you may pay if you buy and hold shares of the Fund (“Shares”).

Shareholder Fees <i>(fees paid directly from your investment)</i>	None
---	------

Annual Fund Operating Expenses

(expenses that you pay each year as a percentage of the value of your investment)

Management Fee	0.40%
Other Expenses	<u>0.13%</u>
Total Annual Fund Operating Expenses ^(a)	0.53%
Fee Waivers and Expense Reimbursement ^(a)	<u>(0.13)%</u>
Total Annual Fund Operating Expenses After Fee Waiver and Expense Reimbursement ^(a)	0.40%

^(a) Van Eck Associates Corporation (the “Adviser”) has agreed to waive fees and/or pay Fund expenses to the extent necessary to prevent the operating expenses of the Fund (excluding acquired fund fees and expenses, interest expense, offering costs, trading expenses, taxes and extraordinary expenses) from exceeding 0.40% of the Fund’s average daily net assets per year until at least September 1, 2015. During such time, the expense limitation is expected to continue until the Fund’s Board of Trustees acts to discontinue all or a portion of such expense limitation.

EXPENSE EXAMPLE

This example is intended to help you compare the cost of investing in the Fund with the cost of investing in other funds. This example does not take into account brokerage commissions that you pay when purchasing or selling Shares of the Fund.

The example assumes that you invest \$10,000 in the Fund for the time periods indicated and then redeem all of your Shares at the end of those periods. The example also assumes that your investment has a 5% annual return and that the Fund’s operating expenses remain the same. Although your actual costs may be higher or lower, based on these assumptions, your costs would be:

YEAR	EXPENSES
1	\$ 41
3	\$157
5	\$283
10	\$652

PORTFOLIO TURNOVER

The Fund will pay transaction costs, such as commissions, when it purchases and sells securities (or “turns over” its portfolio). A higher portfolio turnover will cause the Fund to incur additional transaction costs and may result in higher taxes when Fund Shares are held in a taxable account. These costs, which are not reflected in annual fund operating expenses or in the example, may affect the Fund’s performance. During the most recent fiscal year, the Fund’s portfolio turnover rate was 19% of the average value of its portfolio.

PRINCIPAL INVESTMENT STRATEGIES

The Fund normally invests at least 80% of its total assets in securities that comprise the Fund’s benchmark index. The Preferred Securities Index is comprised of convertible or exchangeable and non-convertible preferred securities listed on U.S. exchanges, including securities that, in Wells Fargo & Company’s (the “Index Provider”) judgment, are functionally equivalent to preferred securities including, but not limited to, convertible securities, depositary preferred securities and perpetual subordinated debt, excluding securities with a “financial” industry sector classification (collectively, “Preferred Securities”). Preferred Securities generally pay fixed or variable rate distributions to preferred shareholders and such shareholders have preference over common

shareholders in the payment of distributions and in the event of a liquidation of the issuer's assets, but are junior to most other forms of debt, including senior and subordinated debt. Functionally equivalent securities to Preferred Securities are securities that are issued and trade in similar manner to traditional perpetual preferred securities. Such securities generally have a lower par amount, may allow the issuer to defer interest or dividend payments and are equal to preferred shareholders or the lowest level of subordinated debt in terms of claims to the issuer's assets in the event of liquidation. Preferred Securities issued by real estate investment trusts ("REITs") are not considered to be securities with a "financial" industry sector classification as determined by the Bloomberg Professional® service, and therefore may be included in the Preferred Securities Index. Preferred Securities may be subject to redemption or call provisions and may include those issued by small- and medium-capitalization companies. As of June 30, 2014, the Preferred Securities Index included 86 U.S.-listed securities of 52 issuers. The Fund's 80% investment policy is non-fundamental and may be changed without shareholder approval upon 60 days' prior written notice to shareholders.

The Fund, using a "passive" or indexing investment approach, attempts to approximate the investment performance of the Preferred Securities Index by investing in a portfolio of securities that generally replicates the Preferred Securities Index. The Adviser expects that, over time, the correlation between the Fund's performance before fees and expenses and that of the Preferred Securities Index will be 95% or better. A figure of 100% would indicate perfect correlation.

The Fund may concentrate its investments in a particular industry or group of industries to the extent that the Preferred Securities Index concentrates in an industry or group of industries. As of the date of June 30, 2014, the Preferred Securities Index was concentrated in the real estate industry, and the utilities and telecommunications sectors represented a significant portion of the Preferred Securities Index.

The Preferred Securities Index is sponsored by Wells Fargo & Company, which is not affiliated with or sponsored by the Fund or the Adviser. The Index Provider determines the composition of the Preferred Securities Index and relative weightings of the securities in the Preferred Securities Index, and publishes information regarding the market value of the Preferred Securities Index.

PRINCIPAL RISKS OF INVESTING IN THE FUND

Investors in the Fund should be willing to accept a high degree of volatility in the price of the Fund's Shares and the possibility of significant losses. An investment in the Fund involves a substantial degree of risk. An investment in the Fund is not a deposit with a bank and is not insured or guaranteed by the Federal Deposit Insurance Corporation or any other government agency. Therefore, you should consider carefully the following risks before investing in the Fund, each of which could significantly and adversely affect the value of an investment in the Fund.

Preferred Securities Risk. Preferred Securities are essentially contractual obligations that entail rights to distributions declared by the issuer's board of directors but may permit the issuer to defer or suspend distributions for a certain period of time. If the Fund owns a Preferred Security whose issuer has deferred or suspended distributions, the Fund may be required to account for the distribution that has been deferred or suspended for tax purposes, even though it may not have received this income in cash. Further, Preferred Securities may lose substantial value if distributions are deferred, suspended or not declared. Preferred Securities may also permit the issuer to convert Preferred Securities into the issuer's common stock. Preferred Securities that are convertible to common stock may decline in value if the common stock into which Preferred Securities may be converted declines in value. Preferred Securities are subject to greater credit risk than traditional fixed income securities because the rights of holders of Preferred Securities are subordinated to the rights of the bond and debtholders of an issuer.

Convertible Securities Risk. Convertible securities are subject to risks associated with both fixed income securities and common stocks. Depending on the convertible security's conversion value, the price of a convertible security will be influenced by interest rates (*i.e.*, its price generally will increase when interest rates fall and decrease when interest rates rise) or will tend to fluctuate directly with the price of the equity security into which the security can be converted.

Credit Risk. Preferred Securities are subject to certain risks associated with fixed income securities. Preferred Securities are subject to credit risk. Credit risk refers to the possibility that the issuer of a security will be unable and/or unwilling to make timely distributions of dividends. Preferred Securities are subject to varying degrees of credit risk which may be reflected in credit ratings. There is a possibility that the credit rating of a Preferred Security may be downgraded after purchase or the perception of an issuer's credit worthiness may decline, which may adversely affect the value of the security.

Interest Rate Risk. Preferred Securities are also subject to interest rate risk. Interest rate risk refers to fluctuations in the value of a Preferred Security resulting from changes in the general level of interest rates. When the general level of interest rates goes up, the prices of Preferred Securities may go down. When the general level of interest rates goes down, the prices of Preferred Securities may go up. The historically low interest rate environment increases the risk associated with rising interest rates, including the potential for periods of volatility and increased redemptions. The Fund may face a heightened level of interest rate risk, since the U.S. Federal Reserve Board has begun tapering its quantitative easing program and may begin to raise rates.

Risk of Subordinated Obligations. Payments under some Preferred Securities may be structurally subordinated to all existing and future liabilities and obligations of subsidiaries and associated companies of an issuer of Preferred Securities. Claims of creditors of such subsidiaries and associated companies will have priority as to the assets of such subsidiaries and associated companies over the issuer and the Fund, who seek to enforce Preferred Securities. Certain Preferred Securities do not contain any restrictions on the ability of the subsidiaries of the issuers to incur additional unsecured indebtedness.

Call Risk. The Fund may invest in callable Preferred Securities. If interest rates fall, it is possible that issuers of callable Preferred Securities will “call” (or prepay) their securities before their maturity date. If a call were exercised by the issuer during or following a period of declining interest rates, the Fund is likely to have to replace such called Preferred Security with a lower yielding security. If that were to happen, it would decrease the Fund’s net investment income.

Risk of Investing in REITs. REITs are exposed to the risks specific to the real estate market as well as the risks that relate specifically to the way in which REITs are organized and operated. REITs may be subject to credit risk, interest rate risk, leverage risk and prepayment risk. REITs are subject to special U.S. federal tax requirements. A REIT’s failure to comply with these requirements may negatively affect its performance. REITs may be dependent upon management skills and may have limited financial resources.

Risk of Investing in the Real Estate Industry. Companies in the real estate industry include companies that invest in real estate, such as REITs and real estate management and development companies. To the extent that the Preferred Securities Index continues to be concentrated in the real estate industry, the Fund will be sensitive to changes in, and its performance will depend to a greater extent on, the overall condition of the real estate industry. Real estate is highly sensitive to general and local economic conditions and developments, and characterized by intense competition and periodic overbuilding. Adverse economic, business or political developments affecting real estate could have an effect on the value of the Fund’s investments.

Risk of Investing in the Utilities Sector. To the extent that the utilities sector continues to represent a significant portion of the Preferred Securities Index, the Fund will be sensitive to changes in, and its performance may depend to a greater extent on, the overall condition of the utilities sector. Companies in the utilities sector may be adversely affected by changes in exchange rates, domestic and international competition, difficulty in raising adequate amounts of capital and governmental limitation on rates charged to customers.

Risk of Investing in the Telecommunications Sector. To the extent that the telecommunications sector continues to represent a significant portion of the Preferred Securities Index, the Fund will be sensitive to changes in, and its performance may depend to a greater extent on, the overall condition of the telecommunications sector. Companies in the telecommunications sector may be affected by industry competition, substantial capital requirements, government regulations and obsolescence of telecommunications products and services due to technological advancement.

Market Risk. The prices of the securities in the Fund are subject to the risks associated with investing in the securities market, including general economic conditions and sudden and unpredictable drops in value. An investment in the Fund may lose money.

Risk of Investing in Foreign Securities. Investments in the securities of foreign issuers involve risks beyond those associated with investments in U.S. securities. These additional risks include greater market volatility, the availability of less reliable financial information, higher transactional and custody costs, taxation by foreign governments, decreased market liquidity and political instability. Because many foreign securities markets may be limited in size, the activity of large traders may have an undue influence on the prices of securities that trade in such markets. Because the Fund may invest in securities denominated in foreign currencies and some of the income received by the Fund may be in foreign currency, changes in currency exchange rates may negatively impact the Fund’s return. The risks of investing in emerging market countries are greater than risks associated with investments in foreign developed countries.

Risk of Investing in Small- and Medium-Capitalization Companies. Small- and medium-capitalization companies may be more volatile and more likely than large-capitalization companies to have narrower product lines, fewer financial resources, less management depth and experience and less competitive strength. Returns on investments in securities of small-capitalization and medium-capitalization companies could trail the returns on investments in securities of large-capitalization companies.

Index Tracking Risk. The Fund’s return may not match the return of the Preferred Securities Index for a number of reasons. For example, the Fund incurs a number of operating expenses not applicable to the Preferred Securities Index and incurs costs associated with buying and selling securities, especially when rebalancing the Fund’s securities holdings to reflect changes in the composition of the Preferred Securities Index. The Fund also bears the costs and risks associated with buying and selling securities while such costs are not factored into the return of the Preferred Securities Index. In addition, the Fund may not be able to invest in certain securities included in the Preferred Securities Index, or invest in them in the exact proportions in which they are represented in the Preferred Securities Index, due to legal restrictions or limitations imposed by the governments of certain countries or a lack of liquidity on stock exchanges in which such securities trade. The Fund is expected to value certain of its investments based on fair value prices. To the extent the Fund calculates its net asset value (“NAV”) based on fair value

MARKET VECTORS PREFERRED SECURITIES EX FINANCIALS ETF (continued)

prices and the value of the Preferred Securities Index is based on securities' closing prices on local foreign markets (*i.e.*, the value of the Preferred Securities Index is not based on fair value prices), the Fund's ability to track the Preferred Securities Index may be adversely affected.

Replication Management Risk. An investment in the Fund involves risks similar to those of investing in any fund of equity securities traded on an exchange, such as market fluctuations caused by such factors as economic and political developments, changes in interest rates and perceived trends in security prices. However, because the Fund is not "actively" managed, unless a specific security is removed from the Preferred Securities Index, the Fund generally would not sell a security because the security's issuer was in financial trouble. Therefore, the Fund's performance could be lower than funds that may actively shift their portfolio assets to take advantage of market opportunities or to lessen the impact of a market decline or a decline in the value of one or more issuers.

Premium/Discount Risk. Disruptions to creations and redemptions, the existence of extreme market volatility or potential lack of an active trading market for Shares may result in Shares trading at a significant premium or discount to NAV. If a shareholder purchases Shares at a time when the market price is at a premium to the NAV or sells Shares at a time when the market price is at a discount to the NAV, the shareholder may sustain losses.


Non-Diversified Risk. The Fund is classified as a "non-diversified" investment company under the Investment Company Act of 1940, as amended ("1940 Act"). Therefore, the Fund may invest a relatively high percentage of its assets in a smaller number of issuers or may invest a larger proportion of its assets in a single issuer. As a result, the gains and losses on a single investment may have a greater impact on the Fund's NAV and may make the Fund more volatile than more diversified funds.

Concentration Risk. The Fund's assets may be concentrated in a particular sector or sectors or industry or group of industries to the extent the Preferred Securities Index concentrates in a particular sector or sectors or industry or group of industries. Based on the composition of the Preferred Securities Index as of June 30, 2014, the Fund's assets were concentrated in the real estate industry; therefore, the Fund will be subject to the risk that economic, political or other conditions that have a negative effect on that industry will negatively impact the Fund to a greater extent than if the Fund's assets were invested in a wider variety of sectors or industries.

PERFORMANCE

The bar chart that follows shows how the Fund performed for the last calendar year. The table below the bar chart shows the Fund's average annual returns (before and after taxes). The bar chart and table provide an indication of the risks of investing in the Fund by showing the Fund's performance from year to year and by showing how the Fund's average annual returns for the one year and since inception periods compared with the Fund's benchmark index. All returns assume reinvestment of dividends and distributions. The Fund's past performance (before and after taxes) is not necessarily indicative of how the Fund will perform in the future. Updated performance information is available online at www.marketvectorsetfs.com.

Annual Total Returns (%)—Calendar Years



The year-to-date total return as of June 30, 2014 was 12.82%.

Best Quarter: 1.43% 1Q '13

Worst Quarter: -1.68% 3Q '13

Average Annual Total Returns for the Periods Ended December 31, 2013

The after-tax returns presented in the table below are calculated using the highest historical individual federal marginal income tax rates and do not reflect the impact of state and local taxes. Your actual after-tax returns will depend on your specific tax situation and may differ from those shown below. After-tax returns are not relevant to investors who hold Shares of the Fund through tax-deferred arrangements, such as 401(k) plans or individual retirement accounts.

	Past One Year	Since Inception (7/16/2012)
Market Vectors Preferred Securities ex Financials ETF (return before taxes)	-1.52%	1.48%
Market Vectors Preferred Securities ex Financials ETF (return after taxes on distributions)	-4.11%	-0.79%
Market Vectors Preferred Securities ex Financials ETF (return after taxes on distributions and sale of Fund Shares)	-0.83%	0.20%
Wells Fargo® Hybrid and Preferred Securities ex Financials Index (reflects no deduction for fees, expenses or taxes)	-1.56%	2.02%

PORTFOLIO MANAGEMENT

Investment Adviser. Van Eck Associates Corporation.

Portfolio Managers. The following individuals are jointly and primarily responsible for the day-to-day management of the Fund's portfolio:

Name	Title with Adviser	Date Began Managing the Fund
Hao-Hung (Peter) Liao	Portfolio Manager	July 2012
George Cao	Portfolio Manager	July 2012

PURCHASE AND SALE OF FUND SHARES

For important information about the purchase and sale of Fund Shares and tax information, please turn to "Summary Information about Purchases and Sales of Fund Shares and Taxes" on page 55 of this Prospectus.

MARKET VECTORS RENMINBI BOND ETF

SUMMARY INFORMATION

INVESTMENT OBJECTIVE

Market Vectors Renminbi Bond ETF (the “Fund”) seeks to replicate as closely as possible, before fees and expenses, the price and yield performance of the Market Vectors® Renminbi Bond Index (the “Renminbi Bond Index”).

FUND FEES AND EXPENSES

The following tables describe the fees and expenses that you may pay if you buy and hold shares of the Fund (“Shares”).

Shareholder Fees <i>(fees paid directly from your investment)</i>	None
---	------

Annual Fund Operating Expenses

(expenses that you pay each year as a percentage of the value of your investment)

Management Fee	0.35%
Other Expenses	<u>2.73%</u>
Total Annual Fund Operating Expenses ^(a)	3.08%
Fee Waivers and Expense Reimbursement ^(a)	<u>(2.69)%</u>
Total Annual Fund Operating Expenses After Fee Waiver and Expense Reimbursement ^(a)	0.39%

^(a) Van Eck Associates Corporation (the “Adviser”) has agreed to waive fees and/or pay Fund expenses to the extent necessary to prevent the operating expenses of the Fund (excluding acquired fund fees and expenses, interest expense, offering costs, trading expenses, taxes and extraordinary expenses) from exceeding 0.39% of the Fund’s average daily net assets per year until at least September 1, 2015. During such time, the expense limitation is expected to continue until the Fund’s Board of Trustees acts to discontinue all or a portion of such expense limitation.

EXPENSE EXAMPLE

This example is intended to help you compare the cost of investing in the Fund with the cost of investing in other funds. This example does not take into account brokerage commissions that you pay when purchasing or selling Shares of the Fund.

The example assumes that you invest \$10,000 in the Fund for the time periods indicated and then redeem all of your Shares at the end of those periods. The example also assumes that your investment has a 5% annual return and that the Fund’s operating expenses remain the same. Although your actual costs may be higher or lower, based on these assumptions, your costs would be:

YEAR	EXPENSES
1	\$ 40
3	\$ 697
5	\$1,379
10	\$3,203

PORTFOLIO TURNOVER

The Fund will pay transaction costs, such as commissions, when it purchases and sells securities (or “turns over” its portfolio). A higher portfolio turnover will cause the Fund to incur additional transaction costs and may result in higher taxes when Fund Shares are held in a taxable account. These costs, which are not reflected in annual fund operating expenses or in the example, may affect the Fund’s performance. During the most recent fiscal year, the Fund’s portfolio turnover rate was 31% of the average value of its portfolio.

PRINCIPAL INVESTMENT STRATEGIES

The Fund normally invests at least 80% of its total assets in securities that comprise the Fund’s benchmark index. The Renminbi Bond Index is comprised of fixed-rate, offshore Chinese Renminbi (“RMB”)-denominated bonds that are investable to market participants outside of mainland People’s Republic of China (“China” or the “PRC”) issued by Chinese or non-Chinese corporate, governmental, quasi-governmental or supranational issuers (“RMB Bonds”). RMB Bonds included in the Renminbi Bond Index or the parent company of an RMB Bond issuer must have at least one investment grade rating by one of Moody’s Investors Service, Inc. (“Moody’s”), Standard & Poor’s Rating Services (“S&P”) or Fitch International Rating Agency (“Fitch”) or a local rating agency and must not be rated “below investment grade” by any one of Moody’s, S&P, Fitch or a local rating agency. To be eligible for inclusion in the Renminbi Bond Index, RMB Bonds must have an amount outstanding of greater than or equal to 750 million RMB

and a minimum of six months remaining to maturity. As of June 30, 2014, the Renminbi Bond Index was comprised of 142 bonds from 56 issuers. The Fund's 80% investment policy is non-fundamental and may be changed without shareholder approval upon 60 days' prior written notice to shareholders.

The Fund, using a "passive" or indexing investment approach, attempts to approximate the investment performance of the Renminbi Bond Index. The Adviser expects that, over time, the correlation between the Fund's performance before fees and expenses and that of the Renminbi Bond Index will be 95% or better. A figure of 100% would indicate perfect correlation. Because of the practical difficulties and expense of purchasing all of the securities in the Renminbi Bond Index, the Fund does not purchase all of the securities in the Renminbi Bond Index. Instead, the Adviser utilizes a "sampling" methodology in seeking to achieve the Fund's objective. As such, the Fund may purchase a subset of the bonds in the Renminbi Bond Index in an effort to hold a portfolio of bonds with generally the same risk and return characteristics of the Renminbi Bond Index.

The Fund may concentrate its investments in a particular industry or group of industries to the extent that the Renminbi Bond Index concentrates in an industry or group of industries. As of June 30, 2014, the Renminbi Bond Index was concentrated in the financial services sector, and the industrials sector represented a significant portion of the Renminbi Bond Index.

PRINCIPAL RISKS OF INVESTING IN THE FUND

Investors in the Fund should be willing to accept a high degree of volatility in the price of the Fund's Shares and the possibility of significant losses. An investment in the Fund involves a substantial degree of risk. An investment in the Fund is not a deposit with a bank and is not insured or guaranteed by the Federal Deposit Insurance Corporation or any other government agency. Therefore, you should consider carefully the following risks before investing in the Fund, each of which could significantly and adversely affect the value of an investment in the Fund.

Risk of Investing in China-Related Investments. Investing in RMB Bonds involves additional risks, including, but not limited to: the economy of China differs, often unfavorably, from the U.S. economy in such respects as structure, general development, government involvement, wealth distribution, rate of inflation, growth rate, interest rates, allocation of resources and capital reinvestment, among others; the central government has historically exercised substantial control over virtually every sector of the Chinese economy through administrative regulation and/or state ownership; actions of the Chinese central and local government authorities continue to have a substantial effect on economic conditions in China; the risk of nationalization or expropriation of assets; the risk that the Chinese government may decide not to continue to support economic reform programs; and the risk of increased trade tariffs, embargoes and other trade limitations. In addition, previously the Chinese government has from time to time taken actions that influence the prices at which certain goods may be sold, encourage companies to invest or concentrate in particular industries, induce mergers between companies in certain industries and induce private companies to publicly offer their securities to increase or continue the rate of economic growth, control the rate of inflation or otherwise regulate economic expansion. It may do so in the future as well, potentially having a significant adverse effect on economic conditions in China, the economic prospects for, and the market prices and liquidity of, the RMB Bonds. RMB Bonds only include bonds open to foreign ownership by U.S. investors. Accordingly, RMB Bonds do not include, and the Fund will not invest in, securities traded in mainland China. As a result, returns achieved by non-Chinese investors, such as the Fund, could differ from those available to domestic investors in mainland China. In addition, investment and trading restrictions make it difficult for non-Chinese investors to directly access securities issued by Chinese issuers. These restrictions may impact the availability, liquidity, and pricing of certain RMB-denominated securities, including RMB Bonds. Additionally, the Chinese government maintains strict currency controls and regularly intervenes in the currency market. The Chinese government's actions may not be transparent or predictable. As a result, the value of the RMB and the value of RMB Bonds may change quickly and arbitrarily. Mainland China's legal system is based on statutes enacted by various state bodies dealing with economic matters such as foreign investment, company organization and governance, taxation and trade. These laws are quite recent with published court opinions based on these being limited and non-binding. This makes the interpretation and enforcement of these laws and regulations uncertain. With respect to laws pertaining to bankruptcy proceedings, such laws in mainland China are generally less developed than and different from such laws in the United States. Therefore, bankruptcy proceedings can take more time to resolve than similar proceedings in the United States and results can be unpredictable. These and other factors could have a negative impact on the Fund's performance and increase the volatility of an investment in the Fund.

Renminbi Currency Risk. Emerging markets such as China can experience high rates of inflation, deflation and currency devaluation. The value of the RMB may be subject to a high degree of fluctuation due to, among other things, changes in interest rates, the effects of monetary policies issued by the PRC, the United States, foreign governments, central banks or supranational entities, the imposition of currency controls or other national or global political or economic developments. The Fund invests a significant portion of its assets in investments denominated in RMB and the income received by the Fund will principally be in RMB. The Fund's exposure to the RMB and changes in value of the RMB versus the U.S. dollar may result in reduced returns for the Fund. Moreover, the Fund may incur costs in connection with conversions between U.S. dollars and RMB. The RMB is currently not a freely convertible currency. The Chinese government places strict regulation on the RMB and sets the value of the

RMB to levels dependent on the value of the U.S. dollar, but the Chinese government has been under pressure to manage the currency in a less restrictive fashion so that it is less correlated to the U.S. dollar. The Chinese government's imposition of restrictions on the repatriation of RMB out of mainland China may limit the depth of the offshore RMB market and reduce the liquidity of the Fund's investments. These restrictions may adversely affect the Fund and its investments. The international community has requested that China ease its restrictions on currency exchange, but it is unclear whether the Chinese government will change its policy.

Risk of Limited Availability of RMB Bonds. The quantity of RMB Bonds open to foreign ownership is relatively small resulting in a limited pool of investments for inclusion in the Renminbi Bond Index, and thus the Fund to invest in. In addition, there may be a limited number of bond dealers who trade RMB Bonds. As a result, RMB Bonds may have less liquidity and may have greater volatility than other fixed income securities. This may lead to the Fund being unable to dispose of such bonds promptly or at reasonable prices.

Risk of Change in Regulatory Regime Governing RMB Bonds. RMB Bond issuance in Hong Kong is subject to Hong Kong laws and regulations. The Chinese government currently views Hong Kong as one of the key offshore RMB Bond centers and has established a cooperative relationship with Hong Kong's government to develop the RMB Bond market. There can be no assurance that the Chinese government will continue to encourage issuance of RMB Bonds outside of mainland China and any change in the Chinese government's policy or the regulatory regime governing the issuance of RMB Bonds in Hong Kong may adversely affect the Fund.

Hong Kong Tax Risk. Interest payable on RMB Bonds may be deemed to be profits arising in or derived from Hong Kong from a trade, profession or business carried out in Hong Kong. Sums derived from the sale, disposal or redemption of the RMB Bonds by the Fund may be subject to Hong Kong profits tax where the Fund's dealing in the RMB Bonds is deemed to have carried on a trade, profession or business in Hong Kong and the sum has a Hong Kong source. There is no assurance that the current tax regime will not be changed. Any change of the tax regime could adversely affect the dealings in the RMB Bonds and the value of the Fund's investments.

Risk of Subordinated Obligations. Payments under some RMB Bonds may be structurally subordinated to all existing and future liabilities and obligations of each of the respective subsidiaries and associated companies of an issuer of a RMB Bond. Claims of creditors of such subsidiaries and associated companies will have priority as to the assets of such subsidiaries and associated companies over the issuer and its creditors, including the Fund, who seek to enforce the RMB Bond. Certain RMB Bonds do not contain any restrictions on the ability of the subsidiaries of the issuers to incur additional unsecured indebtedness.

Risk of Investing in the Financial Services Sector. To the extent that the Renminbi Bond Index continues to be concentrated in the financial services sector, the Fund will be sensitive to changes in, and its performance will depend to a greater extent on, the overall condition of the financial services sector. Companies in the financial services sector may be subject to extensive government regulation that affects the scope of their activities, the prices they can charge and the amount of capital they must maintain. The profitability of companies in the financial services sector may be adversely affected by increases in interest rates, by loan losses, which usually increase in economic downturns, and by credit rating downgrades. In addition, the financial services sector is undergoing numerous changes, including continuing consolidations, development of new products and structures and changes to its regulatory framework. Furthermore, some companies in the financial services sector perceived as benefitting from government intervention in the past may be subject to future government-imposed restrictions on their businesses or face increased government involvement in their operations. Increased government involvement in the financial services sector, including measures such as taking ownership positions in financial institutions, could result in a dilution of the Fund's investments in financial institutions. Recent developments in the credit markets may cause companies operating in the financial services sector to incur large losses, experience declines in the value of their assets and even cease operations.

Risk of Investing in the Industrials Sector. To the extent that the industrials sector continues to represent a significant portion of the Renminbi Bond Index, the Fund will be sensitive to changes in, and its performance may depend to a greater extent on, the overall condition of the industrials sector. Companies in the industrials sector may be adversely affected by changes in government regulation, world events and economic conditions. In addition, companies in the industrials sector may be adversely affected by environmental damages, product liability claims and exchange rates.

Chinese Banking Industry Risk. The Chinese banking industry is a highly regulated industry and is subject to laws and regulations touching all aspects of the banking business. The principal regulators include the China Banking Regulatory Commission ("CBRC") and the People's Bank of China ("PBOC"). These regulators are given wide discretion in exercising their authority. The banking regulatory regime in China is currently undergoing significant changes, including changes in laws and regulations, as it moves toward a more transparent regulatory process. Some of these changes may have an adverse impact on the performance of Chinese banks that issued RMB Bonds and thus may adversely affect their capacity to honor their commitments under the RMB Bonds to the holders of such bonds, which may include the Fund.

Credit Risk. Bonds are subject to credit risk. Credit risk refers to the possibility that the issuer of a security will be unable and/or unwilling to make timely interest payments and/or repay the principal on its debt or to otherwise honor its obligations. Bonds are subject to varying degrees of credit risk which may be reflected in credit ratings. There is a possibility that the credit rating of a bond may be downgraded after purchase or the perception of an issuer's credit worthiness may decline, which may adversely affect the value of the security.

Interest Rate Risk. Bonds are also subject to interest rate risk. Interest rate risk refers to fluctuations in the value of a bond resulting from changes in the general level of interest rates. When the general level of interest rates goes up, the prices of most bonds go down. When the general level of interest rates goes down, the prices of most bonds go up. The historically low interest rate environment increases the risk associated with rising interest rates, including the potential for periods of volatility and increased redemptions. The Fund may face a heightened level of interest rate risk, since the U.S. Federal Reserve Board has begun tapering its quantitative easing program and may begin to raise rates, which may indirectly affect the value of RMB Bonds. In addition, bonds with longer durations tend to be more sensitive to interest rate changes, usually making them more volatile than bonds with shorter durations.

Sovereign Bond Risk. Investments in sovereign bonds involves special risks not present in corporate bonds. The governmental authority that controls the repayment of the bonds may be unable or unwilling to make interest payments and/or repay the principal on its bond or to otherwise honor its obligations. If an issuer of sovereign bonds defaults on payments of principal and/or interest, the Fund may have limited recourse against the issuer. During periods of economic uncertainty, the market prices of sovereign bonds, and the Fund's net asset value ("NAV"), may be more volatile than prices of corporate bonds, which may result in losses.

Risk of Investing in Foreign Securities. RMB Bonds generally are issued by foreign issuers. Investments in the securities of foreign issuers involve risks beyond those associated with investments in U.S. securities. These additional risks include greater market volatility, the availability of less reliable financial information, higher transactional and custody costs, taxation by foreign governments, decreased market liquidity and political instability. Because many foreign securities markets may be limited in size, the activity of large traders may have an undue influence on the prices of securities that trade in such markets. The risks of investing in emerging market countries are greater than risks associated with investments in foreign developed countries.

Risk of Investing in Emerging Market Issuers. The countries in which the Fund will generally invest are considered to be emerging markets. Investments in securities of emerging market issuers are exposed to a number of risks that may make these investments volatile in price or difficult to trade. Political risks may include unstable governments, nationalization, restrictions on foreign ownership, laws that prevent investors from getting their money out of a country and legal systems that do not protect property rights as well as the laws of the United States. Market risks may include economies that concentrate in only a few industries, securities issues that are held by only a few investors, liquidity issues and limited trading capacity in local exchanges and the possibility that markets or issues may be manipulated by foreign nationals who have inside information.

Market Risk. The prices of the securities in the Fund are subject to the risk associated with investing in bonds, including general economic conditions and sudden and unpredictable drops in value. An investment in the Fund may lose money.

Sampling Risk. The Fund's use of a representative sampling approach will result in its holding a smaller number of securities than are in the Renminbi Bond Index. As a result, an adverse development respecting an issuer of securities held by the Fund could result in a greater decline in NAV than would be the case if the Fund held all of the securities in the Renminbi Bond Index. Conversely, a positive development relating to an issuer of securities in the Renminbi Bond Index that is not held by the Fund could cause the Fund to underperform the Renminbi Bond Index. To the extent the assets in the Fund are smaller, these risks will be greater.

Risk of Cash Transactions. Unlike other exchange-traded funds ("ETFs"), the Fund expects to effect its creations and redemptions principally for cash, rather than in-kind securities. As such, investments in Shares may be less tax-efficient than an investment in a conventional ETF.

Index Tracking Risk. The Fund's return may not match the return of the Renminbi Bond Index for a number of reasons. For example, the Fund incurs a number of operating expenses not applicable to the Renminbi Bond Index and incurs costs associated with buying and selling securities, especially when rebalancing the Fund's securities holdings to reflect changes in the composition of the Renminbi Bond Index and raising cash to meet redemptions or deploying cash in connection with newly created Creation Units (defined herein). The Fund also bears the costs and risks associated with buying and selling securities while such costs are not factored into the return of the Renminbi Bond Index. The Fund may not be fully invested at times either as a result of cash flows into the Fund or reserves of cash held by the Fund to meet redemptions or pay expenses. In addition, the Fund's use of a representative sampling approach may cause the Fund to not be as well correlated with the return of the Renminbi Bond Index as would be the case if the Fund purchased all of the securities in the Renminbi Bond Index in the proportions in which they are represented in the Renminbi Bond Index. The Fund is expected to value certain of its investments based on fair value prices. To the extent the Fund calculates its NAV based on fair value prices and the value of the Renminbi

MARKET VECTORS RENMINBI BOND ETF (continued)

Bond Index is based on securities' closing prices on local foreign markets (*i.e.*, the value of the Renminbi Bond Index is not based on fair value prices), the Fund's ability to track the Renminbi Bond Index may be adversely affected.

Replication Management Risk. An investment in the Fund involves risks similar to those of investing in any bond fund, such as market fluctuations caused by such factors as economic and political developments, changes in interest rates and perceived trends in security prices. However, because the Fund is not "actively" managed, unless a specific security is removed from the Renminbi Bond Index, the Fund generally would not sell a security because the security's issuer was in financial trouble. Therefore, the Fund's performance could be lower than funds that may actively shift their portfolio assets to take advantage of market opportunities or to lessen the impact of a market decline or a decline in the value of one or more issuers.

Premium/Discount Risk. Disruptions to creations and redemptions, the existence of extreme market volatility or potential lack of an active trading market for Shares may result in Shares trading at a significant premium or discount to NAV. If a shareholder purchases Shares at a time when the market price is at a premium to the NAV or sells Shares at a time when the market price is at a discount to the NAV, the shareholder may sustain losses.


Non-Diversified Risk. The Fund is classified as a "non-diversified" investment company under the Investment Company Act of 1940, as amended (the "1940 Act"). Therefore, the Fund may invest a relatively high percentage of its assets in a smaller number of issuers or may invest a larger proportion of its assets in a single company. As a result, the gains and losses on a single investment may have a greater impact on the Fund's NAV and may make the Fund more volatile than more diversified funds.

Concentration Risk. The Fund's assets may be concentrated in a particular sector or sectors or industry or group of industries to the extent the Renminbi Bond Index concentrates in a particular sector or sectors or industry or group of industries. Based on the composition of the Renminbi Bond Index as of June 30, 2014, the Fund's assets were concentrated in the financial services sector; therefore, the Fund will be subject to the risk that economic, political or other conditions that have a negative effect on that sector will negatively impact the Fund to a greater extent than if the Fund's assets were invested in a wider variety of sectors or industries.

PERFORMANCE

The bar chart that follows shows how the Fund performed for the calendar years shown. The table below the bar chart shows the Fund's average annual returns (before and after taxes). The bar chart and table provide an indication of the risks of investing in the Fund by showing the Fund's performance from year to year and by showing how the Fund's average annual returns for the one year and since inception periods compared with the Fund's benchmark index. All returns assume reinvestment of dividends and distributions. The Fund's past performance (before and after taxes) is not necessarily indicative of how the Fund will perform in the future. Updated performance information is available online at www.marketvectorsetfs.com.

Annual Total Returns (%)—Calendar Years



The year-to-date total return as of June 30, 2014 was -0.77%.

Best Quarter: 2.09% 3Q '13

Worst Quarter: -0.27% 2Q '13

Average Annual Total Returns for the Periods Ended December 31, 2013

The after-tax returns presented in the table below are calculated using the highest historical individual federal marginal income tax rates and do not reflect the impact of state and local taxes. Your actual after-tax returns will depend on your specific tax situation and may differ from those shown below. After-tax returns are not relevant to investors who hold Shares of the Fund through tax-deferred arrangements, such as 401(k) plans or individual retirement accounts.

	Past One Year	Since Inception (10/11/2011)
Market Vectors Renminbi Bond ETF (return before taxes)	5.30%	5.12%
Market Vectors Renminbi Bond ETF (return after taxes on distributions)	3.83%	4.10%
Market Vectors Renminbi Bond ETF (return after taxes on distributions and sale of Fund Shares)	2.98%	3.50%
Market Vectors® Renminbi Bond Index (reflects no deduction for fees, expenses or taxes)	6.09%	5.61%

PORTFOLIO MANAGEMENT

Investment Adviser. Van Eck Associates Corporation.

Portfolio Managers. The following individuals are jointly and primarily responsible for the day-to-day management of the Fund's portfolio:

Name	Title with Adviser	Date Began Managing the Fund
Michael F. Mazier	Portfolio Manager	October 2011
Francis G. Rodillo	Portfolio Manager	September 2012

PURCHASE AND SALE OF FUND SHARES

For important information about the purchase and sale of Fund Shares and tax information, please turn to "Summary Information about Purchases and Sales of Fund Shares and Taxes" on page 55 of this Prospectus.

MARKET VECTORS TREASURY-HEDGED HIGH YIELD BOND ETF

SUMMARY INFORMATION

INVESTMENT OBJECTIVE

Market Vectors Treasury-Hedged High Yield Bond ETF (the “Fund”) seeks to replicate as closely as possible, before fees and expenses, the price and yield performance of the Market Vectors® US Treasury-Hedged High Yield Bond Index (the “Treasury-Hedged High Yield Bond Index”).

FUND FEES AND EXPENSES

The following tables describe the fees and expenses that you may pay if you buy and hold shares of the Fund (“Shares”).

Shareholder Fees (<i>fees paid directly from your investment</i>)	None
---	------

Annual Fund Operating Expenses

(*expenses that you pay each year as a percentage of the value of your investment*)

Management Fee	0.45%
Other Expenses	1.33%
Interest on Securities Sold Short & Cost to Borrow ^(a)	<u>0.00%</u>
Total Annual Fund Operating Expenses ^(b)	1.78%
Fee Waivers and Expense Reimbursement ^(b)	<u>(1.28)%</u>
Total Annual Fund Operating Expenses After Fee Waiver and Expense Reimbursement ^(b)	0.50%

^(a) The “Interest on Securities Sold Short & Cost to Borrow” line item has been restated to reflect current fees. The Fund enters into short positions on futures contracts on U.S. Treasury notes, rather than engaging in short sale transactions directly in the notes, in order to gain exposure to the Short Portfolio (defined below) of the Treasury-Hedged High Yield Bond Index.

^(b) Van Eck Associates Corporation (the “Adviser”) has agreed to waive fees and/or pay Fund expenses to the extent necessary to prevent the operating expenses of the Fund (excluding acquired fund fees and expenses, interest expense, offering costs, trading expenses, taxes and extraordinary expenses) from exceeding 0.50% of the Fund’s average daily net assets per year until at least September 1, 2015. During such time, the expense limitation is expected to continue until the Fund’s Board of Trustees acts to discontinue all or a portion of such expense limitation.

EXPENSE EXAMPLE

This example is intended to help you compare the cost of investing in the Fund with the cost of investing in other funds. This example does not take into account brokerage commissions that you pay when purchasing or selling Shares of the Fund.

The example assumes that you invest \$10,000 in the Fund for the time periods indicated and then redeem all of your Shares at the end of those periods. The example also assumes that your investment has a 5% annual return and that the Fund’s operating expenses remain the same. Although your actual costs may be higher or lower, based on these assumptions, your costs would be:

YEAR	EXPENSES
1	\$ 51
3	\$ 435
5	\$ 844
10	\$1,989

PORTFOLIO TURNOVER

The Fund will pay transaction costs, such as commissions, when it purchases and sells securities (or “turns over” its portfolio). A higher portfolio turnover will cause the Fund to incur additional transaction costs and may result in higher taxes when Fund Shares are held in a taxable account. These costs, which are not reflected in annual fund operating expenses or in the example, may affect the Fund’s performance. During the most recent fiscal year, the Fund’s portfolio turnover rate was 41% of the average value of its portfolio.

PRINCIPAL INVESTMENT STRATEGIES

The Fund normally invests at least 80% of its total assets in securities that comprise the Fund’s benchmark index. The Treasury-Hedged High Yield Bond Index was designed to provide exposure to below investment grade corporate bonds, denominated in U.S. dollars, and, through the use of U.S. Treasury notes, to hedge against rising interest rates. The Treasury-Hedged High Yield Bond Index seeks to hedge interest rate sensitivity by holding short positions on U.S. Treasury notes. The “Long Portfolio” of the

Treasury-Hedged High Yield Bond Index includes corporate bonds that must have a below investment grade rating (based on ratings from Moody's Investors Service, Inc. ("Moody's"), Standard & Poor's Rating Services ("S&P") and Fitch International Rating Agency ("Fitch")). The Treasury-Hedged High Yield Bond Index includes bonds, including callable bonds, issued by issuers incorporated in the United States. The "Short Portfolio" of the Treasury-Hedged High Yield Bond Index includes a short position on the cheapest-to-deliver five-year U.S. Treasury note determined monthly as of the most recent Index rebalance date. The Fund gains exposure to short positions on U.S. Treasury notes by entering into short positions on futures contracts. A portion of the Fund's portfolio will be invested in high-quality money market and short-term securities, including but not limited to, U.S. Government securities, repurchase agreements, cash or cash equivalents. These investments will serve as collateral for the Fund's investments in futures contracts. The Short Portfolio and Long Portfolio of the Treasury-Hedged High Yield Bond Index are rebalanced on a monthly basis to where the dollar amount of the short exposure is equivalent to the dollar amount of the Long Portfolio's high yield bond positions. As of June 30, 2014, the Treasury-Hedged High Yield Bond Index included 789 below investment grade bonds of 414 issuers, and approximately 27% of the Treasury-Hedged High Yield Bond Index was comprised of Rule 144A securities. The Fund's 80% investment policy is non-fundamental and may be changed without shareholder approval upon 60 days' prior written notice to shareholders.

The Fund, using a "passive" or indexing investment approach, attempts to approximate the investment performance of the Treasury-Hedged High Yield Bond Index. The Adviser expects that, over time, the correlation between the Fund's performance before fees and expenses and that of the Treasury-Hedged High Yield Bond Index will be 95% or better. A figure of 100% would indicate perfect correlation. Because of the practical difficulties and expense of purchasing all of the securities in the Long Portfolio of the Treasury-Hedged High Yield Bond Index and selling short all of the short positions in Treasury notes in the Short Portfolio of the Treasury-Hedged High Yield Bond Index to the same extent as the Treasury-Hedged High Yield Bond Index, the Fund does not purchase all or otherwise transact in all of the securities in the Treasury-Hedged High Yield Bond Index. Instead, the Adviser utilizes a "sampling" methodology in seeking to achieve the Fund's objective. As such, the Fund may purchase a subset of the bonds represented in the Long Portfolio of the Treasury-Hedged High Yield Bond Index or short futures contracts on Treasury notes that may or may not be represented in the Short Portfolio of the Treasury-Hedged High Yield Bond Index, which the Adviser believes will help the Fund track the Short Portfolio.

The Fund may concentrate its investments in a particular industry or group of industries to the extent that the Treasury-Hedged High Yield Bond Index concentrates in an industry or group of industries. As of June 30, 2014, the Treasury-Hedged High Yield Bond Index was concentrated in the industrials sector, and the financial services sector represented a significant portion of the Treasury-Hedged High Yield Bond Index.

PRINCIPAL RISKS OF INVESTING IN THE FUND

Investors in the Fund should be willing to accept a high degree of volatility in the price of the Fund's Shares and the possibility of significant losses. An investment in the Fund involves a substantial degree of risk. An investment in the Fund is not a deposit with a bank and is not insured or guaranteed by the Federal Deposit Insurance Corporation or any other government agency. Therefore, you should consider carefully the following risks before investing in the Fund, each of which could significantly and adversely affect the value of an investment in the Fund.

High Yield Securities Risk. Securities rated below investment grade are commonly referred to as high yield securities or "junk bonds." Junk bonds are often issued by issuers that are restructuring, are smaller or less creditworthy, or are more highly indebted than other issuers. Junk bonds are subject to greater risk of loss of income and principal than higher rated securities and are considered speculative. The prices of junk bonds are likely to be more sensitive to adverse economic changes or individual issuer developments than higher rated securities. During an economic downturn or substantial period of rising interest rates, junk bond issuers may experience financial stress that would adversely affect their ability to service their principal and interest payment obligations, to meet their projected business goals or to obtain additional financing. In the event of a default, the Fund may incur additional expenses to seek recovery. The secondary market for securities that are junk bonds may be less liquid than the markets for higher quality securities and, as such, may have an adverse effect on the market prices of and the Fund's ability to arrive at a fair value for certain securities. The illiquidity of the market also could make it difficult for the Fund to sell certain securities in connection with a rebalancing of the Treasury-Hedged High Yield Bond Index. In addition, periods of economic uncertainty and change may result in an increased volatility of market prices of high yield securities and a corresponding volatility in the Fund's net asset value ("NAV").

Credit Risk. Bonds are subject to credit risk. Credit risk refers to the possibility that the issuer of a security will be unable and/or unwilling to make timely interest payments and/or repay the principal on its debt or to otherwise honor its obligations. Bonds are subject to varying degrees of credit risk which may be reflected in credit ratings. There is a possibility that the credit rating of a bond may be downgraded after purchase or the perception of an issuer's credit worthiness may decline, which may adversely affect the value of the security.

Interest Rate Risk. Bonds are also subject to interest rate risk. Interest rate risk refers to fluctuations in the value of a bond resulting from changes in the general level of interest rates. When the general level of interest rates goes up, the prices of most bonds go down. When the general level of interest rates goes down, the prices of most bonds go up. The historically low interest rate environment increases the risk associated with rising interest rates, including the potential for periods of volatility and increased redemptions. The Fund may face a heightened level of interest rate risk, since the U.S. Federal Reserve Board has begun tapering its quantitative easing program and may begin to raise rates. In addition, bonds with longer durations tend to be more sensitive to interest rate changes, usually making them more volatile than bonds with shorter durations.

Risk of Investing in Futures. The Fund enters into short positions on futures contracts on U.S. Treasury notes to gain exposure to the Short Portfolio. Futures contracts generally provide for the future sale by one party and purchase by another party of a specified instrument, index or commodity at a specified future time and at a specified price. The value of a futures contract tends to increase and decrease in tandem with the value of the underlying instrument. The prices of futures can be highly volatile, using futures can lower total return, can create investment leverage, and the potential loss from futures can exceed the Fund's initial investment in such contracts. Futures contracts involve the risk of mispricing or improper valuation and the risk that changes in the value of a futures contract may not correlate perfectly with the underlying indicator. Even a well-conceived futures transaction may be unsuccessful due to market events. There is also the risk of loss by the Fund of margin deposits in the event of bankruptcy of a broker with whom the Fund has an open position in the futures contract. A liquid secondary market may not always exist for the Fund's futures contract positions at any time.

Short Sales Risk. Short sales are transactions in which the Fund sells a security or instrument that it does not own. The Fund may incur a loss as a result of a short sale if the price of the security or instrument increases between the date of the short sale and the date on which the Fund replaces the security or instrument sold short. The Fund may also pay transaction costs and borrowing fees in connection with short sales.

Hedging Risk. The Treasury-Hedged High Yield Bond Index is designed to hedge against the price sensitivity of the below investment grade corporate bonds included in the Treasury-Hedged High Yield Bond Index to increases in interest rates. The Fund's Short Portfolio does not reduce credit risk. The Fund's Short Portfolio will not eliminate interest rate risk, and the value of the Fund's shares may decline if interest rates increase. The Fund's Short Portfolio will also result in foregone losses if interest rates decline. A risk of hedging is the imperfect correlation between price movement of securities or instruments sold short and the price movement of the Fund's investments. In addition, there may be significant differences between the below-investment grade corporate bond market and Treasury securities or futures markets that could result in the Fund's short positions performing ineffectively, exacerbating losses or causing greater tracking error. The degree of imperfection of correlation depends on circumstances such as variations in speculative market demand for securities or instruments, including technical influences and differences between the bonds being hedged and the securities or instruments available for trading.

Restricted Securities Risk. Rule 144A securities are restricted securities. Restricted securities are securities that are not registered under the Securities Act of 1933, as amended (the "Securities Act"). They may be less liquid and more difficult to value than other investments because such securities may not be readily marketable. The Fund may not be able to sell a restricted security promptly or at a reasonable time or price. Although there may be a substantial institutional market for these securities, it is not possible to predict exactly how the market for such securities will develop or whether it will continue to exist. A restricted security that was liquid at the time of purchase may subsequently become illiquid and its value may decline as a result. In addition, transaction costs may be higher for restricted securities than for more liquid securities. The Fund may have to bear the expense of registering restricted securities for resale and the risk of substantial delays in effecting the registration.

Market Risk. The prices of the securities or instruments in the Fund are subject to the risks associated with investing in bonds, including general economic conditions and sudden and unpredictable drops in value. An investment in the Fund may lose money.

Call Risk. The Fund may invest in callable bonds. If interest rates fall, it is possible that issuers of callable securities will "call" (or prepay) their bonds before their maturity date. If a call were exercised by the issuer during or following a period of declining interest rates, the Fund is likely to have to replace such called security with a lower yielding security. If that were to happen, it would decrease the Fund's net investment income.

Risk of Investing in the Industrials Sector. To the extent that the Treasury-Hedged High Yield Bond Index continues to be concentrated in the industrials sector, the Fund will be sensitive to changes in, and its performance will depend to a greater extent on, the overall condition of the industrials sector. Companies in the industrials sector may be adversely affected by changes in government regulation, world events and economic conditions. In addition, companies in the industrials sector may be adversely affected by environmental damages, product liability claims and exchange rates.

Risk of Investing in the Financial Services Sector. To the extent that the financial services sector continues to represent a significant portion of the Treasury-Hedged High Yield Bond Index, the Fund will be sensitive to changes in, and its performance may depend to a greater extent on, the overall condition of the financial services sector. Companies in the financial services sector may be subject to extensive government regulation that affects the scope of their activities, the prices they can charge

and the amount of capital they must maintain. The profitability of companies in the financial services sector may be adversely affected by increases in interest rates and by loan losses, which usually increase in economic downturns, and by credit rating downgrades. In addition, the financial services sector is undergoing numerous changes, including continuing consolidations, development of new products and structures and changes to its regulatory framework. Furthermore, some companies in the financial services sector perceived as benefitting from government intervention in the past may be subject to future government-imposed restrictions on their businesses or face increased government involvement in their operations. Increased government involvement in the financial services sector, including measures such as taking ownership positions in financial institutions, could result in a dilution of the Fund's investments in financial institutions. Recent developments in the credit markets may cause companies operating in the financial services sector to incur large losses, experience declines in the value of their assets and even cease operations.

Sampling Risk. The Fund's use of a representative sampling approach will result in its holding (or gaining exposure to short) a smaller number of securities or investments than are in (or sold short by) the Treasury-Hedged High Yield Bond Index. As a result, an adverse development respecting an issuer of securities held by the Fund could result in a greater decline in NAV than would be the case if the Fund held all of the securities in the Long Portfolio of the Treasury-Hedged High Yield Bond Index, or a greater increase in NAV than would be the case if the Fund gained exposure to all of the short positions in Treasury notes in the Short Portfolio of the Treasury-Hedged High Yield Bond Index. Conversely, a positive development relating to an issuer of securities in the Long Portfolio of the Treasury-Hedged High Yield Bond Index that is not held by the Fund could cause the Fund to underperform the Treasury-Hedged High Yield Bond Index, or outperform the Treasury-Hedged High Yield Bond Index in the case of a short position in the Short Portfolio of the Treasury-Hedged High Yield Bond Index that is not held by the Fund. To the extent the assets in the Fund are smaller, these risks will be greater.

Index Tracking Risk. The Fund's return may not match the return of the Treasury-Hedged High Yield Bond Index for a number of reasons. For example, the Fund incurs a number of operating expenses not applicable to the Treasury-Hedged High Yield Bond Index and incurs costs associated with buying and selling securities or other instruments, especially when rebalancing the Fund's holdings to reflect changes in the composition of the Treasury-Hedged High Yield Bond Index and raising cash to meet redemptions or deploying cash in connection with newly created Creation Units (defined herein). The Fund may not be fully invested at times either as a result of cash flows into the Fund or reserves of cash held by the Fund to meet redemptions or pay expenses. The Fund may also hold cash or cash equivalents to serve as collateral for the Fund's investments in futures contracts. In addition, the Fund's use of a representative sampling approach may cause the Fund to not be as well correlated with the return of the Treasury-Hedged High Yield Bond Index as would be the case if the Fund purchased all of the securities in the Long Portfolio of the Treasury-Hedged High Yield Bond Index or gained exposure to all of the short positions in Treasury notes in the Short Portfolio of the Treasury-Hedged High Yield Bond Index to the same extent as the Treasury-Hedged High Yield Bond Index. The Fund is expected to value certain of its investments based on fair value prices. To the extent the Fund calculates its NAV based on fair value prices and the value of the Treasury-Hedged High Yield Bond Index is based on securities' closing prices (*i.e.*, the value of the Treasury-Hedged High Yield Bond Index is not based on fair value prices), the Fund's ability to track the Treasury-Hedged High Yield Bond Index may be adversely affected. In addition, the Fund bears the costs and risks associated with buying, selling and entering into short positions on futures contracts on Treasury notes while such costs and risks are not factored into the return of the Treasury-Hedged High Yield Bond Index.

Replication Management Risk. An investment in the Fund involves risks similar to those of investing in any bond fund, such as market fluctuations caused by such factors as economic and political developments, changes in interest rates and perceived trends in security prices. However, because the Fund is not "actively" managed, unless a specific security is removed from the Treasury-Hedged High Yield Bond Index, the Fund generally would not sell a security because the security's issuer was in financial trouble. Therefore, the Fund's performance could be lower than funds that may actively shift their portfolio assets to take advantage of market opportunities or to lessen the impact of a market decline or a decline in the value of one or more issuers.

Premium/Discount Risk. Disruptions to creations and redemptions, the existence of extreme market volatility or potential lack of an active trading market for Shares may result in Shares trading at a significant premium or discount to NAV. If a shareholder purchases Shares at a time when the market price is at a premium to the NAV or sells Shares at a time when the market price is at a discount to the NAV, the shareholder may sustain losses.

Risk of Cash Transactions. Unlike other exchange-traded funds ("ETFs"), the Fund expects to effect its creations and redemptions partially for cash. As such, investments in Shares may be less tax-efficient than an investment in a conventional ETF.

Non-Diversified Risk. The Fund is classified as a "non-diversified" investment company under the Investment Company Act of 1940, as amended ("1940 Act"). Therefore, the Fund may invest a relatively high percentage of its assets in a smaller number of issuers or may invest a larger proportion of its assets in obligations of a single issuer. As a result, the gains and losses on a single investment may have a greater impact on the Fund's NAV and may make the Fund more volatile than more diversified funds.

MARKET VECTORS TREASURY-HEDGED HIGH YIELD BOND ETF (continued)

Concentration Risk. The Fund's assets may be concentrated in a particular sector or sectors or industry or group of industries to the extent the Treasury-Hedged High Yield Bond Index concentrates in a particular sector or sectors or industry or group of industries. Based on the composition of the Treasury-Hedged High Yield Bond Index as of June 30, 2014, the Fund's assets were concentrated in the industrials sector; therefore, the Fund will be subject to the risk that economic, political or other conditions that have a negative effect on that sector will negatively impact the Fund to a greater extent than if the Fund's assets were invested in a wider variety of sectors or industries.

PERFORMANCE

The Fund commenced operations on March 21, 2013 and therefore does not have a performance history for a full calendar year. The Fund's financial performance for the Fund's first fiscal period is included in the "Financial Highlights" section of the Prospectus. Visit www.marketvectorsetfs.com for current performance figures.

PORTFOLIO MANAGEMENT

Investment Adviser. Van Eck Associates Corporation.

Portfolio Managers. The following individuals are primarily and jointly responsible for the day-to-day management of the Fund's portfolio:

Name	Title with Adviser	Date Began Managing the Fund
Michael F. Mazier	Portfolio Manager	March 2013
Francis G. Rodillo	Portfolio Manager	March 2013

PURCHASE AND SALE OF FUND SHARES

For important information about the purchase and sale of Fund Shares and tax information, please turn to "Summary Information about Purchases and Sales of Fund Shares And Taxes" on page 55 of this Prospectus.

PURCHASE AND SALE OF FUND SHARES

The Funds issue and redeem Shares at NAV only in a large specified number of Shares, each called a “Creation Unit,” or multiples thereof. A Creation Unit consists of 50,000 Shares (with respect to Market Vectors BDC Income ETF, Market Vectors Emerging Markets Aggregate Bond ETF, Market Vectors Mortgage REIT Income ETF and Market Vectors Preferred Securities ex Financials ETF), 100,000 Shares (with respect to Market Vectors Investment Grade Floating Rate ETF and Market Vectors Renminbi Bond ETF) or 200,000 Shares (for each other Fund).

Individual Shares of a Fund may only be purchased and sold in secondary market transactions through brokers. Shares of the Funds are listed on NYSE Arca, Inc. (“NYSE Arca”) and because Shares trade at market prices rather than NAV, Shares of the Funds may trade at a price greater than or less than NAV.

TAX INFORMATION

Each Fund’s distributions are taxable and will generally be taxed as ordinary income or capital gains.

PRINCIPAL INVESTMENT STRATEGIES

Each Fund, except for Market Vectors BDC Income ETF, Market Vectors Mortgage REIT Income ETF and Market Vectors Preferred Securities ex Financials ETF, uses a sampling approach in seeking to achieve its investment objective. Sampling means that the Adviser uses quantitative analysis to select a representative sample of securities that the Adviser believes collectively have an investment profile similar to the underlying Index. The Adviser seeks to select securities that will have, in the aggregate, investment characteristics (such as return variability, duration, maturity or credit ratings and yield) and liquidity measures similar to those of a Fund's Index. The quantity of holdings in a Fund will be based on a number of factors, including asset size of such Fund. The Adviser generally expects a Fund to hold (in the case of Market Vectors Treasury-Hedged High Yield Bond ETF, hold, sell or sell short) less than the total number of securities (or positions in the case of Market Vectors Treasury-Hedged High Yield Bond ETF) in its Index, but reserves the right to hold as many securities as it believes necessary to achieve the Fund's investment objective. In addition, from time to time, securities are added to or removed from the applicable Index. Each Fund may sell securities that are represented in its Index, or purchase securities that are not yet represented in its Index, in anticipation of their removal from or addition to such Index. Further, the Adviser may choose to underweight or overweight securities, purchase or sell securities not in an Index, or utilize various combinations of other available investment techniques, in seeking to track a Fund's Index.

The Adviser anticipates that, generally, Market Vectors BDC Income ETF, Market Vectors Mortgage REIT Income ETF and Market Vectors Preferred Securities ex Financials ETF, will hold all of the securities that comprise each Fund's respective Index in proportion to their weightings in such Index. However, under various circumstances, it may not be possible or practicable to purchase all of those securities in those weightings. In these circumstances, Market Vectors BDC Income ETF, Market Vectors Mortgage REIT Income ETF and Market Vectors Preferred Securities ex Financials ETF may purchase a sample of securities in its Index. There also may be instances in which the Adviser may choose to underweight or overweight a security in a Fund's Index, purchase securities not in the Fund's Index that the Adviser believes are appropriate to substitute for certain securities in such Index or utilize various combinations of other available investment techniques in seeking to replicate as closely as possible, before fees and expenses, the price and yield performance of the Fund's Index. Market Vectors BDC Income ETF, Market Vectors Mortgage REIT Income ETF and Market Vectors Preferred Securities ex Financials ETF may sell securities that are represented in their Index in anticipation of their removal from the their respective Index or purchase securities not represented in their Index in anticipation of their addition to the their respective Index. Market Vectors BDC Income ETF, Market Vectors Mortgage REIT Income ETF and Market Vectors Preferred Securities ex Financials ETF may also, in order to comply with the tax diversification requirements of the Internal Revenue Code of 1986, as amended (the "Internal Revenue Code"), temporarily invest in securities not included in its Index that are expected to be highly correlated with the securities included in its Index.

ADDITIONAL INVESTMENT STRATEGIES

Each Fund may invest in securities not included in its respective Index, money market instruments, including repurchase agreements or other funds which invest exclusively in money market instruments, convertible securities, structured notes (notes on which the amount of principal repayment and interest payments are based on the movement of one or more specified factors, such as the movement of a particular stock or stock index and certain derivatives, which the Adviser believes will help a Fund track its Index. Convertible securities and depositary receipts not included in a Fund's Index may be used by a Fund in seeking performance that corresponds to its respective Index, and in managing cash flows, and may count towards compliance with the Fund's 80% policy. Each Fund may also invest, to the extent permitted by the 1940 Act, or, in the case of Market Vectors BDC Income ETF, the Exemptive Relief, in other affiliated and unaffiliated funds, such as open-end or closed-end management investment companies, including other ETFs. A Fund will not, however, invest in money market instruments as part of a temporary defensive strategy to protect against potential securities market declines.

An authorized participant (*i.e.*, a person eligible to place orders with the Distributor (defined below) to create or redeem Creation Units of a Fund) that is not a "qualified institutional buyer," as such term is defined under Rule 144A of the Securities Act of 1933, as amended ("Securities Act"), will not be able to receive, as part of a redemption, restricted securities eligible for resale under Rule 144A.

BORROWING MONEY

Each Fund may borrow money from a bank up to a limit of one-third of the market value of its assets. To the extent that a Fund borrows money, it will be leveraged; at such times, the Fund will appreciate or depreciate in value more rapidly than its benchmark Index.

FUNDAMENTAL AND NON-FUNDAMENTAL POLICIES

Each Fund's investment objective and each of its other investment policies are non-fundamental policies that may be changed by the Board of Trustees without shareholder approval, except as noted in this Prospectus or the Statement of Additional Information ("SAI") under the section entitled "Investment Policies and Restrictions—Investment Restrictions."

LENDING PORTFOLIO SECURITIES

Each Fund may lend its portfolio securities to brokers, dealers and other financial institutions desiring to borrow securities to complete transactions and for other purposes. In connection with such loans, a Fund receives liquid collateral equal to at least 102% of the value of the portfolio securities being loaned. This collateral is marked-to-market on a daily basis. Although a Fund will receive collateral in connection with all loans of its securities holdings, the Fund would be exposed to a risk of loss should a borrower fail to return the borrowed securities (e.g., the Fund would have to buy replacement securities and the loaned securities may have appreciated beyond the value of the collateral held by the Fund) or become insolvent. A Fund may pay fees to the party arranging the loan of securities. In addition, a Fund will bear the risk of loss of any cash collateral that it invests.

RISKS OF INVESTING IN THE FUNDS

The following section provides additional information regarding the principal risks identified under “Principal Risks of Investing in the Fund” in each Fund’s “Summary Information” section followed by additional risk information. The risks listed below are applicable to each Fund unless otherwise noted.

Investors in a Fund should be willing to accept a high degree of volatility in the price of the Fund’s Shares and the possibility of significant losses. An investment in a Fund involves a substantial degree of risk. An investment in a Fund is not a deposit with a bank and is not insured or guaranteed by the Federal Deposit Insurance Corporation or any other government agency. Therefore, you should consider carefully the following risks before investing in a Fund, each of which could significantly and adversely affect the value of an investment in a Fund.

Credit Risk. (All Funds except Market Vectors BDC Income ETF and Market Vectors Mortgage REIT Income ETF.) Debt securities, such as bonds, and Preferred Securities are subject to credit risk. Credit risk refers to the possibility that the issuer of a security will be unable and/or unwilling to make timely interest payments and/or repay the principal on its debt or to otherwise honor its obligations. Debt securities and Preferred Securities are subject to varying degrees of credit risk which may be reflected in credit ratings. There is a possibility that the credit rating of a debt security or a Preferred Security may be downgraded after purchase or the perception of an issuer’s credit worthiness may decline, which may adversely affect the value of the security.

Interest Rate Risk. (All Funds except Market Vectors BDC Income ETF and Market Vectors Mortgage REIT Income ETF.) Debt securities, such as bonds, and Preferred Securities are also subject to interest rate risk. Interest rate risk refers to fluctuations in the value of a security resulting from changes in the general level of interest rates. When the general level of interest rates goes up, the prices of most debt securities and certain Preferred Securities go down. When the general level of interest rates goes down, the prices of most debt securities go up. The historically low interest rate environment increases the risk associated with rising interest rates, including the potential for periods of volatility and increased redemptions. The Fund may face a heightened level of interest rate risk, since the U.S. Federal Reserve Board has begun tapering its quantitative easing program and may begin to raise rates. In addition, bonds with longer durations tend to be more sensitive to interest rate changes, usually making them more volatile than bonds with shorter durations.

High Yield Securities Risk. (Market Vectors Emerging Markets Aggregate Bond ETF, Market Vectors Emerging Markets High Yield Bond ETF, Market Vectors Emerging Markets Local Currency Bond ETF, Market Vectors Fallen Angel High Yield Bond ETF, Market Vectors International High Yield Bond ETF and Market Vectors Treasury-Hedged High Yield Bond ETF only.) Securities rated below investment grade are commonly referred to as high yield securities or “junk bonds.” Junk bonds are often issued by issuers that are restructuring, are smaller or less creditworthy, or are more highly indebted than other issuers. Junk bonds are subject to greater risk of loss of income and principal than higher rated securities and are considered speculative. The prices of junk bonds are likely to be more sensitive to adverse economic changes or individual issuer developments than higher rated securities. During an economic downturn or substantial period of rising interest rates, junk bond issuers may experience financial stress that would adversely affect their ability to service their principal and interest payment obligations, to meet their projected business goals or to obtain additional financing. In the event of a default, a Fund may incur additional expenses to seek recovery. The secondary market for securities that are junk bonds may be less liquid than the markets for higher quality securities and, as such, may have an adverse effect on the market prices of and a Fund’s ability to arrive at a fair value for certain securities. The illiquidity of the market also could make it difficult for a Fund to sell certain securities in connection with a rebalancing of its respective Index. In addition, periods of economic uncertainty and change may result in an increased volatility of market prices of high yield securities and a corresponding volatility in the Fund’s NAV.

Restricted Securities Risk. (Market Vectors Emerging Markets High Yield Bond ETF, Market Vectors Fallen Angel High Yield Bond ETF, Market Vectors International High Yield Bond ETF, Market Vectors Investment Grade Floating Rate ETF and Market Vectors Treasury-Hedged High Yield Bond ETF only.) Rule 144A securities are restricted securities. Restricted securities are securities that are not registered under the Securities Act. They may be less liquid and more difficult to value than other investments because such securities may not be readily marketable. A Fund may not be able to sell a restricted security promptly or at a reasonable time or price. Although there may be a substantial institutional market for these securities, it is not possible to predict exactly how the market for such securities will develop or whether it will continue to exist. A restricted security that was liquid at the

time of purchase may subsequently become illiquid and its value may decline as a result. Restricted securities that are deemed illiquid will count towards a Fund's 15% limitation on illiquid securities. In addition, transaction costs may be higher for restricted securities than for more liquid securities. A Fund may have to bear the expense of registering restricted securities for resale and the risk of substantial delays in effecting the registration.

Risk of Investing in the Financial Services Sector. (All Funds except Market Vectors Emerging Markets Local Currency Bond ETF and Market Vectors Preferred Securities ex Financials ETF.) To the extent that the financial services sector continues to represent at least a significant portion of each Fund's respective Index, a Fund will be sensitive to changes in, and its performance may depend to a greater extent on, the overall condition of the financial services sector. Companies in the financial services sector may be subject to extensive government regulation that affects the scope of their activities, the prices they can charge and the amount of capital they must maintain. The profitability of companies in the financial services sector may be adversely affected by increases in interest rates, by loan losses, which usually increase in economic downturns, and by credit rating downgrades. In addition, the financial services sector is undergoing numerous changes, including continuing consolidations, development of new products and structures and changes to its regulatory framework. Furthermore, some companies in the financial services sector perceived as benefitting from government intervention in the past may be subject to future government-imposed restrictions on their businesses or face increased government involvement in their operations. Increased government involvement in the financial services sector, including measures such as taking ownership positions in financial institutions, could result in a dilution of the Fund's investments in financial institutions. Recent developments in the credit markets may cause companies operating in the financial services sector to incur large losses, experience declines in the value of their assets and even cease operations.

Risk of Investing in the Industrials Sector. (Market Vectors Emerging Markets Aggregate Bond ETF, Market Vectors Emerging Markets High Yield Bond ETF, Market Vectors Fallen Angel High Yield Bond ETF, Market Vectors International High Yield Bond ETF, Market Vectors Investment Grade Floating Rate ETF, Market Vectors Renminbi Bond ETF and Market Vectors Treasury-Hedged High Yield Bond ETF only.) To the extent that the industrials sector continues to represent at least a significant portion of each Fund's respective Index, a Fund will be sensitive to changes in, and its performance may depend to a greater extent on, the overall condition of the industrials sector. Companies in the industrials sector may be adversely affected by changes in government regulation, world events and economic conditions. In addition, companies in the industrials sector may be adversely affected by environmental damages, product liability claims and exchange rates. The stock prices of companies in the industrials sector are affected by supply and demand both for their specific product or service and for industrial sector products in general. The products of manufacturing companies may face product obsolescence due to rapid technological developments and frequent introduction of new products. In addition, the industrials sector may also be adversely affected by changes or trends in commodity prices, which may be influenced or characterized by unpredictable factors.

Risk of Investing in Mortgage REITs. (Market Vectors Mortgage REIT Income ETF only.) Mortgage REITs are exposed to the risks specific to the real estate market as well as the risks that relate specifically to the way in which mortgage REITs are organized and operated. Mortgage REITs receive principal and interest payments from the owners of the mortgaged properties. Accordingly, mortgage REITs are exposed to the credit risk of the borrowers. Credit risk refers to the possibility that the borrower will be unable and/or unwilling to make timely interest payments and/or repay the principal on the loan to the mortgage REIT when they are due. Mortgage REITs are also subject to risks of delinquency and foreclosure and risks of loss. In the event of any default of a mortgage loan, the mortgage REIT bears the risk of loss of principal to the extent of any deficiency between the value of the collateral and the principal and accrued interest of the loan.

A mortgage REIT may invest in mortgage-backed securities issued or guaranteed by Fannie Mae, Freddie Mac or the Federal Home Loan Banks, which are not backed by the full faith and credit of the United States. Because these securities are not backed by the full faith and credit of the United States, there is a risk that the U.S. Government will not provide financial support to these agencies if it is not obligated to do so. The maximum potential liability of such entities may greatly exceed their current resources, and it is possible that they will not be able to meet their obligations in the future. Concerns about Freddie Mac's and Fannie Mae's solvency during the volatility and disruption that impacted the capital and credit markets during late 2008 and into 2009 led to Freddie Mac and Fannie Mae being placed under the conservatorship of the Federal Housing Finance Agency ("FHFA") and receiving a capital infusion from the U.S. Treasury. The value of the mortgage-backed securities issued or guaranteed by Freddie Mac or Fannie Mae held by a mortgage REIT may be affected by future actions taken by the FHFA, the U.S. Treasury or the U.S. Government with respect to these entities and market perceptions. In addition, the financial services sector is undergoing numerous changes, including continuing consolidations, development of new products and structures and changes to its regulatory framework. Furthermore, increased government involvement in the financial services sector, including measures such as mortgage loan modification and refinance programs, could affect the value of a mortgage REIT's investments. The Dodd Frank Wall Street Reform and Consumer Protection Act (the "Dodd-Frank Act") imposes significant regulatory restrictions on the origination of residential mortgage loans and will impact the formation of new issuances of mortgage-backed securities. While the full impact of the Dodd-Frank Act and the role of the Consumer Financial Protection Bureau cannot be assessed until all implementing regulations are released, the Dodd-Frank Act's extensive requirements may have a significant

effect on the financial markets, and may affect the availability or terms of financing or terms of mortgage-backed securities, both of which may have an adverse effect on the value of a mortgage REIT's investments. Recent developments in the credit markets may cause companies operating in the financial services sector to incur large losses, experience declines in the value of their assets and even cease operations.

To the extent that a mortgage REIT invests in mortgage-backed securities offered by private issuers, such as commercial banks, savings and loan institutions, private mortgage insurance companies, mortgage bankers and other secondary market issuers, the mortgage REIT may be subject to additional risks. Timely payment of interest and principal of non-governmental issuers may be supported by various forms of private insurance or guarantees, including individual loan, title, pool and hazard insurance purchased by the issuer. However, there can be no assurance that the private insurers can or will meet their obligations under such policies. Unexpected high rates of default on the mortgages held by a mortgage pool may adversely affect the value of a mortgage-backed security and could result in losses to a mortgage REIT. The risk of such defaults is generally higher in the case of mortgage pools that include subprime mortgages. To the extent that a mortgage REIT's portfolio is exposed to lower-rated, unsecured or subordinated instruments, the risk of loss may increase, which may have a negative impact on the Fund. Mortgage REITs also are subject to the risk that the value of mortgaged properties may be less than the amounts owed on the properties. If a mortgage REIT is required to foreclose on a borrower, the amount recovered in connection with the foreclosure may be less than the amount owed to the mortgage REIT.

Mortgage REITs are subject to significant interest rate risk. Interest rate risk refers to fluctuations in the value of a mortgage REIT's investment in fixed rate obligations resulting from changes in the general level of interest rates. When the general level of interest rates goes up, the value of a mortgage REIT's investment in fixed rate obligations goes down. In addition, rising interest rates generally reduce the demand for consumer credit, including mortgage loans, due to the higher cost of borrowing. This could cause the value of a mortgage REIT's investments to decline. A mortgage REIT's investment in adjustable rate obligations may react differently to interest rate changes than an investment in fixed rate obligations. As interest rates on adjustable rate mortgage loans are reset periodically, yields on a REIT's investment in such loans will gradually align themselves to reflect changes in market interest rates, causing the value of such investments to fluctuate less dramatically in response to interest rate fluctuations than would investments in fixed rate obligations.

Mortgage REITs typically use leverage and many are highly leveraged, which exposes them to leverage risk and the risks generally associated with debt financing. Leverage risk refers to the risk that leverage created from borrowing may impair a mortgage REIT's liquidity, cause it to liquidate positions at an unfavorable time, reduce dividends paid by the mortgage REIT and increase the volatility of the values of securities issued by the mortgage REIT. The use of leverage may not be advantageous to a mortgage REIT. The success of using leverage is dependent on whether the return earned on the investments made using the proceeds of leverage exceed the cost of using leverage. To the extent that a mortgage REIT incurs significant leverage, it may incur substantial losses if its borrowing costs increase. Borrowing costs may increase for any of the following reasons: short-term interest rates increase; the market value of a mortgage REIT's assets decreases; interest rate volatility increases; or the availability of financing in the market decreases. During periods of adverse market conditions, downturns in the economy or deterioration in the conditions of the REIT's mortgage-related assets the use of leverage may cause a mortgage REIT to lose more money than would have been the case if leverage was not used. To the extent that a mortgage REIT uses significant leverage, it may incur substantial losses if its borrowing costs increase.

Mortgage REITs are subject to prepayment risk, which is the risk that borrowers may prepay their mortgage loans at faster than expected rates. Prepayment rates generally increase when interest rates fall and decrease when interest rates rise. These faster than expected payments may adversely affect a mortgage REIT's profitability. Prepayments can also occur when borrowers default on their mortgages and the mortgages are prepaid from the proceeds of a foreclosure sale of the property, or when borrowers sell the property and use the sale proceeds to prepay the mortgage as part of a physical relocation. Prepayment rates may be affected by conditions in the housing and financial markets, increasing defaults on residential mortgage loans, general economic conditions and the relative interest rates on loans.

REITs are subject to special U.S. federal tax requirements. Unlike corporations, REITs do not have to pay income taxes if they meet certain requirements set forth in the Internal Revenue Code of 1986, as amended (the "Internal Revenue Code"). To qualify, a REIT must distribute at least 90% of its taxable income to its shareholders and receive at least 75% of that income from rents, mortgages and sales of property. A REIT's failure to comply with these requirements may subject it to U.S. federal income taxation. This may adversely affect the REIT's performance as well as the Fund's performance.

Mortgage REITs may be dependent upon the management skills of a few individuals and may have limited financial resources. The managers of mortgage REITs may employ hedging strategies designed to mitigate certain risks, including interest rate risk. Poorly designed strategies or improperly executed transactions could significantly increase the mortgage REIT's risk and lead to material losses. Mortgage REITs are generally not diversified and may be subject to heavy cash flow dependency, default by borrowers

and self-liquidation. In addition, transactions between mortgage REITs and their affiliates may be subject to conflicts of interest which may adversely affect a mortgage REIT's shareholders.

Risk of Investing in REITs. (Market Vectors Preferred Securities ex Financials ETF only.) REITs are exposed to the risks specific to the real estate market as well as the risks that relate specifically to the way in which REITs are organized and operated. REITs may be subject to credit risk, interest rate risk, leverage risk and prepayment risk. REITs are subject to special U.S. federal tax requirements. A REIT's failure to comply with these requirements may negatively affect its performance. REITs may be dependent upon management skills and may have limited financial resources

Risk of Investing in the Real Estate Industry. (Market Vectors Mortgage REIT Income ETF and Market Vectors Preferred Securities ex Financials ETF only.) Companies in the real estate industry include companies that invest in real estate, such as REITs and real estate management and development companies. To the extent that the real estate industry continues to represent at least a significant portion of each Fund's respective Index, a Fund will be sensitive to changes in, and its performance may depend to a greater extent on, the overall condition of the real estate industry. Companies that invest in real estate are subject to the risks of owning real estate directly as well as to risks that relate specifically to the way that such companies operate, including management risk (such companies are dependent upon the management skills of a few key individuals and may have limited financial resources). Adverse economic, business or political developments affecting real estate could have a major effect on the values of a Fund's investments. Investing in real estate is subject to such risks as decreases in real estate values, overbuilding, increased competition and other risks related to local or general economic conditions, increases in operating costs and property taxes, changes in zoning laws, casualty or condemnation losses, possible environmental liabilities, regulatory limitations on rent, possible lack of availability of mortgage financing, fluctuations in rental income and extended vacancies of properties. Certain real estate securities have a relatively small market capitalization, which may tend to increase the volatility of the market price of these securities. Real estate securities have limited diversification and are, therefore, subject to risks inherent in operating and financing a limited number of projects. Real estate securities are also subject to heavy cash flow dependency and defaults by borrowers.

Risk of Investing in the Utilities Sector. (Market Vectors Preferred Securities ex Financials ETF only.) To the extent that the utilities sector continues to represent a significant portion of the Preferred Securities Index, the Fund will be sensitive to changes in, and its performance may depend to a greater extent on, the overall condition of the utilities sector. Issuers in the utilities sector are subject to a variety of factors that may adversely affect their business or operations, including high interest costs in connection with capital construction and improvement programs, difficulty in raising capital in adequate amounts on reasonable terms in periods of high inflation and unsettled capital markets, and the effects of effects of economic slowdowns and surplus capacity. Companies in the utilities sector are subject to extensive regulation, including governmental regulation of rates charged to customers, and may face difficulty in obtaining regulatory approval of new technologies. The effects of a U.S. national energy policy and lengthy delays and greatly increased costs and other problems associated with the design, construction, licensing, regulation and operation of nuclear facilities for electric generation, including, among other considerations, the problems associated with the use of radioactive materials and the disposal of radioactive wastes, may adversely affect companies in the utilities sector. Certain companies in the utilities sector may be inexperienced and may suffer potential losses resulting from a developing deregulatory environment. Technological innovations may render existing plants, equipment or products obsolete. Companies in the utilities sector may face increased competition from other providers of utility services. The potential impact of terrorist activities on companies in the utilities sector and its customers and the impact of natural or man-made disasters may adversely affect the utilities sector. Issuers in the utilities sector also may be subject to regulation by various governmental authorities and may be affected by the imposition of special tariffs and changes in tax laws, regulatory policies and accounting standards.

Risk of Investing in the Telecommunications Sector. (Market Vectors Preferred Securities ex Financials ETF only.) To the extent that the telecommunications sector continues to represent a significant portion of the Preferred Securities Index, the Fund will be sensitive to changes in, and its performance may depend to a greater extent on, the overall condition of the telecommunications sector. Companies in the telecommunications sector may be affected by industry competition, substantial capital requirements, government regulations and obsolescence of telecommunications products and services due to technological advancement.

Sampling Risk. (All Funds except Market Vectors BDC Income ETF, Market Vectors Mortgage REIT Income ETF, Market Vectors Preferred Securities ex Financials ETF and Market Vectors Treasury-Hedged High Yield Bond ETF.) A Fund's use of a representative sampling approach will result in its holding a smaller number of securities than are in its respective Index. As a result, an adverse development respecting an issuer of securities held by a Fund could result in a greater decline in NAV than would be the case if the Fund held all of the securities in its Index. Conversely, a positive development relating to an issuer of securities in an Index that is not held by the Fund could cause the Fund to underperform its respective Index. To the extent the assets in a Fund are smaller, these risks will be greater.

Sampling Risk. (Market Vectors Treasury-Hedged High Yield Bond ETF only). The Fund's use of a representative sampling approach will result in its holding (or selling short) a smaller number of securities or instruments than are in (or sold short by) the Treasury-Hedged High Yield Bond Index. As a result, an adverse development respecting an issuer of securities held by the Fund could result in a greater decline in NAV than would be the case if the Fund held all of the securities in the Long Portfolio of the Treasury-Hedged High Yield Bond Index, or a greater increase in NAV than would be the case if the Fund gained exposure to all of the short positions in Treasury notes in the Short Portfolio of the Treasury-Hedged High Yield Bond Index. Conversely, a positive development relating to an issuer of securities in the Long Portfolio of the Treasury-Hedged High Yield Bond Index that is not held by the Fund could cause the Fund to underperform the Treasury-Hedged High Yield Bond Index, or outperform the Treasury-Hedged High Yield Bond Index in the case of a short position in the Short Portfolio of the Treasury-Hedged High Yield Bond Index that is not held by the Fund. To the extent the assets in the Fund are smaller, these risks will be greater.

Call Risk. (All Funds except Market Vectors BDC Income ETF, Market Vectors Emerging Markets Local Currency Bond ETF, Market Vectors Investment Grade Floating Rate ETF, Market Vectors Mortgage REIT Income ETF and Market Vectors Renminbi Bond ETF.) A Fund may invest in callable securities. If interest rates fall, it is possible that issuers of callable securities will "call" (or prepay) their securities before their maturity date. If a call were exercised by the issuer during or following a period of declining interest rates, a Fund is likely to have to replace such called security with a lower yielding security. If that were to happen, it would decrease a Fund's net investment income.

Market Risk. The prices of securities in each Fund are subject to the risks associated with investing in securities markets including general economic conditions and sudden and unpredictable drops in value. Overall securities values could decline generally or could underperform other investments. An investment in a Fund may lose money.

Risk of Investing in Foreign Securities. (Market Vectors Emerging Markets Aggregate Bond ETF, Market Vectors Emerging Markets High Yield Bond ETF, Market Vectors Emerging Markets Local Currency Bond ETF, Market Vectors Fallen Angel High Yield Bond ETF, Market Vectors International High Yield Bond ETF, Market Vectors Preferred Securities ex Financials ETF and Market Vectors Renminbi Bond ETF only.) Investments in the securities of foreign issuers involve risks beyond those associated with investments in U.S. securities. These additional risks include greater market volatility, the availability of less reliable financial information, higher transactional and custody costs, taxation by foreign governments, decreased market liquidity and political instability. Because many foreign securities markets may be limited in size, the activity of large traders may have an undue influence on the prices of securities that trade in such markets. Certain foreign markets that have historically been considered relatively stable may become volatile in response to changed conditions or new developments. Increased interconnectivity of world economies and financial markets increases the possibility that adverse developments and conditions in one country or region will affect the stability of economies and financial markets in other countries or regions. Because certain Funds may invest in securities denominated in foreign currencies and some of the income received by these Funds may be in foreign currency, changes in currency exchange rates may negatively impact the Fund's return. The risks of investing in emerging market countries are greater than risks associated with investments in foreign developed countries. Foreign issuers are often subject to less stringent requirements regarding accounting, auditing, financial reporting and record keeping than are U.S. issuers, and therefore, not all material information may be available or reliable. Securities exchanges or foreign governments may adopt rules or regulations that may negatively impact a Fund's ability to invest in foreign securities or may prevent the Fund from repatriating its investments.

Also, certain issuers located in foreign countries in which a Fund invests may operate in, or have dealings with, countries subject to sanctions and/or embargoes imposed by the U.S. Government and the United Nations and/or countries identified by the U.S. Government as state sponsors of terrorism. As a result, an issuer may sustain damage to its reputation if it is identified as an issuer which operates in, or has dealings with, such countries. Each Fund, as an investor in such issuers, will be indirectly subject to those risks.

Foreign Currency Risk. (Market Vectors Emerging Markets Aggregate Bond ETF, Market Vectors Emerging Markets Local Currency Bond ETF and Market Vectors International High Yield Bond ETF only.) Because some or all of a Fund's assets will be invested in bonds denominated in foreign currencies, the income received by the Fund from these investments may be in foreign currencies. A Fund's exposure to foreign currencies and changes in the value of foreign currencies versus the U.S. dollar may result in reduced returns for the Fund. Moreover, a Fund may incur costs in connection with conversions between U.S. dollars and foreign currencies.

Several factors may affect the price of Euros and the British pound sterling, including the debt level and trade deficit of the EMU and the United Kingdom, inflation and interest rates of the EMU and the United Kingdom and investors' expectations concerning inflation and interest rates and global or regional political, economic or financial events and situations. The European financial markets have recently experienced volatility and adverse trends due to economic downturns or concerns about rising government debt levels of certain European countries, each of which may require external assistance to meet its obligations and run the risk of default on its debt, possible bail-out by the rest of the EU or debt restructuring. Assistance given to an EU member state may

be dependent on a country's implementation of reforms, including austerity measures, in order to curb the risk of default on its debt, and a failure to implement these reforms or increase revenues could result in a deep economic downturn. These events have adversely affected the exchange rate of the Euro and may adversely affect a Fund and its investments. In addition, one or more countries may abandon the Euro and the impact of these actions, especially in a disorderly manner, may have significant and far-reaching consequences on the Euro.

The value of an emerging market country's currency may be subject to a high degree of fluctuation. This fluctuation may be due to changes in interest rates, investors' expectations concerning inflation and interest rates, the emerging market country's debt levels and trade deficit, the effects of monetary policies issued by the United States, foreign governments, central banks or supranational entities, the imposition of currency controls or other national or global political or economic developments. The economies of certain emerging market countries can be significantly affected by currency devaluations. Certain emerging market countries may also have managed currencies which are maintained at artificial levels relative to the U.S. dollar rather than at levels determined by the market. This type of system could lead to sudden and large adjustments in the currency, which in turn, can have a negative effect on a Fund and its investments.

Sovereign and/or Quasi-Sovereign Bond Risk. (Market Vectors Emerging Markets Aggregate Bond ETF, Market Vectors Emerging Markets High Yield Bond ETF, Market Vectors Emerging Markets Local Currency Bond ETF and Market Vectors Renminbi Bond ETF only.) Investments in sovereign and/or quasi-sovereign bonds involves special risks not present in corporate bonds. The governmental authority that controls the repayment of the bond may be unable or unwilling to make interest payments and/or repay the principal on its debt or to otherwise honor its obligations. If an issuer of sovereign or quasi-sovereign bonds defaults on payments of principal and/or interest, the Fund may have limited recourse against the issuer. During periods of economic uncertainty, the market prices of sovereign and/or quasi-sovereign bonds, and the Fund's NAV, may be more volatile than prices of corporate bonds, which may result in losses. In the past, certain governments of emerging market countries have declared themselves unable to meet their financial obligations on a timely basis, which has resulted in losses for holders of sovereign and/or quasi-sovereign bonds.

Risk of Investing in Emerging Market Issuers. (Market Vectors Emerging Markets Aggregate Bond ETF, Market Vectors Emerging Markets High Yield Bond ETF, Market Vectors Emerging Markets Local Currency Bond ETF, Market Vectors International High Yield Bond ETF and Market Vectors Renminbi Bond ETF only.) A Fund may invest its assets in securities of emerging market issuers. Investment in securities of emerging market issuers involves risks not typically associated with investments in securities of issuers in more developed countries that may negatively affect the value of your investment in a Fund. Such heightened risks may include, among others, expropriation and/or nationalization of assets, restrictions on and government intervention in international trade, confiscatory taxation, political instability, including authoritarian and/or military involvement in governmental decision making, armed conflict, the impact on the economy as a result of civil war, crime (including drug violence) and social instability as a result of religious, ethnic and/or socioeconomic unrest. Issuers in certain emerging market countries are subject to less stringent requirements regarding accounting, auditing, financial reporting and record keeping than are issuers in more developed markets, and therefore, all material information may not be available or reliable. Additionally, each of the factors described below could have a negative impact on a Fund's performance and increase the volatility of the Fund.

Securities Markets. Securities markets in emerging market countries are underdeveloped and are often considered to be less correlated to global economic cycles than those markets located in more developed countries. Securities markets in emerging market countries are subject to greater risks associated with market volatility, lower market capitalization, lower trading volume, illiquidity, inflation, greater price fluctuations, uncertainty regarding the existence of trading markets, governmental control and heavy regulation of labor and industry. These factors, coupled with restrictions on foreign investment and other factors, may limit the supply of securities available for investment by a Fund. This will affect the rate at which a Fund is able to invest in emerging market countries, the purchase and sale prices for such securities and the timing of purchases and sales. Emerging markets can experience high rates of inflation, deflation and currency devaluation. The prices of certain securities listed on securities markets in emerging market countries have been subject to sharp fluctuations and sudden declines, and no assurance can be given as to the future performance of listed securities in general. Volatility of prices may be greater than in more developed securities markets. Moreover, securities markets in emerging market countries may be closed for extended periods of time or trading on securities markets may be suspended altogether. Market volatility may also be heightened by the actions of a small number of investors. Brokerage firms in emerging market countries may be fewer in number and less established than brokerage firms in more developed markets. Since a Fund may need to effect securities transactions through these brokerage firms, the Fund is subject to the risk that these brokerage firms will not be able to fulfill their obligations to the Fund. This risk is magnified to the extent a Fund effects securities transactions through a single brokerage firm or a small number of brokerage firms. In addition, the infrastructure for the safe custody of securities and for purchasing and selling securities, settling trades, collecting dividends, initiating corporate actions, and following corporate activity is not as well developed in emerging market countries as is the case in certain more developed markets.

Political and Economic Risk. Certain emerging market countries have historically been subject to political instability and their prospects are tied to the continuation of economic and political liberalization in the region. Instability may result from factors such as government or military intervention in decision making, terrorism, civil unrest, extremism or hostilities between neighboring countries. Any of these factors, including an outbreak of hostilities could negatively impact a Fund's returns. Limited political and democratic freedoms in emerging market countries might cause significant social unrest. These factors may have a significant adverse effect on an emerging market country's economy.

Many emerging market countries may be heavily dependent upon international trade and, consequently, may continue to be negatively affected by trade barriers, exchange controls, managed adjustments in relative currency values and other protectionist measures imposed or negotiated by the countries with which it trades. They also have been, and may continue to be, adversely affected by economic conditions in the countries with which they trade.

In addition, commodities (such as oil, gas and minerals) represent a significant percentage of certain emerging market countries' exports and these economies are particularly sensitive to fluctuations in commodity prices. Adverse economic events in one country may have a significant adverse effect on other countries of this region. In addition, most emerging market countries have experienced, at one time or another, severe and persistent levels of inflation, including, in some cases, hyperinflation. This has, in turn, led to high interest rates, extreme measures by governments to keep inflation in check, and a generally debilitating effect on economic growth. Although inflation in many countries has lessened, there is no guarantee it will remain at lower levels. The political history of certain emerging market countries has been characterized by political uncertainty, intervention by the military in civilian and economic spheres, and political corruption. Such events could reverse favorable trends toward market and economic reform, privatization, and removal of trade barriers, and result in significant disruption in securities markets in the region.

Also, from time to time, certain issuers located in emerging market countries in which a Fund invests may operate in, or have dealings with, countries subject to sanctions and/or embargoes imposed by the U.S. Government and the United Nations and/or countries identified by the U.S. Government as state sponsors of terrorism. As a result, an issuer may sustain damage to its reputation if it is identified as an issuer which operates in, or has dealings with, such countries. Each Fund, as an investor in such issuers, will be indirectly subject to those risks.

A portion of a Fund's investments may be in Russian securities and instruments. As a result of recent events involving Ukraine and the Russian Federation, the United States and the European Union, as well as certain other nations, have imposed sanctions on certain Russian individuals and companies. The United States and other nations or international organizations may impose additional economic sanctions or take other actions that may adversely affect Russian-related issuers, including companies in various sectors of the Russian economy, including, but not limited to, the financial services, energy, metals and mining, engineering, and defense and defense-related materials sectors. These sanctions, any future sanctions or other actions, or even the threat of further sanctions or other actions, may negatively affect the value and liquidity of a Fund's portfolio. For example, a Fund may be prohibited from investing in securities issued by companies subject to such sanctions. In addition, the sanctions may require a Fund to freeze its existing investments in Russian companies, prohibiting a Fund from buying, selling or otherwise transacting in these investments. Russia has undertaken certain countermeasures and/or retaliatory actions that may further impair the value and liquidity of a Fund's portfolio and potentially disrupt its operations. Such events or any potential future events may have an adverse impact on the economies and debts of other emerging markets as well.

Investment and Repatriation Restrictions. The government in an emerging market country may restrict or control to varying degrees the ability of foreign investors to invest in securities of issuers located or operating in such emerging market countries. These restrictions and/or controls may at times limit or prevent foreign investment in securities of issuers located or operating in emerging market countries and may inhibit a Fund's ability to track its Index. In addition, a Fund may not be able to buy or sell securities or receive full value for such securities. Moreover, certain emerging market countries may require governmental approval or special licenses prior to investments by foreign investors and may limit the amount of investments by foreign investors in a particular industry and/or issuer; may limit such foreign investment to a certain class of securities of an issuer that may have less advantageous rights than the classes available for purchase by domiciliaries of such emerging market countries; and/or may impose additional taxes on foreign investors. A delay in obtaining a required government approval or a license would delay investments in those emerging market countries, and, as a result, a Fund may not be able to invest in certain securities while approval is pending. The government of certain emerging market countries may also withdraw or decline to renew a license that enables a Fund to invest in such country. These factors make investing in issuers located or operating in emerging market countries significantly riskier than investing in issuers located or operating in more developed countries, and any one of them could cause a decline in the value of a Fund's Shares.

Additionally, investments in issuers located in certain emerging market countries may be subject to a greater degree of risk associated with governmental approval in connection with the repatriation of investment income, capital or the proceeds of sales of securities by foreign investors. Moreover, there is the risk that if the balance of payments in an emerging market country declines, the government of such country may impose temporary restrictions on foreign capital remittances. Consequently, a Fund could be adversely affected by delays in, or a refusal to grant, required governmental approval for repatriation of capital, as well as by the application to the Fund of any restrictions on investments. Furthermore, investments in emerging market countries may require a Fund to adopt special procedures, seek local government approvals or take other actions, each of which may involve additional costs to the Fund.

Available Disclosure About Emerging Market Issuers. Issuers located or operating in emerging market countries are not subject to the same rules and regulations as issuers located or operating in more developed countries. Therefore, there may be less financial and other information publicly available with regard to issuers located or operating in emerging market countries and such issuers are not subject to the uniform accounting, auditing and financial reporting standards applicable to issuers located or operating in more developed countries.

Foreign Currency Considerations. A Fund's assets that are invested in fixed income securities of issuers in emerging market countries may be denominated in foreign currencies, and the income received by the Fund from these investments may be in foreign currencies. The value of an emerging market country's currency may be subject to a high degree of fluctuation. This fluctuation may be due to changes in interest rates, the effects of monetary policies issued by the United States, foreign governments, central banks or supranational entities, the imposition of currency controls or other national or global political or economic developments. The economies of certain emerging market countries can be significantly affected by currency devaluations. Certain emerging market countries may also have managed currencies which are maintained at artificial levels relative to the U.S. dollar rather than at levels determined by the market. This type of system can lead to sudden and large adjustments in the currency which, in turn, can have a disruptive and negative effect on foreign investors.

A Fund's exposure to an emerging market country's currency and changes in value of such foreign currencies versus the U.S. dollar may reduce the Fund's investment performance and the value of your investment in the Fund. Meanwhile, a Fund will compute and expects to distribute its income in U.S. dollars, and the computation of income will be made on the date that the income is earned by the Fund at the foreign exchange rate in effect on that date. Therefore, if the value of the respective emerging market country's currency falls relative to the U.S. dollar between the earning of the income and the time at which a Fund converts the relevant emerging market country's currency to U.S. dollars, the Fund may be required to liquidate certain positions in order to make distributions if the Fund has insufficient cash in U.S. dollars to meet distribution requirements under the Internal Revenue Code. The liquidation of investments, if required, could be at disadvantageous prices or otherwise have an adverse impact on a Fund's performance.

Certain emerging market countries also restrict the free conversion of their currency into foreign currencies, including the U.S. dollar. There is no significant foreign exchange market for many such currencies and it would, as a result, be difficult for a Fund to engage in foreign currency transactions designed to protect the value of the Fund's interests in securities denominated in such currencies. Furthermore, if permitted, a Fund may incur costs in connection with conversions between U.S. dollars and an emerging market country's currency. Foreign exchange dealers realize a profit based on the difference between the prices at which they are buying and selling various currencies. Thus, a dealer normally will offer to sell a foreign currency to a Fund at one rate, while offering a lesser rate of exchange should the Fund desire immediately to resell that currency to the dealer. A Fund will conduct its foreign currency exchange transactions either on a spot (*i.e.*, cash) basis at the spot rate prevailing in the foreign currency exchange market, or through entering into forward, futures or options contracts to purchase or sell foreign currencies.

Operational and Settlement Risk. In addition to having less developed securities markets, emerging market countries have less developed custody and settlement practices than certain developed countries. Rules adopted under the 1940 Act permit a Fund to maintain its foreign securities and cash in the custody of certain eligible non-U.S. banks and securities depositories. Banks in emerging market countries that are eligible foreign sub-custodians may be recently organized or otherwise lack extensive operating experience. In addition, in certain emerging market countries there may be legal restrictions or limitations on the ability of a Fund to recover assets held in custody by a foreign sub-custodian in the event of the bankruptcy of the sub-custodian. Because settlement systems in emerging market countries may be less organized than in other developed markets, there may be a risk that settlement may be delayed and that cash or securities of a Fund may be in jeopardy because of failures of or defects in the systems. Under the laws in many emerging market countries, a Fund may be required to release local shares before receiving cash payment or may be required to make cash payment prior to receiving local shares, creating a risk that the Fund may surrender cash or securities without ever receiving securities or cash from the other party. Settlement systems in emerging market countries also have a higher risk of failed trades and back to back settlements may not be possible.

A Fund may not be able to convert a foreign currency to U.S. dollars in time for the settlement of redemption requests. In the event of a redemption request from an authorized participant, a Fund will be required to deliver U.S. dollars to the authorized participant on the settlement date. In the event that a Fund is not able to convert the foreign currency to U.S. dollars in time for settlement, which may occur as a result of the delays described above, the Fund may be required to liquidate certain investments and/or borrow money in order to fund such redemption. The liquidation of investments, if required, could be at disadvantageous prices or otherwise have an adverse impact on a Fund's performance (e.g., by causing the Fund to overweight foreign currency denominated holdings and underweight other holdings which were sold to fund redemptions). In addition, a Fund will incur interest expense on any borrowings and the borrowings will cause the Fund to be leveraged, which may magnify gains and losses on its investments.

Certain issuers in emerging market countries may utilize share blocking schemes. Share blocking refers to a practice, in certain foreign markets, where voting rights related to an issuer's securities are predicated on these securities being blocked from trading at the custodian or sub-custodian level for a period of time around a shareholder meeting. These restrictions have the effect of barring the purchase and sale of certain voting securities within a specified number of days before and, in certain instances, after a shareholder meeting where a vote of shareholders will be taken. Share blocking may prevent a Fund from buying or selling securities for a period of time. During the time that shares are blocked, trades in such securities will not settle. The blocking period can last up to several weeks. The process for having a blocking restriction lifted can be quite onerous with the particular requirements varying widely by country. In addition, in certain countries, the block cannot be removed. As a result of the ramifications of voting ballots in markets that allow share blocking, the Adviser, on behalf of a Fund, reserves the right to abstain from voting proxies in those markets.

Corporate and Securities Laws. Securities laws in emerging market countries are relatively new and unsettled and, consequently, there is a risk of rapid and unpredictable change in laws regarding foreign investment, securities regulation, title to securities and rights of bondholders. Accordingly, foreign investors may be adversely affected by new or amended laws and regulations. In addition, the systems of corporate governance to which emerging market issuers are subject may be less advanced than those systems to which issuers located in more developed countries are subject, and therefore, bondholders of issuers located in emerging market countries may not receive many of the protections available to bondholders of issuers located in more developed countries. In circumstances where adequate laws and bondholder rights exist, it may not be possible to obtain swift and equitable enforcement of the law. In addition, the enforcement of systems of taxation at federal, regional and local levels in emerging market countries may be inconsistent and subject to sudden change.

Risk of Investing in China-Related Investments. (Market Vectors Renminbi Bond ETF only.) Investments in China-related investments such as RMB Bonds involve certain risks and special considerations, including the following:

Political and Economic Risk. The economy of China, which has been in a state of transition from a planned economy to a more market oriented economy, differs from the economies of most developed countries in many respects, including the level of government involvement, its state of development, its growth rate, control of foreign exchange, and allocation of resources. Although the majority of productive assets in China are still owned by the PRC government at various levels, in recent years, the PRC government has implemented economic reform measures emphasizing utilization of market forces in the development of the economy of China and a high level of management autonomy. The economy of China has experienced significant growth in the past 30 years, but growth has been uneven both geographically and among various sectors of the economy. Economic growth has also been accompanied by periods of high inflation. The PRC government has implemented various measures from time to time to control inflation and restrain the rate of economic growth.

For more than 30 years, the PRC government has carried out economic reforms to achieve decentralization and utilization of market forces to develop the economy of the PRC. These reforms have resulted in significant economic growth and social progress. There can, however, be no assurance that the PRC government will continue to pursue such economic policies or, if it does, that those policies will continue to be successful. Any such adjustment and modification of those economic policies may have an adverse impact on the securities market in the PRC as well as the underlying securities of the Renminbi Bond Index. Further, the PRC government may from time to time adopt corrective measures to control the growth of the PRC economy which may also have an adverse impact on the capital growth and performance of the Fund.

Political changes, social instability and adverse diplomatic developments in the PRC could result in the imposition of additional government restrictions including expropriation of assets, confiscatory taxes or nationalization of some or all of the property held by the underlying issuers of the bonds in the Renminbi Bond Index.

Since 1949, the PRC has been a socialist state controlled by the Communist party. China has only recently opened up to foreign investment and has only begun to permit private economic activity. There is no guarantee that the Chinese government will not revert from its current open-market economy to the economic policy of central planning that it implemented prior to 1978.

The laws, regulations, government policies and political and economic climate in China may change with little or no advance notice. Any such change could adversely affect market conditions and the performance of the Chinese economy and, thus, the value of the Fund's investments.

The Chinese government continues to be an active participant in many economic sectors through ownership positions and regulation. The allocation of resources in China is subject to a high level of government control. The Chinese government strictly regulates the payment of foreign currency denominated obligations and sets monetary policy. Through its policies, the government may provide preferential treatment to particular industries or companies. The policies set by the government could have a substantial adverse effect on the Chinese economy and the Fund's investments.

The Chinese economy is export-driven and highly reliant on trade, and much of China's growth in recent years has been the result of focused investments in economic sectors intended to produce goods and services for export purposes. The performance of the Chinese economy may differ favorably or unfavorably from the U.S. economy in such respects as growth of gross domestic product, rate of inflation, currency depreciation, capital reinvestment, resource self-sufficiency and balance of payments position. Adverse changes to the economic conditions of its primary trading partners, such as the United States, Japan and South Korea, would adversely impact the Chinese economy and the Fund's investments. International trade tensions involving China and its trading counterparties may arise from time to time which can result in trade tariffs, embargoes, trade limitations, trade wars and other negative consequences. Such actions and consequences may ultimately result in a significant reduction in international trade, an oversupply of certain manufactured goods, devaluations of existing inventories and potentially the failure of individual companies and/or large segments of China's export industry with a potentially severe negative impact to the Fund.

China has been transitioning to a market economy since the late 1970s, reaffirming its economic policy reforms through five-year programs, the latest of which (for 2011 through 2015) was approved in March 2011. Under the economic reforms implemented by the Chinese government, the Chinese economy has experienced tremendous growth, developing into one of the largest economies in the world. There is no assurance, however, that such growth will be sustained in the future.

Moreover, the current slowdown or any future recessions in other significant economies of the world, such as the United States, the European Union and certain Asian countries, may adversely affect economic growth in China. An economic downturn in China would adversely impact the Fund's investments.

Mainland China's legal system is based on statutes enacted by various state bodies dealing with economic matters such as foreign investment, company organization and governance, taxation and trade. These laws are quite recent with published court opinions based on these being limited and non-binding. This makes the interpretation and enforcement of these laws and regulations uncertain. With respect to laws pertaining to bankruptcy proceedings, such laws in mainland China are generally less developed than and different from such laws in the United States. Therefore, bankruptcy proceedings can take more time to resolve than similar proceedings in the United States and results can be unpredictable.

Inflation. Economic growth in China has also historically been accompanied by periods of high inflation. Beginning in 2004, the Chinese government commenced the implementation of various measures to control inflation, which included the tightening of the money supply, the raising of interest rates and more stringent control over certain industries. If these measures are not successful, and if inflation were to steadily increase, the performance of the Chinese economy and the Fund's investments could be negatively impacted.

Tax Changes. The Chinese system of taxation is not as well settled as that of the United States. In addition, changes in the Chinese tax system may have retroactive effects.

Nationalization and Expropriation. After the formation of the Chinese socialist state in 1949, the Chinese government renounced various debt obligations and nationalized private assets without providing any form of compensation. There can be no assurance that the Chinese government will not take similar actions in the future. Accordingly, an investment in the Fund involves a risk of a total loss.

U.S. Sanctions. From time to time, certain of the companies in which the Fund expects to invest may operate in, or have dealings with, countries subject to sanctions or embargoes imposed by the U.S. Government and the United Nations and/or countries identified by the U.S. Government as state sponsors of terrorism. A company may suffer damage to its reputation if it is identified as a company which operates in, or has dealings with, countries subject to sanctions or embargoes imposed by the U.S. Government and the United Nations and/or countries identified by the U.S. Government as state sponsors of terrorism. As an investor in such companies, the Fund will be indirectly subject to those risks.

Hong Kong Policy. As part of Hong Kong's transition from British to Chinese sovereignty in 1997, China agreed to allow Hong Kong to maintain a high degree of autonomy with regard to its political, legal and economic systems for a period of at least 50 years. China controls matters that relate to defense and foreign affairs. Under the agreement, China does not tax Hong Kong, does not limit the exchange of the Hong Kong dollar for foreign currencies and does not place restrictions

on free trade in Hong Kong. However, there is no guarantee that China will continue to honor the agreement, and China may change its policies regarding Hong Kong at any time. Any such change could adversely affect market conditions and the performance of the Chinese economy and, thus, the value of the Fund's investments.

Available Disclosure About Chinese Companies. Disclosure and regulatory standards in emerging market countries, such as China, are in many respects less stringent than U.S. standards. There is substantially less publicly available information about Chinese issuers than there is about U.S. issuers. Therefore, disclosure of certain material information may not be made, and less information may be available to the Fund and other investors than would be the case if the Fund's investments were restricted to securities of U.S. issuers. Chinese issuers are subject to accounting, auditing and financial standards and requirements that differ, in some cases significantly, from those applicable to U.S. issuers. In particular, the assets and profits appearing on the financial statements of a Chinese issuer may not reflect its financial position or results of operations in the way they would be reflected had such financial statements been prepared in accordance with U.S. Generally Accepted Accounting Principles.

Foreign Exchange Control. The RMB is currently not a freely convertible currency. The Chinese government maintains strict currency controls and regularly intervenes in the currency market. The Chinese government's actions may not be transparent or predictable. As a result, the value of the RMB and the value of RMB Bonds may change quickly and arbitrarily. These and other factors could have a negative impact on the Fund's performance and increase the volatility of an investment in the Fund. The Chinese government places strict regulation on the RMB and manages the RMB so that it has historically traded in a tight range relative to the U.S. dollar, but the Chinese government has been under pressure to manage the currency in a less restrictive fashion so that it is less correlated to the U.S. dollar. Further, the Chinese government's imposition of restrictions on the repatriation of RMB out of mainland China may limit the depth of the offshore RMB market and reduce the liquidity of the Fund's investments. These restrictions may adversely affect the Fund and its investments. The international community has requested that China ease its restrictions on currency exchange, but it is unclear whether the Chinese government will change its policy.

Renminbi Currency Risk. (Market Vectors Renminbi Bond ETF only.) Emerging markets such as China can experience high rates of inflation, deflation and currency devaluation. The value of the RMB may be subject to a high degree of fluctuation due to, among other things, changes in interest rates, the effects of monetary policies issued by the PRC, the United States, foreign governments, central banks or supranational entities, the imposition of currency controls or other national or global political or economic developments. The Fund invests a significant portion of its assets in investments denominated in RMB and the income received by the Fund will principally be in RMB. The value of the RMB may be subject to a high degree of fluctuation due to changes in interest rates, the effects of monetary policies issued by the PRC, the United States, foreign governments, central banks or supranational entities, the imposition of currency controls or other national or global political or economic developments. The Fund's exposure to the RMB and changes in value of the RMB versus the U.S. dollar may result in reduced returns for the Fund. Moreover, the Fund may incur costs in connection with conversions between U.S. dollars and RMB. Foreign exchange dealers realize a profit based on the difference between the prices at which they are buying and selling various currencies. Thus, a dealer normally will offer to sell a foreign currency to the Fund at one rate, while offering a lesser rate of exchange should the Fund desire immediately to resell that currency to the dealer. The Fund will conduct its foreign currency exchange transactions either on a spot (*i.e.*, cash) basis at the spot rate prevailing in the foreign currency exchange market, or through entering into forward, futures or options contracts to purchase or sell foreign currencies. The Fund does not expect to hedge its currency risk.

Risk of Limited Availability of RMB Bonds. (Market Vectors Renminbi Bond ETF only.) The quantity of RMB Bonds open to foreign ownership is relatively small resulting in a limited pool of investments for inclusion in the Renminbi Bond Index, and thus the Fund to invest in. In addition, there may be a limited number of bond dealers who trade RMB Bonds. This may result in wider bid-ask spreads and thus higher trading costs. RMB Bonds may also have less liquidity and may have greater volatility than other fixed income securities. As a result, the Fund might be unable to dispose of such bonds promptly or at reasonable prices.

Risk of Change in Regulatory Regime Governing RMB Bonds. (Market Vectors Renminbi Bond ETF only.) RMB Bond issuance in Hong Kong is subject to Hong Kong laws and regulations. The Chinese government currently views Hong Kong as one of the key offshore RMB Bond centers and has established a cooperative relationship with Hong Kong's government to develop the RMB Bond market. There can be no assurance that the Chinese government will continue to encourage issuance of RMB Bonds outside of mainland China and any change in the Chinese government's policy or the regulatory regime governing the issuance of RMB Bonds in Hong Kong may adversely affect the Fund.

Hong Kong Tax Risk. (Market Vectors Renminbi Bond ETF only.) Interest payable on RMB Bonds may be deemed to be profits arising in or derived from Hong Kong from a trade, profession or business carried out in Hong Kong. Sums derived from the sale, disposal or redemption of the RMB Bonds by the Fund may be subject to Hong Kong profits tax where the Fund's dealing in the RMB Bonds is deemed to have carried on a trade, profession or business in Hong Kong and the sum has a Hong Kong source.

There is no assurance that the current tax regime will not be changed. Any change of the tax regime could adversely affect the dealings in the RMB Bonds and the value of the Fund's investments.

Chinese Banking Industry Risk. (Market Vectors Renminbi Bond ETF only.) The Chinese banking industry is a highly regulated industry and is subject to laws and regulations touching all aspects of the banking business. The principal regulators include the CBRC and the PBOC. These regulators are given wide discretion in exercising their authority. The banking regulatory regime in China is currently undergoing significant changes, including changes in laws and regulations, as it moves toward a more transparent regulatory process. Some of these changes may have an adverse impact on the performance of Chinese banks that issued RMB Bonds and thus may adversely affect their capacity to honor their commitments under the RMB Bonds to the holders of such bonds, which may include the Fund.

Risk of Subordinated Obligations. (Market Vectors Preferred Securities ex Financials ETF and Market Vectors Renminbi Bond ETF only.) Payments under some RMB Bonds or Preferred Securities may be structurally subordinated to all existing and future liabilities and obligations of each of the respective subsidiaries and associated companies of an issuer of a Preferred Security or RMB Bond. Claims of creditors of such subsidiaries and associated companies will have priority as to the assets of such subsidiaries and associated companies over the issuer and its creditors, including Market Vectors Preferred Securities ex Financials ETF and Market Vectors Renminbi Bond ETF, who seek to enforce the Preferred Security or RMB Bond, as applicable. Certain RMB Bonds or Preferred Securities do not contain any restrictions on the ability of the subsidiaries of the issuers to incur additional unsecured indebtedness.

Equity Securities Risk. (Market Vectors BDC Income ETF and Market Vectors Mortgage REIT Income ETF only.) The value of the equity securities held by a Fund may fall due to general market and economic conditions, perceptions regarding the markets in which the issuers of securities held by the Fund participate, or factors relating to specific issuers in which the Fund invests. For example, an adverse event, such as an unfavorable earnings report, may result in a decline in the value of equity securities of an issuer held by the Fund; the price of the equity securities of an issuer may be particularly sensitive to general movements in the securities markets; or a drop in the securities markets may depress the price of most or all of the equities securities held by the Fund. In addition, the equity securities of an issuer in a Fund's portfolio may decline in price if the issuer fails to make anticipated dividend payments. Equity securities are subordinated to preferred securities and debt in a company's capital structure with respect to priority in right to a share of corporate income, and therefore will be subject to greater dividend risk than preferred securities or debt instruments. In addition, while broad market measures of equity securities have historically generated higher average returns than fixed income securities, equity securities have generally also experienced significantly more volatility in those returns, although under certain market conditions fixed income securities may have comparable or greater price volatility.

Risk of Investing in Small- and Medium-Capitalization Companies. (Market Vectors BDC Income ETF, Market Vectors Mortgage REIT Income ETF and Market Vectors Preferred Securities ex Financials ETF only.) Small- and medium-capitalization companies may be more volatile and more likely than large-capitalization companies to have narrower product lines, fewer financial resources, less management depth and experience and less competitive strength. Returns on investments in securities of small-capitalization and medium-capitalization companies could trail the returns on investments in securities of large-capitalization companies.

Risk of Investing in Micro-Capitalization Companies. (Market Vectors BDC Income ETF only.) Micro-capitalization companies are subject to substantially greater risks of loss and price fluctuations because their earnings and revenues tend to be less predictable (and some companies may be experiencing significant losses), and their share prices tend to be more volatile and their markets less liquid than companies with larger market capitalizations. The shares of micro-capitalization companies tend to trade less frequently than those of larger, more established companies, which can adversely affect the pricing of these securities and the future ability to sell these securities.

Issuer-Specific Changes Risk. (Market Vectors Mortgage REIT Income ETF only.) The value of an individual security or particular type of security can be more volatile than the market as a whole and can perform differently from the value of the market as a whole. The value of securities of smaller issuers can be more volatile than that of larger issuers. A change in the financial condition, market perception or the credit rating of an issuer of securities included in the Mortgage REITs Index may cause the value of its securities to decline.

Risk of Investing in BDCs. (Market Vectors BDC Income ETF only.) BDCs generally invest in less mature U.S. private companies or thinly traded U.S. public companies which involve greater risk than well-established publicly-traded companies. While the BDCs that comprise the BDC Index are expected to generate income in the form of dividends, certain BDCs during certain periods of time may not generate such income. The Fund will indirectly bear its proportionate share of any management fees and other operating expenses incurred by the BDCs and of any performance-based or incentive fees payable by the BDCs in which it invests, in addition to the expenses paid by the Fund. A BDC's incentive fee may be very high, vary from year to year and be payable even if the value of the BDC's portfolio declines in a given time period. Incentive fees may create an incentive for a

BDC's manager to make investments that are risky or more speculative than would be the case in the absence of such compensation arrangements, and may also encourage the BDC's manager to use leverage to increase the return on the BDC's investments. Any incentive fee payable by a BDC that relates to its net investment income may be computed and paid on income that may include interest that has been accrued but not yet received. If a portfolio company defaults on a loan that is structured to provide accrued interest income, it is possible that accrued interest income previously included in the calculation of the incentive fee will become uncollectible. A BDC's manager may not be obligated to reimburse the BDC's shareholder for any part of the incentive fee it received that was based on accrued interest income that was never received as a result of a subsequent default, and such circumstances would result in the BDC's shareholders (including the Fund) paying an incentive fee on income that was never received by the BDC. Such incentive fees may also create an incentive for a BDC's manager to make investments in securities with deferred interest features. The use of leverage by BDCs magnifies gains and losses on amounts invested and increases the risks associated with investing in BDCs. A BDC may make investments with a larger amount of risk of volatility and loss of principal than other investment options and may also be highly speculative and aggressive.

The 1940 Act imposes certain constraints upon the operations of a BDC. For example, BDCs are required to invest at least 70% of their total assets primarily in securities of U.S. private companies or thinly traded U.S. public companies, cash, cash equivalents, U.S. government securities and high quality debt investments that mature in one year or less. Generally, little public information exists for private and thinly traded companies and there is a risk that investors and the Index Provider (as defined herein) may not be able to make a fully informed evaluation of a BDC and its portfolio of investments. With respect to investments in debt instruments, there is a risk that the issuers of such instruments may default on their payments or declare bankruptcy. Additionally, a BDC may only incur indebtedness in amounts such that the BDC's asset coverage ratio of total assets to total senior securities equals at least 200% after such incurrence. These limitations on asset mix and leverage may affect the way that the BDC raises capital. BDCs compete with other entities for the types of investments they make, and such entities are not necessarily subject to the same investment constraints as BDCs.

Investments made by BDCs are generally subject to legal and other restrictions on resale and are otherwise less liquid than publicly-traded securities. The illiquidity of these investments may make it difficult to sell such investments if the need arises, and if there is a need for a BDC in which the Fund invests to liquidate its portfolio quickly, it may realize a loss on its investments. BDCs may have relatively concentrated investment portfolios, consisting of a relatively small number of holdings. A consequence of this limited number of investments is that the aggregate returns realized may be disproportionately impacted by the poor performance of a small number of investments, or even a single investment, particularly if a company experiences the need to write down the value of an investment. Since BDCs rely on access to short-term money markets, longer-term capital markets and the bank markets as significant sources of liquidity, if BDCs are not able to access capital at competitive rates, their ability to implement certain financial strategies will be negatively impacted. Market disruptions, including a downturn in capital markets in general or a downgrade of the credit rating of a BDC held by the Fund, may increase the cost of borrowing to that BDC and adversely impact its returns. Credit downgrades may also result in requirements on a BDC to provide additional support in the form of letters of credit or cash or other collateral to various counterparties.

Certain BDCs may be difficult to value. Since many of the assets of BDCs do not have readily ascertainable market values, such assets are most often recorded at fair value, in good faith, in accordance with valuation procedures adopted by such companies. A fair value determination requires that judgment be applied to the specific facts and circumstances. Due to the absence of a readily ascertainable market value, and because of the inherent uncertainty of fair valuation, the fair value assigned to a BDC's investments may differ significantly from the values that would be reflected if the assets were traded in an established market, potentially resulting in material differences between a BDC's NAV per share and its market value.

Many BDCs invest in mezzanine and other debt securities of privately held companies, including senior secured loans. Mezzanine investments typically are structured as subordinated loans (with or without warrants) that carry a fixed rate of interest. Many debt investments in which a BDC may invest will not be rated by a credit rating agency and will be below investment grade quality. These investments are commonly referred to as "junk bonds" and have predominantly speculative characteristics with respect to an issuer's capacity to make payments of interest and principal. Although lower grade securities are potentially higher yielding, they are also characterized by high risk. In addition, the secondary market for lower grade securities may be less liquid than that of higher rated securities. Issuers of lower rated securities have a currently identifiable vulnerability to default or may currently be in default. Lower-rated securities may react more strongly to real or perceived adverse economic and competitive industry conditions than higher grade securities. If the issuer of lower-rated securities defaults, a BDC may incur additional expenses to seek recovery.

Risk of Investment Restrictions. (Market Vectors BDC Income ETF only.) The Fund is subject to the conditions set forth in the Exemptive Relief and certain additional provisions of the 1940 Act that limit the amount that the Fund and its affiliates, in the aggregate, can invest in the outstanding voting securities of any one BDC. The Fund and its affiliates may not acquire "control" of a BDC, which is presumed once ownership of a BDC's outstanding voting securities exceeds 25%. This limitation could inhibit

ADDITIONAL INFORMATION ABOUT THE FUNDS' INVESTMENT STRATEGIES AND RISKS (continued)

the Fund's ability to purchase one or more BDCs in the BDC Index in the proportions represented in the BDC Index. In these circumstances, the Fund would be required to use sampling techniques, which could increase the risk of tracking error.

Preferred Securities Risk. (Market Vectors Preferred Securities ex Financials ETF only.) Preferred Securities are essentially contractual obligations that entail rights to distributions declared by the issuer's board of directors but may permit the issuer to defer or suspend distributions for a certain period of time. Preferred Securities, which generally pay fixed or adjustable rate dividends or interest to investors, have preference over common stock in the payment of dividends or interest and the liquidation of a company's assets, which means that a company typically must pay dividends or interest on its Preferred Securities before paying any dividends on its common stock. On the other hand, preferred securities are junior to the company's debt, including both senior and subordinated debt. Because of their subordinated position in the capital structure of an issuer, the ability to defer dividend or interest payments for extended periods of time without triggering an event of default for the issuer, and certain other features, Preferred Securities are often treated as equity-like instruments by both issuers and investors, as their quality and value are heavily dependent on the profitability and cash flows of the issuer rather than on any legal claims to specific assets.

If the Fund owns a Preferred Security whose issuer has deferred or suspended distributions, the Fund may be required to account for the distribution that has been deferred or suspended for tax purposes, even though it may not have received this income in cash. Further, Preferred Securities may lose substantial value if distributions are deferred, suspended or not declared. Preferred Securities may also permit the issuer to convert Preferred Securities into the issuer's common stock. Preferred Securities that are convertible into common stock may decline in value if the common stock to which Preferred Securities may be converted declines in value. Preferred Securities may be less liquid than such securities as common stocks and do not convey the same rights as common stock to the holder of Preferred Securities, such as voting rights (except in certain situations relating to distributions of preferred dividends). Preferred Securities are subject to greater credit risk than traditional fixed income securities because the rights of holders of Preferred Securities are subordinated to the rights of the bond and debtholders of an issuer. If an issuer of Preferred Securities encounters financial difficulties, the issuer's board of directors may not declare a distribution and the value of Preferred Securities may decline as a result. The board of directors of an issuer of Preferred Securities may not declare distributions even if such payments have come due.

Convertible Securities Risk. (Market Vectors Preferred Securities ex Financials ETF only.) Convertible securities are subject to risks associated with both fixed income securities and common stocks. Depending on the convertible security's conversion value, the price of a convertible security will be influenced by interest rates (*i.e.*, its price generally will increase when interest rates fall and decrease when interest rates rise) or will tend to fluctuate directly with the price of the equity security into which the security can be converted.

Risk of Investing in Futures. (Market Vectors Treasury-Hedged High Yield Bond ETF only.) Futures contracts generally provide for the future sale by one party and purchase by another party of a specified instrument, index or commodity at a specified future time and at a specified price. The Fund's use of derivatives such as futures involves risks different from, and possibly greater than, the risks associated with investing directly in securities and other more traditional investments. The value of a futures contract tends to increase and decrease in tandem with the value of the underlying instrument. The prices of futures can be highly volatile, using futures can lower total return, create investment leverage, and the potential loss from futures can exceed the Fund's initial investment in such contracts. Even a well-conceived futures transaction may be unsuccessful due to market events. There is also the risk of loss by the Fund of margin deposits in the event of bankruptcy of a broker with whom the Fund has an open position in the futures contract.

Futures are subject to a number of risks, such as potential changes in value in response to market developments and the risk that a futures transaction may not have the effect the Adviser anticipated. Futures contracts also involve the risk of mispricing or improper valuation and the risk that changes in the value of a futures contract may not correlate perfectly with the underlying indicator. The use of futures may increase the amount and affect the timing and character of taxes payable by shareholders of the Fund. A liquid secondary market may not always exist for the Fund's futures contract positions at any time.

Short Sales Risk. (Market Vectors Treasury-Hedged High Yield Bond ETF only.) Short sales are transactions in which the Fund sells a security or instrument that it does not own. The Fund may incur a loss as a result of a short sale if the price of the security increases between the date of the short sale and the date on which the Fund replaces the security or instrument sold short. The Fund may also pay transaction costs and borrowing fees in connection with short sales, and is required to pay the lender of the Treasury notes any interest payments received thereon during the pendency of the short sale. Until the Fund replaces a borrowed security, it is required to maintain collateral in the form of cash or liquid assets with its prime broker to cover the Fund's short position. The Fund will also be required to deposit similar assets to meet collateral requirements with its custodian in a segregated account for the benefit of the prime broker. If the Fund's prime broker fails to make or take delivery of a security as part of a short sale transaction, to make a cash settlement payment or to otherwise honor the terms of its contractual arrangements with the Fund, the settlement of the short sale transaction may be delayed and the Fund may lose money. This may also impair the Fund's ability to track the Treasury-Hedged High Yield Bond Index or meet redemption requests.

Cash held as collateral in the segregated account earns interest based on current market practices. Generally, assets held in a segregated account cannot be sold unless they are replaced with other liquid assets. The Fund's ability to access the pledged collateral may also be impaired in the event the broker becomes bankrupt or otherwise fails to comply with the terms of the contract. In such instances the Fund may not be able to substitute or sell the pledged collateral and may experience significant delays in obtaining any recovery in a bankruptcy or other reorganization proceeding. The Fund may obtain only a limited recovery or may obtain no recovery in these circumstances. Additionally, the Fund must maintain sufficient liquid assets (less any additional collateral pledged to a broker), marked-to-market daily, to cover the short sale obligations. This may limit the Fund's ability to track the Treasury-Hedged High Yield Bond Index, as well as its ability to meet redemption requests or other current obligations. Short sales are subject to special tax rules that will impact the character of gains and losses realized and affect the timing of income recognition.

Hedging Risk. (Market Vectors Treasury-Hedged High Yield Bond ETF only.) The Treasury-Hedged High Yield Bond Index is designed to hedge against the price sensitivity of the below investment grade corporate bonds included in the Long Portfolio of the Treasury-Hedged High Yield Bond Index to increases in interest rates. The Fund's Short Portfolio does not reduce credit risk. The Fund's Short Portfolio will not eliminate interest rate risk, and the value of the Fund's shares may decline if interest rates increase. The Fund's Short Portfolio will also result in foregone losses if interest rates decline. A risk of hedging is the imperfect correlation between price movement of the securities or instruments sold short and the price movement of the Fund's investments. In addition, there may be significant differences between the below-investment grade corporate bond market and Treasury securities or futures markets that could result in the Fund's short positions performing ineffectively, exacerbating losses or causing greater tracking error. The degree of imperfection of correlation depends on circumstances such as variations in speculative market demand for securities or instruments, including technical influences and differences between the bonds being hedged and the securities or instruments available for trading.

Index Tracking Risk. Each Fund's return may not match the return of its Index for a number of reasons. For example, a Fund incurs a number of operating expenses not applicable to its Index and incurs costs associated with buying and selling securities, especially when rebalancing the Fund's securities holdings to reflect changes in the composition of its Index and (to the extent creations and redemptions are effected in cash) raising cash to meet redemptions or deploying cash in connection with newly created Creation Units. A Fund also bears the costs and risks associated with buying and selling securities while such costs are not factored into the return of its Index. In addition, each Fund's (except for Market Vectors BDC Income ETF, Market Vectors Mortgage REIT Income ETF and Market Vectors Preferred Securities ex Financials ETF) use of a representative sampling approach may cause the Fund's returns to not be as well correlated with the return of its Index as would be the case if the Fund purchased all of the securities in its Index or, in the case of Market Vectors Treasury-Hedged High Yield Bond ETF, established or gained exposure to all of the short positions represented in its Index, in the proportions represented in such Index and can be expected to result in greater tracking error than if the Fund used a replication indexing strategy. Each Fund may not be fully invested at times either as a result of cash flows into the Fund (to the extent creations and redemptions are effected in cash) or reserves of cash held by the Fund to pay expenses and (to the extent creations and redemptions are effected in cash) meet redemptions. Market Vectors Treasury-Hedged High Yield Bond ETF may also hold cash or cash equivalents to serve as collateral for the Fund's investments in futures contracts. In addition, a Fund may not be able to invest in certain securities included in its Index, or invest in them in the exact proportions in which they are represented in its Index, due to legal restrictions or limitations imposed by the governments of certain countries or a lack of liquidity on stock exchanges in which such securities trade. Market Vectors Treasury-Hedged High Yield Bond ETF may be unable to establish or maintain one or more long or short positions represented in its Index as a result of having to post collateral with its prime broker and maintaining sufficient liquid assets to cover its short term obligations. Moreover, a Fund may be delayed in purchasing or selling securities included in its Index. Certain Funds may encounter issues with regard to currency convertibility (including the cost of borrowing funds, if any) or repatriation, which may also increase index tracking error.

Certain Funds may fair value certain of the foreign securities a Fund holds. To the extent a Fund calculates its NAV based on fair value prices and the value of its Index is based on securities' closing prices (*i.e.*, the value of its Index is not based on fair value prices) or if the Fund otherwise calculates its NAV based on prices that differ from those used in calculating its Index, the Fund's ability to track its Index may be adversely affected. The need to comply with the tax diversification and other requirements of the Internal Revenue Code may also impact the Fund's ability to replicate the performance of its Index. In addition, if a Fund utilizes depositary receipts not included in its respective Index and other derivative instruments, its return may not correlate as well with the return of its Index as would be the case if the Fund purchased all the securities in its Index directly.

Risk of Cash Transactions. Unlike other ETFs, Market Vectors Emerging Markets Aggregate Bond ETF, Market Vectors Emerging Markets High Yield Bond ETF, Market Vectors Emerging Markets Local Currency Bond ETF, Market Vectors Fallen Angel High Yield Bond ETF, Market Vectors International High Yield Bond ETF, Market Vectors Investment Grade Floating Rate ETF, Market Vectors Renminbi Bond ETF and Market Vectors Treasury-Hedged High Yield Bond ETF effect all or a portion of their creations and redemptions for cash, rather than in-kind securities. As a result, an investment in such Fund may be less tax-efficient than

ADDITIONAL INFORMATION ABOUT THE FUNDS' INVESTMENT STRATEGIES AND RISKS (continued)

an investment in a more conventional ETF. Other ETFs generally are able to make in-kind redemptions and avoid realizing gains in connection with transactions designed to raise cash to meet redemption requests. Because these Funds effect all or a portion of their redemptions for cash, rather than in-kind distributions, they may be required to sell portfolio securities in order to obtain the cash needed to distribute redemption proceeds, which involves transaction costs. If a Fund recognizes gain on these sales, this generally will cause the Fund to recognize gain it might not otherwise have recognized if it were to distribute portfolio securities in-kind, or to recognize such gain sooner than would otherwise be required. These Funds generally intend to distribute these gains to shareholders to avoid being taxed on these gains at the Fund level and otherwise comply with the special tax rules that apply to them. This strategy may cause shareholders to be subject to tax on gains they would not otherwise be subject to, or at an earlier date than, if they had made an investment in a different ETF.

Replication Management Risk. Unlike many investment companies, the Funds are not “actively” managed. Therefore, unless a specific security is removed from its Index, a Fund generally would not sell a security because the security’s issuer is in financial trouble. If a specific security is removed from a Fund’s Index, the Fund may be forced to sell such security at an inopportune time or for prices other than at current market values. An investment in a Fund involves risks similar to those of investing in any fund that invests in equities or bonds, such as market fluctuations caused by such factors as economic and political developments, changes in interest rates and perceived trends in security prices. Each Fund’s Index may not contain the appropriate or a diversified mix of securities for any particular economic cycle. The timing of changes in the securities of a Fund’s portfolio in seeking to replicate its Index could have a negative effect on the Fund. Unlike with an actively managed fund, the Adviser does not use techniques or defensive strategies designed to lessen the effects of market volatility or to reduce the impact of periods of market decline. This means that, based on market and economic conditions, a Fund’s performance could be lower than funds that may actively shift their portfolio assets to take advantage of market opportunities or to lessen the impact of a market decline or a decline in the value of one or more issuers.

Premium/Discount Risk. Disruptions to creations and redemptions, the existence of extreme market volatility or potential lack of an active trading market for Shares may result in Shares trading at a significant premium or discount to NAV. The NAV of the Shares will fluctuate with changes in the market value of a Fund’s securities holdings. The market prices of Shares will fluctuate in accordance with changes in NAV and supply and demand on NYSE Arca. The Adviser cannot predict whether Shares will trade below, at or above their NAV. Price differences may be due, in large part, to the fact that supply and demand forces at work in the secondary trading market for Shares will be closely related to, but not identical to, the same forces influencing the prices of the securities of a Fund’s Index trading individually or in the aggregate at any point in time. If a shareholder purchases Shares at a time when the market price is at a premium to the NAV or sells Shares at a time when the market price is at a discount to the NAV, the shareholder may sustain losses.

Non-Diversified Risk. Each Fund is a separate investment portfolio of the Trust, which is an open-end investment company registered under the 1940 Act. Each Fund, except for Market Vectors BDC Income ETF, is classified as a “non-diversified” investment company under the 1940 Act. As a result, each of these Funds is subject to the risk that it will be more volatile than a diversified fund because the Fund may invest its assets in a smaller number of issuers or may invest a larger proportion of its assets in obligations of a single issuer. As a result, the gains and losses on a single investment may have a greater impact on each such Fund’s NAV and may make the Fund more volatile than more diversified funds. Market Vectors Mortgage REIT Income ETF may be particularly vulnerable to this risk because the Mortgage REITs Index it seeks to replicate is comprised of securities of a very limited number of companies.

Concentration Risk. A Fund’s assets may be concentrated in a particular sector or sectors or industry or group of industries to the extent that its respective Index concentrates in a particular sector or sectors or industry or group of industries. The securities of many or all of the companies in the same sector or industry may decline in value due to developments adversely affecting such sector or industry. By concentrating its assets in a particular sector or sectors or industry or group of industries, a Fund is subject to the risk that economic, political or other conditions that have a negative effect on that sector or industry will negatively impact the Fund to a greater extent than if the Fund’s assets were invested in a wider variety of sectors or industries.

ADDITIONAL RISKS

Risk of Investing in Derivatives. Derivatives are financial instruments whose values are based on the value of one or more indicators, such as a security, asset, currency, interest rate, or index. A Fund’s use of derivatives involves risks different from, and possibly greater than, the risks associated with investing directly in securities and other more traditional investments. Moreover, although the value of a derivative is based on an underlying indicator, a derivative does not carry the same rights as would be the case if a Fund invested directly in the underlying securities.

Derivatives are subject to a number of risks, such as potential changes in value in response to market developments or, in the case of “over-the-counter” derivatives, as a result of the counterparty’s credit quality and the risk that a derivative transaction may not have the effect the Adviser anticipated. Derivatives also involve the risk of mispricing or improper valuation and the risk that changes in the value of a derivative may not correlate perfectly with the underlying indicator. Derivative transactions can

create investment leverage, may be highly volatile, and a Fund could lose more than the amount it invests. The use of derivatives may increase the amount and affect the timing and character of taxes payable by shareholders of a Fund.

Many derivative transactions are entered into “over-the-counter” (not on an exchange or contract market); as a result, the value of such a derivative transaction will depend on the ability and the willingness of a Fund’s counterparty to perform its obligations under the transaction. If a counterparty were to default on its obligations, a Fund’s contractual remedies against such counterparty may be subject to bankruptcy and insolvency laws, which could affect the Fund’s rights as a creditor (e.g., the Fund may not receive the net amount of payments that it is contractually entitled to receive). A liquid secondary market may not always exist for a Fund’s derivative positions at any time.

Zero-Coupon and Payment-in-Kind Securities Risk. (Market Vectors Emerging Markets High Yield Bond ETF, Market Vectors Fallen Angel High Yield Bond ETF, Market Vectors International High Yield Bond ETF and Market Vectors Treasury-Hedged High Yield Bond ETF only.) Zero-coupon securities are securities that are sold at a discount to par value and on which interest payments are not made during the life of the security. Upon maturity, the holder is entitled to receive the par value of the security. Payment-in-kind securities are securities that have interest payable by delivery of additional securities. Upon maturity, the holder is entitled to receive the aggregate par value of the securities. A Fund accrues income with respect to zero-coupon and payment-in-kind securities prior to the receipt of cash payments. Even though periodic interest payments are not made on such securities, tax rules require the Fund to distribute accrued income, which may require the Fund to liquidate securities at unfavorable prices or borrow money in order to make these distributions.

Leverage Risk. To the extent that a Fund borrows money or utilizes certain derivatives, it will be leveraged. Leveraging generally exaggerates the effect on NAV of any increase or decrease in the market value of the Fund’s portfolio securities.

Short History of an Active Market/No Guarantee of Active Trading Market. Certain Funds are recently organized series of an investment company. While Shares are listed on NYSE Arca, there can be no assurance that active trading markets for the Shares will be maintained, especially for recently organized Funds. Van Eck Securities Corporation, the distributor of each Fund’s Shares (the “Distributor”), does not maintain a secondary market in the Shares.

Trading Issues. Trading in Shares on NYSE Arca may be halted due to market conditions or for reasons that, in the view of NYSE Arca, make trading in Shares inadvisable. In addition, trading in Shares on NYSE Arca is subject to trading halts caused by extraordinary market volatility pursuant to NYSE Arca’s “circuit breaker” rules. There can be no assurance that the requirements of NYSE Arca necessary to maintain the listing of a Fund will continue to be met or will remain unchanged.

TAX ADVANTAGED PRODUCT STRUCTURE

Unlike many conventional mutual funds which are only bought and sold at closing NAVs, the Shares of certain Funds have been designed to be tradable in a secondary market on an intra-day basis and to be created and redeemed in-kind, except for Market Vectors Emerging Markets Aggregate Bond ETF, Market Vectors Emerging Markets High Yield Bond ETF, Market Vectors Emerging Markets Local Currency Bond ETF, Market Vectors Fallen Angel High Yield Bond ETF, Market Vectors International High Yield Bond ETF, Market Vectors Investment Grade Floating Rate ETF, Market Vectors Renminbi Bond ETF and Market Vectors Treasury-Hedged High Yield Bond ETF whose Shares are created and redeemed partially or principally for cash, in Creation Units at each day’s market close. These in-kind arrangements are designed to mitigate the adverse effects on a Fund’s portfolio that could arise from frequent cash purchase and redemption transactions that affect the NAV of the Fund. Moreover, in contrast to conventional mutual funds, where frequent redemptions can have an adverse tax impact on taxable shareholders because of the need to sell portfolio securities which, in turn, may generate taxable gain, the in-kind redemption mechanism of certain Funds, to the extent used, generally is not expected to lead to a tax event for shareholders whose shares are not being redeemed.

PORTFOLIO HOLDINGS

A description of each Fund’s policies and procedures with respect to the disclosure of the Fund’s portfolio securities is available in the Fund’s SAI.

MANAGEMENT OF THE FUNDS

Board of Trustees. The Board of Trustees of the Trust has responsibility for the general oversight of the management of the Funds, including general supervision of the Adviser and other service providers, but is not involved in the day-to-day management of the Trust. A list of the Trustees and the Trust officers, and their present positions and principal occupations, is provided in the Funds' SAI.

Investment Adviser. Under the terms of an investment management agreement between the Trust and Van Eck Associates Corporation with respect to the Funds (the "Investment Management Agreement"), Van Eck Associates Corporation serves as the adviser to each Fund and, subject to the supervision of the Board of Trustees, is responsible for the day-to-day investment management of each Fund. As of June 30, 2014, the Adviser managed approximately \$34.45 billion in assets. The Adviser has been an investment adviser since 1955 and also acts as adviser or sub-adviser to other mutual funds, ETFs, other pooled investment vehicles and separate accounts. The Adviser's principal business address is 335 Madison Avenue, 19th Floor, New York, New York 10017. A discussion regarding the Board of Trustees' approval of the Investment Management Agreement is available in the Trust's semi-annual report for the period ended October 31, 2013.

For the services provided to each Fund under the Investment Management Agreement, each Fund pays the Adviser monthly fees based on a percentage of each Fund's average daily net assets at the annual rate of 0.35% (with respect to Market Vectors Emerging Markets Aggregate Bond ETF, Market Vectors Emerging Markets Local Currency Bond ETF, Market Vectors Investment Grade Floating Rate ETF and Market Vectors Renminbi Bond ETF), 0.40% (with respect to Market Vectors BDC Income ETF, Market Vectors Emerging Markets High Yield Bond ETF, Market Vectors Fallen Angel High Yield Bond ETF, Market Vectors International High Yield Bond ETF, Market Vectors Mortgage REIT Income ETF and Market Vectors Preferred Securities ex Financials ETF) and 0.45% (with respect to Market Vectors Treasury-Hedged High Yield Bond ETF). From time to time, the Adviser may waive all or a portion of its fee. Until at least September 1, 2015, the Adviser has agreed to waive fees and/or pay Fund expenses to the extent necessary to prevent the operating expenses of each Fund (excluding acquired fund fees and expenses, interest expense, offering costs, trading expenses, taxes and extraordinary expenses) from exceeding 0.19% (with respect to Market Vectors Investment Grade Floating Rate ETF), 0.39% (with respect to Market Vectors Renminbi Bond ETF), 0.40% (with respect to Market Vectors BDC Income ETF, Market Vectors Emerging Markets High Yield Bond ETF, Market Vectors Fallen Angel High Yield Bond ETF, Market Vectors International High Yield Bond ETF, Market Vectors Mortgage REIT Income ETF and Market Vectors Preferred Securities ex Financials ETF), 0.47% (with respect to Market Vectors Emerging Markets Local Currency Bond ETF), 0.49% (with respect to Market Vectors Emerging Markets Aggregate Bond ETF) and 0.50% (with respect to Market Vectors Treasury-Hedged High Yield Bond ETF) of its average daily net assets per year. Offering costs excluded from the expense caps are: (a) legal fees pertaining to a Fund's Shares offered for sale; (b) SEC and state registration fees; and (c) initial fees paid for Shares of a Fund to be listed on an exchange.

Each Fund is responsible for all of its expenses, including the investment advisory fees, costs of transfer agency, custody, legal, audit and other services, interest, taxes, any distribution fees or expenses, offering fees or expenses and extraordinary expenses.

Manager of Managers Structure. With respect to Market Vectors BDC Income ETF, Market Vectors Emerging Markets High Yield Bond ETF, Market Vectors Fallen Angel High Yield Bond ETF, Market Vectors International High Yield Bond ETF, Market Vectors Renminbi Bond ETF and Market Vectors Treasury-Hedged High Yield Bond ETF, the Adviser and the Trust may rely on an exemptive order (the "Order") from the SEC that permits the Adviser to enter into investment sub-advisory agreements with unaffiliated sub-advisers without obtaining shareholder approval. The Adviser, subject to the review and approval of the Board of Trustees, may select one or more sub-advisers for Market Vectors BDC Income ETF, Market Vectors Emerging Markets High Yield Bond ETF, Market Vectors Fallen Angel High Yield Bond ETF, Market Vectors International High Yield Bond ETF, Market Vectors Renminbi Bond ETF and Market Vectors Treasury-Hedged High Yield Bond ETF and supervise, monitor and evaluate the performance of each sub-adviser.

The Order also permits the Adviser, subject to the approval of the Board of Trustees, to replace sub-advisers and amend investment sub-advisory agreements, including applicable fee arrangements, without shareholder approval whenever the Adviser and the Board of Trustees believe such action will benefit Market Vectors BDC Income ETF, Market Vectors Emerging Markets High Yield Bond ETF, Market Vectors Fallen Angel High Yield Bond ETF, Market Vectors International High Yield Bond ETF, Market Vectors Renminbi Bond ETF and Market Vectors Treasury-Hedged High Yield Bond ETF and their respective shareholders. The Adviser thus would have the responsibility (subject to the oversight of the Board of Trustees) to recommend the hiring and replacement of sub-advisers as well as the discretion to terminate any sub-adviser and reallocate Market Vectors BDC Income ETF's, Market Vectors Emerging Markets High Yield Bond ETF's, Market Vectors Fallen Angel High Yield Bond ETF's, Market Vectors International High Yield Bond ETF's, Market Vectors Renminbi Bond ETF's or Market Vectors Treasury-Hedged High Yield Bond ETF's assets for management among any other sub-adviser(s) and itself. This means that the Adviser would be able to reduce the sub-advisory fees and retain a larger portion of the management fee, or increase the sub-advisory fees and retain a smaller portion of the management fee. The Adviser would compensate each sub-adviser out of its management fee.

Administrator, Custodian and Transfer Agent. Van Eck Associates Corporation is the administrator for the Funds (the "Administrator"), and The Bank of New York Mellon is the custodian of each Fund's assets and provides transfer agency and fund accounting services to the Funds. The Administrator is responsible for certain clerical, recordkeeping and/or bookkeeping services which are provided pursuant to the Investment Management Agreement.

Distributor. Van Eck Securities Corporation is the distributor of the Shares. The Distributor will not distribute Shares in less than Creation Units, and does not maintain a secondary market in the Shares. The Shares are traded in the secondary market.

PORTFOLIO MANAGERS

The portfolio managers who currently share joint responsibility for the day-to-day management of each of Market Vectors Emerging Markets Aggregate Bond ETF's, Market Vectors Emerging Markets High Yield Bond ETF's, Market Vectors Emerging Markets Local Currency Bond ETF's, Market Vectors Fallen Angel High Yield Bond ETF's, Market Vectors International High Yield Bond ETF's, Market Vectors Investment Grade Floating Rate ETF's, Market Vectors Renminbi Bond ETF's and Market Vectors Treasury-Hedged High Yield Bond ETF's portfolios are Michael F. Mazier and Francis G. Rodilosso. The portfolio managers who currently share joint responsibility for the day-to-day management of each of Market Vectors BDC Income ETF's, Market Vectors Mortgage REIT Income ETF's and Market Vectors Preferred Securities ex Financials ETF's portfolios are Hao Hung (Peter) Liao and George Cao.

Mr. Mazier has been employed by the Adviser since August 2007 as a senior fixed income strategist and portfolio manager. Prior to joining the Adviser, Mr. Mazier served as a bond analyst in the Fixed Income Research Department of Morgan Stanley. He was also Vice President at Merrill Lynch Global Research Department, where he covered closed-end funds. Mr. Mazier graduated from Syracuse University in 1983 with a Bachelor of Science majoring in Electrical Engineering; graduated from Villanova University in 1986 with a Master of Science in Computer Engineering; and graduated from Columbia Business School in 1990 with a Master of Business Administration. Mr. Rodilosso has been employed by the Adviser as a portfolio manager since March 2012. Mr. Rodilosso graduated from Princeton University in 1990 with a Bachelor of Arts and from the Wharton School of Business in 1993 with a Masters of Business Administration. Prior to joining the Adviser, Mr. Rodilosso was Managing Director, Global Emerging Markets at The Seaport Group (January 2010 to March 2012), Founding Partner of Soundbrook Capital, LLC (June 2008 to December 2009) and Managing Director, Portfolio Manager and Head of Risk Management at Greylock Capital Management (2001 to 2008). Mr. Liao has been employed by the Adviser since the summer of 2004 as an Analyst. Mr. Cao has been employed by the Adviser since December 2007 as a Senior Analyst. Prior to joining the Adviser, he served as Controller of Operations Administrations Division and Corporate Safety (September 2006–December 2007) and a Senior Finance Associate (August 2004–August 2006) for United Airlines. Each of Messrs. Cao, Liao and Mazier serve as a portfolio manager of other funds of the Trust. Each of Messrs. Liao and Mazier also serve as a portfolio manager for certain other investment companies advised by the Adviser. See the Funds' SAI for additional information about the portfolio managers' compensation, other accounts managed by the portfolio managers and their respective ownership of Shares.

SHAREHOLDER INFORMATION

DETERMINATION OF NAV

The NAV per Share for each Fund is computed by dividing the value of the net assets of the Fund (*i.e.*, the value of its total assets less total liabilities) by the total number of Shares outstanding. Expenses and fees, including the management fee, are accrued daily and taken into account for purposes of determining NAV. The NAV of each Fund is determined each business day as of the close of trading (ordinarily 4:00 p.m. Eastern time) on the New York Stock Exchange. Any assets or liabilities denominated in currencies other than the U.S. dollar are converted into U.S. dollars at the current market rates on the date of valuation as quoted by one or more sources.

The values of each Fund's portfolio securities are based on the securities' closing prices on their local principal markets, where available. Due to the time difference between the United States and certain countries in which certain Funds invest, securities on these exchanges may not trade at times when Shares of a Fund will trade. In the absence of a last reported sales price, or if no sales were reported, and for other assets for which market quotes are not readily available, values may be based on quotes obtained from a quotation reporting system, established market makers or by an outside independent pricing service. Fixed income securities are normally valued on the basis of quotes from brokers or dealers, established market makers or an outside independent pricing service using data reflecting the earlier closing of the principal markets for those securities. Short positions may be valued based on ask prices obtained from such sources in the absence of a last reported sales price for the shorted security. Prices obtained by an outside independent pricing service may use information provided by market makers or estimates of market values obtained from yield data related to investments or securities with similar characteristics and may use a

computerized grid matrix of securities and its evaluations in determining what it believes is the fair value of the portfolio securities. Short-term investments having a maturity of 60 days or less are valued at amortized cost. If a market quotation for a security is not readily available or the Adviser believes it does not otherwise accurately reflect the market value of the security at the time a Fund calculates its NAV, the security will be fair valued by the Adviser in accordance with the Trust's valuation policies and procedures approved by the Board of Trustees. Each Fund may also use fair value pricing in a variety of circumstances, including but not limited to, situations where the value of a security in the Fund's portfolio has been materially affected by events occurring after the close of the market on which the security is principally traded (such as a corporate action or other news that may materially affect the price of a security) or trading in a security has been suspended or halted. In addition each Fund currently expects that it will fair value certain of the foreign securities held by the Fund each day the Fund calculates its NAV, except those securities principally traded on exchanges that close at the same time the Fund calculates its NAV. Accordingly, a Fund's NAV is expected to reflect certain portfolio securities' fair values rather than their market prices at the time the exchanges on which they principally trade close. Fair value pricing involves subjective judgments and it is possible that a fair value determination for a security is materially different than the value that could be realized upon the sale of the security. In addition, fair value pricing could result in a difference between the prices used to calculate a Fund's NAV and the prices used by the Fund's respective Index. This may adversely affect a Fund's ability to track its respective Index. With respect to securities that are traded in foreign markets, the value of a Fund's portfolio securities may change on days when you will not be able to purchase or sell your Shares.

BUYING AND SELLING EXCHANGE-TRADED SHARES

The Shares of the Funds are listed on NYSE Arca. If you buy or sell Shares in the secondary market, you will incur customary brokerage commissions and charges and may pay some or all of the spread between the bid and the offered price in the secondary market on each leg of a round trip (purchase and sale) transaction. In times of severe market disruption or low trading volume in a Fund's Shares, this spread can increase significantly. It is anticipated that the Shares will trade in the secondary market at prices that may differ to varying degrees from the NAV of the Shares. During periods of disruptions to creations and redemptions or the existence of extreme market volatility, the market prices of Shares are more likely to differ significantly from the Shares' NAV.

The Depository Trust Company ("DTC") serves as securities depository for the Shares. (The Shares may be held only in book-entry form; stock certificates will not be issued.) DTC, or its nominee, is the record or registered owner of all outstanding Shares. Beneficial ownership of Shares will be shown on the records of DTC or its participants (described below). Beneficial owners of Shares are not entitled to have Shares registered in their names, will not receive or be entitled to receive physical delivery of certificates in definitive form and are not considered the registered holder thereof. Accordingly, to exercise any rights of a holder of Shares, each beneficial owner must rely on the procedures of: (i) DTC; (ii) "DTC Participants," *i.e.*, securities brokers and dealers, banks, trust companies, clearing corporations and certain other organizations, some of whom (and/or their representatives) own DTC; and (iii) "Indirect Participants," *i.e.*, brokers, dealers, banks and trust companies that clear through or maintain a custodial relationship with a DTC Participant, either directly or indirectly, through which such beneficial owner holds its interests. The Trust understands that under existing industry practice, in the event the Trust requests any action of holders of Shares, or a beneficial owner desires to take any action that DTC, as the record owner of all outstanding Shares, is entitled to take, DTC would authorize the DTC Participants to take such action and that the DTC Participants would authorize the Indirect Participants and beneficial owners acting through such DTC Participants to take such action and would otherwise act upon the instructions of beneficial owners owning through them. As described above, the Trust recognizes DTC or its nominee as the owner of all Shares for all purposes. For more information, see the section entitled "Book Entry Only System" in the Funds' SAI.

The NYSE Arca is open for trading Monday through Friday and is closed on weekends and the following holidays: New Year's Day, Martin Luther King, Jr. Day, Presidents' Day, Good Friday, Memorial Day, Independence Day, Labor Day, Thanksgiving Day and Christmas Day. Because non-U.S. exchanges may be open on days when a Fund does not price its Shares, the value of the securities in the Fund's portfolio may change on days when shareholders will not be able to purchase or sell the Fund's Shares.

Market Timing and Related Matters. The Funds impose no restrictions on the frequency of purchases and redemptions. The Board of Trustees considered the nature of each Fund (*i.e.*, a fund whose shares are expected to trade intra-day), that the Adviser monitors the trading activity of authorized participants for patterns of abusive trading, that the Funds reserve the right to reject orders that may be disruptive to the management of or otherwise not in the Funds' best interests, and that each Fund fair values certain of its securities. Given this structure, the Board of Trustees determined that it is not necessary to impose restrictions on the frequency of purchases and redemptions for the Funds at the present time.

DISTRIBUTIONS

Net Investment Income and Capital Gains. As a Fund shareholder, you are entitled to your share of such Fund's distributions of net investment income and net realized capital gains on its investments. Each Fund pays out substantially all of its net earnings to its shareholders as "distributions."

Each Fund typically earns income from dividends from stocks and/or interest from debt securities. These amounts, net of expenses, are typically passed along to Fund shareholders as dividends from net investment income. Each Fund generally realizes capital gains or losses whenever it sells securities. Net capital gains are distributed to shareholders as "capital gain distributions." Distributions from a Fund's net investment income, including any net short-term capital gains, if any, are taxable to you as ordinary income. Any long-term capital gains distributions you receive from a Fund are taxable as long-term capital gains.

Net investment income, if any, is typically distributed to shareholders monthly by each Fund (quarterly with respect to Market Vectors BDC Income ETF and Market Vectors Mortgage REIT Income ETF) while capital gains, if any, are typically distributed to shareholders at least annually. Dividends may be declared and paid more frequently to improve index tracking or to comply with the distribution requirements of the Internal Revenue Code. In addition, the Funds may determine to distribute at least annually amounts representing the full dividend yield net of expenses on the underlying investment securities, as if the Funds owned the underlying investment securities for the entire dividend period in which case some portion of each distribution may result in a return of capital, which, for tax purposes, is treated as a return of your investment in Shares.

Distributions in cash may be reinvested automatically in additional Shares of your Fund only if the broker through which you purchased Shares makes such option available.

TAX INFORMATION

As with any investment, you should consider how your Fund investment will be taxed. The tax information in this Prospectus is provided as general information. You should consult your own tax professional about the tax consequences of an investment in the Funds, including the possible application of foreign, state and local taxes. Unless your investment in a Fund is through a tax-exempt entity or tax-deferred retirement account, such as a 401(k) plan, you need to be aware of the possible tax consequences when: (i) a Fund makes distributions; (ii) you sell Shares in the secondary market or (iii) you create or redeem Creation Units.

Taxes on Distributions. As noted above, each Fund expects to distribute net investment income monthly (quarterly with respect to Market Vectors BDC Income ETF and Market Vectors Mortgage REIT Income ETF), and any net realized long-term or short-term capital gains, if any, annually. Each Fund may also pay a special distribution at any time to comply with U.S. federal tax requirements.

Distributions from a Fund's net investment income, including any net short-term gains, if any, are taxable to you as ordinary income. In general, your distributions are subject to U.S. federal income tax when they are paid, whether you take them in cash or reinvest them in a Fund. Distributions of net investment income are generally taxable as ordinary income. Whether distributions of capital gains represent long-term or short-term capital gains is determined by how long a Fund owned the investments that generated them, rather than how long you have owned your Shares. Distributions of net short-term capital gains in excess of net long-term capital losses, if any, are generally taxable as ordinary income. Distributions of net long-term capital gains in excess of net short-term capital losses, if any, that are properly reported as capital gain dividends are generally taxable as long-term capital gains. After 2012, long-term capital gains of a non-corporate shareholder are generally taxable at a maximum rate of 15% or 20%, depending on whether the shareholder's income exceeds certain threshold amounts (but the 25% capital gain tax rate will remain applicable to 25% rate gain distributions received by Market Vectors Mortgage REIT Income ETF).

The Funds, except for Market Vectors BDC Income ETF and Market Vectors Preferred Securities ex Financials ETF, do not expect that any of their distributions will be qualified dividends eligible for lower tax rates or for the corporate dividends received deduction. In the event that Market Vectors BDC Income ETF and Market Vectors Preferred Securities ex Financials ETF receive such a dividend and designate the distribution of such dividend as a qualified dividend, the dividend may be taxed at maximum capital gains rates of 15% or 20%, provided holding period and other requirements are met at both the shareholder and the Fund level. It is not expected that any significant portion of the Market Vectors BDC Income ETF's or Market Vectors Preferred Securities ex Financials ETF's distributions will be eligible for qualified dividend treatment.

Distributions in excess of a Fund's current and accumulated earnings and profits are treated as a tax-free return of your investment to the extent of your basis in the Shares, and generally as capital gain thereafter. A return of capital, which for tax purposes is treated as a return of your investment, reduces your basis in Shares, thus reducing any loss or increasing any gain on a subsequent taxable disposition of Shares. A distribution will reduce a Fund's NAV per Share and may be taxable to you as ordinary income or capital gain even though, from an economic standpoint, the distribution may constitute a return of capital.

SHAREHOLDER INFORMATION (continued)

Dividends, interest and gains from non-U.S. investments of the Funds may give rise to withholding and other taxes imposed by foreign countries. Tax conventions between certain countries and the United States may, in some cases, reduce or eliminate such taxes.

If more than 50% of a Fund's total assets at the end of its taxable year consist of foreign securities, the Fund may elect to "pass through" to its investors certain foreign income taxes paid by the Fund, with the result that each investor will (i) include in gross income, as an additional dividend, even though not actually received, the investor's pro rata share of the Fund's foreign income taxes, and (ii) either deduct (in calculating U.S. taxable income) or credit (in calculating U.S. federal income), subject to certain limitations, the investor's pro rata share of the Fund's foreign income taxes. It is expected that more than 50% of each Fund's assets will consist of foreign securities, except for Market Vectors BDC Income ETF, Market Vectors Mortgage REIT Income ETF, Market Vectors Fallen Angel High Yield Bond ETF, Market Vectors Investment Grade Floating Rate ETF, Market Vectors Preferred Securities ex Financials ETF and Market Vectors Treasury-Hedged High Yield Bond ETF.

Backup Withholding. A Fund may be required to withhold a percentage of your distributions and proceeds if you have not provided a taxpayer identification number or social security number or otherwise established a basis for exemption from backup withholding. The backup withholding rate for individuals is currently 28%. This is not an additional tax and may be refunded, or credited against your U.S. federal income tax liability, provided certain required information is furnished to the Internal Revenue Service.

Taxes on the Sale or Cash Redemption of Exchange Listed Shares. Currently, any capital gain or loss realized upon a sale of Shares is generally treated as long term capital gain or loss if the Shares have been held for more than one year and as a short term capital gain or loss if held for one year or less. However, any capital loss on a sale of Shares held for six months or less is treated as long-term capital loss to the extent that capital gain dividends were paid with respect to such Shares. The ability to deduct capital losses may be limited. To the extent that a shareholder's Shares are redeemed for cash, this is normally treated as a sale for tax purposes.

Taxes on Creations and Redemptions of Creation Units. A person who exchanges securities for Creation Units generally will recognize a gain or loss. The gain or loss will be equal to the difference between the market value of the Creation Units at the time of exchange and the sum of the exchanger's aggregate basis in the securities surrendered and the amount of any cash paid for such Creation Units. A person who exchanges Creation Units for securities will generally recognize a gain or loss equal to the difference between the exchanger's basis in the Creation Units and the sum of the aggregate market value of the securities received. The Internal Revenue Service, however, may assert that a loss realized upon an exchange of primarily securities for Creation Units cannot be deducted currently under the rules governing "wash sales," or on the basis that there has been no significant change in economic position. Persons exchanging securities for Creation Units or redeeming Creation Units should consult their own tax adviser with respect to whether wash sale rules apply and when a loss might be deductible and the tax treatment of any creation or redemption transaction.

Under current U.S. federal income tax laws, any capital gain or loss realized upon a redemption (or creation) of Creation Units is generally treated as long-term capital gain or loss if the Shares (or securities surrendered) have been held for more than one year and as a short-term capital gain or loss if the Shares (or securities surrendered) have been held for one year or less.

If you create or redeem Creation Units, you will be sent a confirmation statement showing how many Shares you created or sold and at what price.

Medicare Tax. An additional 3.8% Medicare tax is imposed on certain net investment income (including ordinary dividends and capital gain distributions received from a Fund and net gains from redemptions or other taxable dispositions of Fund Shares) of U.S. individuals, estates and trusts to the extent that such person's "modified adjusted gross income" (in the case of an individual) or "adjusted gross income" (in the case of an estate or trust) exceeds certain threshold amounts.

Non-U.S. Shareholders. If you are not a citizen or resident alien of the United States or if you are a non-U.S. entity, a Fund's ordinary income dividends (which include distributions of net short-term capital gains) will generally be subject to a 30% U.S. withholding tax, unless a lower treaty rate applies or unless such income is effectively connected with a U.S. trade or business.

As part of the Foreign Account Tax Compliance Act, ("FATCA"), a Fund may be required to impose a 30% withholding tax on certain types of U.S. sourced income (e.g., dividends, interest, and other types of passive income) paid effective July 1, 2014, and proceeds from the sale or other disposition of property producing U.S. sourced income paid effective January 1, 2017 to (i) foreign financial institutions ("FFI's"), including non-U.S. investment funds, unless they agree to collect and disclose to the Internal Revenue Service ("IRS") information regarding their direct and indirect U.S. account holders and (ii) certain nonfinancial foreign entities ("NFFE's"), unless they certify certain information regarding their direct and indirect U.S. owners. To avoid possible withholding, FFI's will need to enter into agreements with the IRS which state that they will provide the IRS information, including the names, account numbers and balances, addresses and taxpayer identification numbers of U.S. account holders and comply with due diligence procedures with respect to the identification of U.S. accounts as well as agree to withhold tax on

certain types of withholdable payments made to non-compliant foreign financial institutions or to applicable foreign account holders who fail to provide the required information to the IRS, or similar account information and required documentation to a local revenue authority, should an applicable intergovernmental agreement be implemented. NFFE's will need to provide certain information regarding each substantial U.S. owner or certifications of no substantial U.S. ownership, unless certain exceptions apply, or agree to provide certain information to the IRS.

While final FATCA rules have not been finalized, a Fund may be subject to the FATCA withholding obligation, and also will be required to perform due diligence reviews to classify foreign entity investors for FATCA purposes. Investors are required to agree to provide information necessary to allow a Fund to comply with the FATCA rules. If a Fund is required to withhold amounts from payments pursuant to FATCA, investors will receive distributions that are reduced by such withholding amounts.

Non-U.S. shareholders are advised to consult their tax advisors with respect to the particular tax consequences to them of an investment in the Funds, including the possible applicability of the U.S. estate tax.

The foregoing discussion summarizes some of the consequences under current U.S. federal income tax law of an investment in a Fund. It is not a substitute for personal tax advice. Consult your own tax advisor about the potential tax consequences of an investment in a Fund under all applicable tax laws.

INDEX PROVIDERS

The Emerging Markets Index is published by JPMorgan Securities Inc. ("J.P. Morgan"). The BDC Index, EM Aggregate Bond Index, Floating Rate Index, Mortgage REITs Index, Renminbi Bond Index and Treasury-Hedged High Yield Bond Index are published by Market Vectors Index Solutions GmbH ("MVIS"), which is a wholly owned subsidiary of the Adviser. The Emerging Markets High Yield Index, Fallen Angel Index and High Yield Index are published by BofA Merrill Lynch ("Merrill Lynch"). The Preferred Securities Index is published by Wells Fargo & Company ("Wells Fargo"). J.P. Morgan, MVIS, Merrill Lynch and Wells Fargo are referred to herein as the "Index Providers." The Index Providers do not sponsor, endorse, or promote the Funds and bear no liability with respect to the Funds or any security.

The BDC Index is a rules based, modified capitalization weighted, float adjusted index intended to give investors a means of tracking the overall performance of BDCs. To be eligible for the BDC Index and qualify as a BDC, a company must be organized under the laws of, and have its principal place of business in, the United States, be registered with the SEC and have elected to be regulated as a BDC under the 1940 Act.

Non-constituent stocks must have a market capitalization of greater than \$150 million as of the end of the month prior to the month in which a rebalancing date occurs to be eligible for the BDC Index. Current components whose market capitalizations fall below \$75 million as of the end of the month prior to the month in which a rebalancing date occurs will no longer be eligible for the BDC Index. Stocks must have a three-month average daily trading volume value of at least \$1 million to be eligible for the BDC Index and issuers of such stocks must have traded at least 250,000 shares each month over the last six months. Only shares that trade on a recognized U.S. exchange may qualify (e.g., stocks must be “reported securities” under Rule 11Aa3-1 under the Securities Exchange Act of 1934, as amended (the “Exchange Act”)).

As of June 30, 2014, the BDC Index included 28 securities of companies with a market capitalization range of between approximately \$99.2 million to \$5.3 billion and a weighted average market capitalization of \$2.0 billion. These amounts are subject to change.

The BDC Index is calculated and maintained by Solactive AG (formerly known as Structured Solutions AG) on behalf of the Index Provider. Index values are calculated daily and are disseminated every 15 seconds between the hours of approximately 7:00 p.m. and 4:40 p.m. (Eastern time).

The BDC Index is calculated using a capitalization weighting methodology, adjusted for float, which is modified so as to facilitate compliance with the diversification requirements of Subchapter M of the Internal Revenue Code. The BDC Index is reconstituted quarterly, at the close of business on the third Friday in March, June, September and December, and companies are added and/or deleted based upon the BDC Index eligibility criteria. Companies with recent stock exchange listings (*i.e.*, recent initial public offerings) may be added to the BDC Index on a quarterly basis, provided the companies meet all eligibility criteria and have been trading since at least the last trading day of the month prior to the review snapshot dates (*i.e.*, the last trading day in February, May, August or November). The share weights of the BDC Index components are adjusted on a quarterly basis (every third Friday in a quarter-end month).

Rebalancing data, including constituent weights and related information, is announced on the second Friday of the calendar quarter.

The EM Aggregate Bond Index is comprised of sovereign bonds and corporate bonds denominated in U.S. dollars, Euros or local emerging market currencies. As of June 30, 2014, emerging markets countries represented in the EM Aggregate Bond Index include Angola, Argentina, Azerbaijan, Bahrain, Bangladesh, Barbados, Belarus, Belize, Bolivia, Bosnia and Herzegovina, Brazil, Bulgaria, Chile, China, Colombia, Costa Rica, Côte d'Ivoire, Croatia, Czech Republic, Dominican Republic, Ecuador, Egypt, El Salvador, Gabon, Georgia, Ghana, Guatemala, Honduras, Hong Kong, Hungary, India, Indonesia, Iraq, Israel, Jamaica, Jordan, Kazakhstan, Kenya, Kuwait, Latvia, Lebanon, Lithuania, Malawi, Malaysia, Mexico, Mongolia, Morocco, Namibia, Nigeria, Oman, Pakistan, Panama, Paraguay, Peru, Philippines, Poland, Qatar, Romania, Russia, Saudi Arabia, Senegal, Serbia, South Africa, Sri Lanka, Tanzania, Thailand, Tunisia, Turkey, Ukraine, United Arab Emirates, Uruguay, Venezuela, Vietnam and Zambia. The EM Aggregate Bond Index includes both investment grade and below investment grade rated securities. Rule 144A securities, both those with and without registration rights, are included in the EM Aggregate Bond Index. As of June 30, 2014, 22.84% of the EM Aggregate Bond Index consisted of below investment grade securities. As of June 30, 2014, the EM Aggregate Bond Index included approximately 2,045 bonds of 705 issuers and the weighted average maturity of the EM Aggregate Bond Index was 8.3 years.

Qualifying corporate and quasi-sovereign debt securities denominated in U.S. dollars, Euros or local currencies must have an amount outstanding equivalent to at least \$300 million in U.S. dollars. Qualifying sovereign debt securities denominated in U.S. dollars or Euros must have an amount outstanding equivalent to at least \$500 million in U.S. dollars. Qualifying local currency sovereign debt securities must have an amount outstanding equivalent to at least \$1 billion in U.S. dollars (*i.e.*, after imposing constituent level filters on amount outstanding, remaining term to maturity, etc.).

The EM Aggregate Bond Index uses a modified market cap weighting methodology, which involves categorizing each bond in the EM Aggregate Bond Index into one of the following categories: (1) U.S. dollar or Euro-denominated corporate and quasi-sovereign bonds; (2) local currency-denominated corporate and quasi-sovereign bonds; (3) U.S. dollar or Euro-denominated sovereign bonds; and (4) local-currency-denominated sovereign bonds (each, a "Currency Category").

1. Weightings are capped at 3.00% per issuer (based on amount outstanding) of corporate bonds and quasi-sovereign debt and the excess weight shall be re-distributed to the other corporate and quasi-sovereign bond Currency Category.
2. Weightings per country (of risk) are capped at 10.00% within each Currency Category and the excess weight shall be re-distributed proportionally across all other uncapped countries in the same Currency Category.
3. Weightings are capped at 50.00% per Currency Category and the excess weight shall be re-distributed proportionally across all other uncapped Currency Categories.

The steps 1-3 are repeated until final weightings are capped at 3.00% maximum per issuer of corporate bonds and quasi-sovereign debt, 10.00% maximum per country (of risk) within each category and 50.00% maximum per country.

The EM Aggregate Bond Index is rebalanced monthly as of the close of business on the final trading day of each month.

The Emerging Markets High Yield Index is comprised of U.S. dollar denominated bonds issued by non-sovereign emerging market issuers that are rated BB1 or lower (based on an average of ratings from Moody's, S&P and Fitch) and that are issued in the major domestic and Eurobond markets. If only two of these agencies rate a bond, then the average rating is based on the average of the two ratings. If only one agency rates a bond, that rating is used for considering Emerging Markets High Yield Index eligibility. In order to qualify for inclusion in the Emerging Markets High Yield Index, an issuer must have risk exposure to countries other than members of the FX Group of Ten, all Western European countries and territories of the United States and Western European countries. The FX Group of Ten includes all Euro members, Australia, Canada, Japan, New Zealand, Norway, Sweden, Switzerland, the United Kingdom and the United States. In addition, bonds must have at least 18 months to final maturity at the time of issuance, at least one year remaining to final maturity, a fixed coupon and at least \$300 million in outstanding face value to be included in the Emerging Markets High Yield Index. The Emerging Markets High Yield Index includes corporate and quasi-government bonds of qualifying countries, but excludes sovereign and supranational bonds. Original issue zero coupon bonds, "global" securities (i.e., bonds issued simultaneously in the eurobond and U.S. domestic bond markets), Rule 144A securities, both with and without registration rights, and payment-in-kind securities, including toggle notes, qualify for inclusion in the Emerging Markets High Yield Index. Payment in-kind securities pay distributions or interest in the form of additional securities. Toggle notes are a type of payment-in-kind bond where the issuer has the option to make coupon payments in cash or with additional bonds. Callable perpetual securities qualify provided they are at least one year from the first call date. A callable perpetual security is a type of bond that has no maturity date but may be redeemed by the issuer at certain times. Fixed-to-floating rate securities also qualify provided they are callable within the fixed rate period and are at least one year from the last call prior to the date the bond transitions from a fixed to a floating rate security. Contingent capital securities are included in the Emerging Markets High Yield Index provided they do not have an automatic common equity conversion feature; those securities with triggers activated by a regulatory authority, including conversions into equity, qualify for inclusion. Also qualifying for inclusion are contingent capital securities with principal write-down triggers. Hybrid capital securities qualify for the Emerging Markets High Yield Index, including those potentially converting into preference shares, those with both cumulative and non-cumulative coupon deferral provisions, and those with alternative coupon satisfaction mechanisms. Defaulted securities, equity-linked securities and securities issued or marketed primarily to retail investors are excluded from the Emerging Markets High Yield Index.

The Emerging Markets High Yield Index is a subset of The BofA Merrill Lynch US Emerging Markets Liquid Corporate Plus Index. The BofA Merrill Lynch US Emerging Markets Liquid Corporate Plus Index constituents are capitalization-weighted subject to a 10% country cap and a 2% issuer cap. Countries and issuers that exceed the caps are reduced to 10% and 2%, respectively, and the face value of each of their bonds is adjusted on a pro-rata basis. In the event the BofA Merrill Lynch US Emerging Markets Liquid Corporate Plus Index has fewer than 10 countries, or fewer than 50 issuers, each is equally weighted and the face values of their respective bonds are increased or decreased on a pro-rata basis. As a subset of a larger index, the Emerging Markets High Yield Index constituents are set to the weights as calculated for the BofA Merrill Lynch US Emerging Markets Liquid Corporate Plus Index and reweighted proportionally.

Accrued interest is calculated assuming next-day settlement. Cash flows from bond payments that are received during each month are retained in the Emerging Markets High Yield Index until the end of the month and then are removed as part of the rebalancing. Cash does not earn any reinvestment income while it is held in the Emerging Markets High Yield Index.

The Emerging Markets High Yield Index is rebalanced on the last calendar day of each month, based on information available up to and including the third business day before the last business day of the month. No changes are made to constituent holdings other than on month end rebalancing dates.

As of the date of June 30, 2014, the Emerging Markets High Yield Index included approximately 436 bonds of 266 issuers from the following countries: Argentina, Azerbaijan, Bahrain, Bangladesh, Barbados, Brazil, Chile, China, Colombia, Costa Rica, Croatia, Dominican Republic, Egypt, El Salvador, Georgia, Guatemala, Hong Kong, Hungary, India, Indonesia, Israel, Jamaica, Kazakhstan, Macau, Mexico, Mongolia, Morocco, Nigeria, Oman, Paraguay, Peru, the Philippines, Poland, Russia, Saudi Arabia, Singapore, South Africa, South Korea, Sri Lanka, Turkey, Ukraine, Uruguay, United Arab Emirates and Venezuela.

The Emerging Markets Index is designed to track the performance of bonds issued by emerging market governments and denominated in the local currency of the issuer. The Emerging Markets Index is designed to be investible and includes only those countries that are accessible by most of the international investor base. The Index Provider selects bonds from each of the emerging market countries set forth below that are fixed-rate, domestic currency government bonds with greater than 13 months to maturity. As of June 30, 2014, the Emerging Markets Index included 194 bonds of issuers from the following countries: Brazil, Chile, Colombia, Hungary, Indonesia, Malaysia, Mexico, Nigeria, Peru, Philippines, Poland, Romania, Russia, South Africa, Thailand and Turkey.

Countries eligible for inclusion in the Emerging Markets Index are countries whose gross national income (“GNI”) per capita is below the Index Income Ceiling (“IIC”) for three consecutive years. IIC is defined as GNI per capita level that is adjusted every year by the growth rate of the World GNI per capita. Current IIC level is U.S.\$19,713 as of July 2014 (Previous level was U.S.\$18,690 in 2013). A country is eligible for exclusion from the Emerging Markets Index if its GNI per capita is above the IIC for three consecutive years and its sovereign credit rating is A-/A3/A- or above for three consecutive years. Changes in country eligibility may warrant the re-categorization of countries into and out of the Emerging Markets Index. The Emerging Markets Index excludes countries with explicit capital controls, but does not factor in regulatory/tax hurdles in assessing eligibility.

The maximum weight to a country in the Emerging Markets Index is capped at 10%, the minimum is 3%. The cap is applied monthly on each rebalance day. The excess is redistributed in proportion to the market capitalizations of the other countries in the Emerging Markets Index with weightings of less than 10%, which preserves the relative weightings of the other markets in the Emerging Markets Index.

The Emerging Markets Index rebalances on the first weekday of each month. The Emerging Markets Index is weighted by the component countries’ aggregate normalized market capitalization (dirty price times par outstanding), subject to the aforementioned 10% country cap. The weights change monthly on each rebalance day, and those weights remain unchanged until the following month. Accrued interest is assigned to the bonds in the Emerging Markets Index according to the specific convention of each country’s market, and this interest is settlement adjusted.

The Emerging Markets Index is calculated daily. Total returns are calculated based on the sum of price changes, gain/loss on repayments of principal, and coupon received or accrued, expressed as a percentage of beginning market value, adjusted for currency movements.

The following types of bonds are excluded from the Emerging Markets Index: floating rate bonds, inflation-linked bonds, capitalization/amortizing bonds, callable bonds, convertible bonds and puttable bonds.

PricingDirect Inc., a market-based professional valuation service and a wholly owned subsidiary of J.P. Morgan Chase & Co, is utilized as the primary source for instrument level pricing ensuring transparency around pricing sourcing and consistency/accuracy of index constituent valuations. FX spot and forward levels are sourced from 4PM London closing marks from WM/Reuters.

The Fallen Angel Index is comprised of below investment grade corporate bonds denominated in U.S. dollars that were rated investment grade at the time of issuance. Qualifying securities must be issued in the U.S. domestic market and have a below investment grade rating (based on an average of ratings from Moody's, S&P and Fitch). If only two of these agencies rate a bond, then the average rating is based on the average of the two ratings. If only one agency rates a bond, that rating is used for considering Fallen Angel Index eligibility. The Fallen Angel Index includes bonds issued by both U.S. and non-U.S. issuers. The country of risk of qualifying issuers must be a member of the FX Group of Ten, a western European nation, or a territory of the US or a Western European nation. The FX Group of Ten includes all Euro members, Australia, Canada, Japan, New Zealand, Norway, Sweden, Switzerland, the United Kingdom and the United States.

Qualifying securities must have at least 18 months to final maturity at time of issuance, at least one year remaining to final maturity, a fixed coupon schedule and a minimum amount outstanding of \$100 million. Original issue zero coupon bonds, Rule 144A securities, both with and without registration rights, and payment-in-kind securities, including toggle notes, qualify for inclusion in the Fallen Angel Index. Payment-in-kind securities pay distributions or interest in the form of additional securities. Toggle notes are a type of payment-in-kind bond where the issuer has the option to make coupon payments in cash or with additional bonds. Callable perpetual securities qualify provided they are at least one year from the first call date. A callable perpetual security is a type of bond that has no maturity date but may be redeemed by the issuer at certain times. Fixed-to-floating rate securities also qualify provided they are callable within the fixed rate period and are at least one year from the last call prior to the date the bond transitions from a fixed to a floating rate security. Contingent capital securities, including those with automatic principal write-down provisions, are included in the Fallen Angel Index provided they do not have an automatic common equity conversion, unless the conversion is activated by a regulatory authority in which case they are included. Other hybrid capital securities, such as those that potentially convert into preference shares, those with both cumulative and non-cumulative coupon deferral provisions, and those with alternative coupon satisfaction mechanisms, are also included in the Fallen Angel Index. Securities issued primarily to retail investors, equity-linked securities, hybrid securitized corporates, Eurodollar bonds (USD bonds not issued in the U.S. domestic market), taxable and tax-exempt U.S. municipal, warrant-bearing, dividends-received deduction ("DRD")-eligible and defaulted securities are excluded from the Fallen Angel Index. DRD-eligible securities are securities whose distributions may be eligible for the dividends-received deduction.

Fallen Angel Index constituents are capitalization-weighted based on their current amount outstanding. Accrued interest is calculated assuming next-day settlement. Cash flows from bond payments that are received during each month are retained in the Fallen Angel Index until the end of the month and then are removed as part of the rebalancing. Cash does not earn any reinvestment income while it is held in the Fallen Angel Index.

The Fallen Angel Index is rebalanced on the last calendar day of the month, based on information available up to and including the third business day before the last business day of each month. Issues that meet the qualifying criteria are included in the Fallen Angel Index for the following month. No changes are made to constituent holdings other than on month-end rebalancing dates.

As of June 30, 2014, the Fallen Angel Index included 316 below investment grade bonds of 132 issuers from the following countries: Australia, Canada, Finland, France, Germany, Ireland, Italy, Japan, Luxembourg, the Netherlands, Norway, Portugal, Spain, the United Kingdom and the United States.

The High Yield Index tracks the performance of below investment grade debt issued by corporations located throughout the world (which may include emerging market countries) excluding the United States denominated in Euros, U.S. dollars, Canadian dollars or pound sterling issued in the major domestic or eurobond markets. Qualifying securities must have a below investment grade rating (based on an average of ratings from Moody's, S&P and Fitch). If only two of these agencies rate a bond, then the average rating is based on the average of the two ratings. If only one agency rates a bond, that rating is used for considering High Yield Index eligibility. Qualifying securities must have at least 18 months to final maturity at the time of issuance, at least one year remaining term to final maturity, a fixed coupon schedule and a minimum amount outstanding of \$100 million, €100 million, £50 million or C\$100 million. Eurodollar bonds (U.S. dollar bonds not issued in the U.S. domestic market) and Rule 144A securities, both with and without registration rights, qualify for inclusion in the High Yield Index. Original issue zero coupon bonds and payment-in-kind securities, including toggle notes, also qualify for inclusion. Payment-in-kind securities pay distributions or interest in the form of additional securities. Toggle notes are a type of payment-in-kind bond where the issuer has the option to make coupon payments in cash or with additional bonds. Callable perpetual securities qualify provided they are at least one year from the first call date. A callable perpetual security is a type of bond that has no maturity date but may be redeemed by the issuer at certain times. Fixed-to-floating rate securities also qualify provided they are callable within the fixed rate period and are at least one year from the last call prior to the date the bond transitions from a fixed to a floating rate security. Contingent capital securities are included High Yield Index provided they do not have an automatic common equity conversion feature; those securities with triggers activated by a regulatory authority, including conversions into equity, qualify for inclusion. Also qualifying for inclusion are contingent capital securities with principal write-down triggers. Hybrid capital securities qualify for the High Yield Index, including those potentially converting into preference shares, those with both cumulative and non-cumulative coupon deferral provisions, and those with alternative coupon satisfaction mechanisms. Taxable and tax-exempt U.S. municipal, DRD-eligible, equity-linked and defaulted securities are excluded from the High Yield Index. DRD-eligible securities are securities whose distributions may be eligible for the dividends-received deduction. Securities issued or marketed primarily to retail investors are also excluded from the High Yield Index.

High Yield Index constituents are capitalization-weighted, based on their current amount outstanding multiplied by the market price plus accrued interest, provided the total allocation to an individual issuer does not exceed 3%. Issuers that exceed the limit are reduced to 3% and the face value of each of their bonds is adjusted on a pro-rata basis. Similarly, the face values of bonds of all other issuers that fall below the 3% cap are increased on a pro-rata basis. In the event there are fewer than 34 issuers in the High Yield Index, each is equally weighted and the face values of their respective bonds are increased or decreased on a pro-rata basis.

Accrued interest is calculated assuming next-day settlement. Cash flows from bond payments that are received during each month are retained in the High Yield Index until the end of the month and then are removed as part of the rebalancing. Cash does not earn any reinvestment income while it is held in the High Yield Index. The High Yield Index is rebalanced on the last calendar day of the month, based on information available up to and including the third business day before the last business day of each month. No changes are made to constituent holdings other than on month end rebalancing dates.

As of June 30, 2014, the High Yield Index included 1,590 below investment grade securities of 798 issuers from the following countries: Argentina, Australia, Austria, Azerbaijan, Bahamas, Bahrain, Bangladesh, Barbados, Belgium, Bermuda, Brazil, Bulgaria, Canada, Cayman Islands, Chile, China, Colombia, Costa Rica, Croatia, Cyprus, Czech Republic, Denmark, Dominican Republic, Egypt, El Salvador, Finland, France, Georgia, Germany, Greece, Guatemala, Hong Kong, Hungary, India, Indonesia, Ireland, Israel, Italy, Jamaica, Japan, Jersey C.I., Kazakhstan, Luxembourg, Macau, Malaysia, Mexico, Mongolia, Morocco, the Netherlands, Nigeria, Norway, Oman, Paraguay, Peru, Philippines, Poland, Portugal, Romania, Russia, Saudi Arabia, Serbia, Singapore, Slovenia, South Africa, South Korea, Spain, Sri Lanka, Sweden, Switzerland, Thailand, Turkey, Ukraine, United Arab Emirates, United Kingdom, Uruguay, Venezuela and Vietnam.

The Floating Rate Index is designed to track the performance of U.S. investment grade floating rate notes with outstanding issue sizes of greater than or equal to \$500 million. The Floating Rate Index is comprised of U.S. dollar-denominated floating rate notes issued by corporate entities or similar commercial entities that are public reporting companies in the United States with at least one investment grade rating by one of Moody's, S&P, Fitch or a local rating agency and must not be rated "below investment grade" by any one of Moody's, S&P, Fitch or a local rating agency. As of June 30, 2014, the Floating Rate Index consisted of 302 notes of 121 issuers and approximately 20% of the Floating Rate Index consisted of Rule 144A securities.

To be eligible for inclusion in the Floating Rate Index, investment grade floating rate notes must be issued by issuers that are formed as corporations, limited liability companies and similar types of entities that are engaged in a financial or commercial enterprise. Notes issued by governments, sovereigns, quasi-sovereigns, not-for-profit entities and government backed entities are not eligible.

For purposes of selecting securities, the Floating Rate Index does not distinguish between affiliated and non-affiliated holders. Accordingly, securities would be deemed to be outstanding even if held entirely by affiliates of the issuer. Securities included in the Floating Rate Index may not be reportable via FINRA's Trade Reporting and Compliance Engine® (TRACE®). Eligible notes may, but are not required to be, listed on a U.S. securities exchange.

To be eligible for inclusion in the Floating Rate Index, securities must provide for payment in the regular course of business of interest or dividends although interest or dividends must be paid at floating rates. Instruments that provide for the ability to defer payment of dividends or coupons are eligible for inclusion in the Floating Rate Index, even if the deferral right is pre-established.

Floating Rate Index securities must be U.S. dollar-denominated. Issuers may be either U.S. based or foreign. Issuers or their guarantors must be publicly reporting companies under Sections 13 or 15(d) of the Securities Exchange Act of 1934.

Floating Rate Index securities may be publicly registered, exempt from registration under Section 3(a)(2) of the Securities Act, distributed to persons who are qualified institutional buyers under Rule 144A of the Securities Act or issued only on a private placement basis.

Floating Rate Index securities must be rated "investment grade" or above by Moody's, S&P or Fitch. "Investment grade" means a rating of "Baa3" or above by Moody's or a rating of "BBB-" or above by S&P and Fitch. To be eligible for inclusion in the Floating Rate Index, securities may not be rated "below investment grade" by one of the three of Moody's, S&P and Fitch. For this purpose "below investment grade" means "Ba1" or below by Moody's or "BB+" or below by S&P or Fitch.

Repackaged securities linked to a security, a basket of securities or an index, swaps, ETFs, preferred securities, convertible securities, notes with options or warrants attached, bearer bonds, Sukuk bonds, fixed to floating rate bonds, dual currency bonds and asset-backed or other structured securities are not eligible for inclusion in the Floating Rate Index.

Securities included in the Floating Rate Index must have a minimum of 0.5 years remaining to maturity.

The Floating Rate Index is calculated by Interactive Data Pricing and Reference Data, LLC ("IDC") and maintained by IDC with Wells Fargo Securities, LLC on behalf of the Index Provider. The Floating Rate Index values are calculated and disseminated at the end of each day on which the US bond markets are open for trading and excludes any day that is a recommended holiday for such markets, as published by the Securities Industry Financial Markets Association.

The Floating Rate Index uses a modified market cap weighting methodology that groups securities into three maturity buckets: longest one-third, middle one-third and shortest one-third by maturity, where a larger allocation is assigned to longer-maturity floating rate notes. The weight of any single constituent is capped at 2.00%. The Floating Rate Index is rebalanced monthly.

The Floating Rate Index is rebalanced monthly as of the close of business on the final trading day of each month. Adjustments to constituents will be announced four business days prior to the first business day of the next month after close of trading. The review will be based on closing data from five business days to the first business day of each month.

The Mortgage REITs Index is a rules based, modified capitalization weighted, float adjusted index intended to give investors a means of tracking the overall performance of publicly traded U.S. and non-U.S. REITs that derive at least 50% of their revenues (or, where applicable, have at least 50% of their assets) from mortgage-related activity. As of the date of this Prospectus, the Mortgage REITs Index is comprised of stocks of publicly traded U.S. REITs that derive at least 50% of their revenues (or, where applicable, have at least 50% of their assets) from mortgage-related activity. This includes companies or trusts that are primarily engaged in the purchase or service of commercial or residential mortgage loans or mortgage related securities, which may include mortgage-backed securities issued by private issuers and those issued or guaranteed by U.S. Government agencies, instrumentalities or sponsored entities.

Non-constituent stocks must have a market capitalization of greater than \$150 million as of the end of the month prior to the month in which a rebalancing date occurs to be eligible for the Mortgage REITs Index. Current components whose market capitalizations fall below \$75 million as of the end of the month prior to the month in which a rebalancing date occurs will no longer be eligible for the Mortgage REITs Index. Stocks must have a three month average daily trading volume value of at least \$1 million to be eligible for the Mortgage REITs Index and issuers of such stocks must have traded at least 250,000 shares each month over the last six months. Only shares that trade on a recognized domestic or international stock exchange may qualify (e.g., National Stock Market stocks must be “reported securities” under Rule 11Aa3-1 of the Exchange Act. Similar criteria and standards apply to stocks with foreign listings).

As of June 30, 2014, the Mortgage REITs Index included 24 securities of companies with a market capitalization range of between approximately \$484.1 million to \$10.8 billion and a weighted average market capitalization of \$4.8 billion. These amounts are subject to change.

The Mortgage REITs Index is calculated and maintained by Solactive AG (formerly known as Structured Solutions AG) on behalf of the Index Provider. Mortgage REITs Index values are calculated daily and are disseminated every 15 seconds between the hours of approximately 7:00 p.m. and 4:40 p.m. (Eastern time).

The Mortgage REITs Index is calculated using a capitalization weighting methodology, adjusted for float, which is modified so as to facilitate compliance with the diversification requirements of Subchapter M of the Internal Revenue Code. The Mortgage REITs Index is rebalanced quarterly, at the close of business on the third Friday in March, June, September and December, and companies are added and/or deleted based upon the Mortgage REITs Index eligibility criteria. Companies with recent stock exchange listings (i.e., recent initial public offerings) may be added to the Mortgage REITs Index on a quarterly basis, provided the companies meet all eligibility criteria and have been trading since at least the last trading day of the month prior to the review snapshot dates (i.e., the last trading day in February, May, August or November). The share weights of the Mortgage REITs Index components are adjusted on a quarterly basis (every third Friday in a quarter-end month).

Rebalancing data, including constituent weights and related information, is announced on the second Friday of the calendar quarter.

The Preferred Securities Index is designed to track the performance of convertible or exchangeable and non-convertible preferred securities listed on U.S. exchanges. The Preferred Securities Index is comprised of preferred securities listed on U.S. exchanges, including securities that, in the Index Provider's judgment, are functionally equivalent to preferred securities including, but not limited to, convertible securities, depositary preferred securities and perpetual subordinated debt, excluding securities with a "financial" industry sector classification per the Bloomberg Professional® service (collectively, "Preferred Securities"). Functionally equivalent securities to Preferred Securities are securities that are issued and trade in similar manner to traditional perpetual preferred securities. Preferred Securities may be subject to redemption or call provisions and may include those issued by small- and medium-capitalization companies. Preferred Securities issued by real estate investment trusts ("REITs") are not considered to be securities with a "financial" industry sector classification, and therefore may be included in the Preferred Securities Index.

Preferred Securities (or, in the case of convertible or exchangeable Preferred Securities, the securities into which they are convertible or exchangeable) must be listed on the NYSE, the NYSE Arca or NASDAQ. Preferred Securities must maintain a minimum par value of \$250 million or minimum of 10 million shares outstanding. For purposes of selecting securities, the Index Provider's Index Review Committee ("IRC") does not distinguish between affiliated and non-affiliated holders. Accordingly, securities would be deemed to be outstanding even if they are held entirely by affiliates of the issuer. Preferred Securities may have fixed or floating dividends or coupons, although dividends or coupons may be subject to deferral. Preferred Securities must be denominated in U.S. dollars. Issuers may be either U.S.-based or foreign-based. Preferred Securities must be publicly registered or exempt from registration under Section 3(a)(2) of the Securities Act. Unregistered, privately placed securities are not eligible for inclusion unless they are exchangeable for registered shares, assuming eligibility criteria are otherwise met. Preferred Securities do not include auction rate preferred securities, securities subject to sinking fund provisions, shares in closed-end funds, municipal securities, or repackaged securities linked to a security, a basket of securities or an index.

Preferred Securities are reviewed and qualified for Preferred Securities Index inclusion and removal by the IRC in accordance with the Preferred Securities Index rules and methodology. The IRC is responsible for oversight and review for rebalancing changes to the Preferred Securities Index. The IRC is also responsible for ensuring that the Preferred Securities Index complies with the Preferred Securities Index rules and methodology.

As of June 30, 2014, the Preferred Securities Index included 86 U.S.-listed securities of 52 issuers. The amounts are subject to change.

The Preferred Securities Index is reconstituted and rebalanced monthly as of the close of business on the final NYSE Arca trading day of each month (the "Monthly Rebalance Date"). Preferred Securities that have become ineligible since the previous rebalancing generally will be removed only at the next Monthly Rebalance Date except in the case of certain corporate actions or if the Preferred Security is delisted.

Adjustments to constituent Preferred Securities will be provided to the NYSE Arca no later than five business days prior to a Monthly Rebalancing Date. NYSE Arca will make this information publicly available on its website, via broadcast email and/or press release.

The Renminbi Bond Index is designed to track the performance of fixed-rate, offshore Chinese Renminbi (“RMB”)-denominated bonds that are investable to market participants outside of mainland China and issued by Chinese or non-Chinese corporate, governmental, quasi-governmental or supranational issuers (“RMB Bonds”). RMB Bonds included in the Renminbi Bond Index or the parent company of the RMB Bond issuer must have at least one investment grade rating by one of Moody’s, S&P, Fitch or a local rating agency and must not be rated “below investment grade” by any one of Moody’s, S&P, Fitch or a local rating agency. To be eligible for inclusion in the Renminbi Bond Index, RMB Bonds must have an amount outstanding of greater than or equal to 750 million RMB and a minimum of six months remaining to maturity. As of June 30, 2014, the Renminbi Bond Index consisted of 142 bonds from 56 issuers.

The Renminbi Bond Index uses a modified market capitalization weighting methodology. Issuer weightings are capped at 22.5% of the Renminbi Bond Index and the excess weight is re-distributed proportionally across all other Renminbi Bond Index constituents.

The Renminbi Bond Index is calculated and maintained by Solactive AG (formerly known as Structured Solutions AG) on behalf of the Index Provider. Pricing for currencies and bonds is as of 4:00 pm EST, the bond prices will be mid-prices. The Renminbi Bond Index values are calculated and disseminated at the end of each day when either the US bond market is open for trading or at least one of the index components of the Renminbi Bond Index is available for trading.

The Renminbi Bond Index is rebalanced monthly as of the close of business on the final trading day of the month. Adjustments to constituents will be announced four business days prior to the first business day of the next month after close of trading. The review will be based on closing data from five business days to the first business day of the next month.

The Treasury-Hedged High Yield Bond Index was designed to provide exposure to below investment grade corporate bonds, denominated in U.S. dollars, and, through the use of U.S. Treasury notes, to hedge against rising interest rates.

The Treasury-Hedged High Yield Bond Index is comprised of a “Long Portfolio” and a “Short Portfolio.” The “Long Portfolio” of the Treasury-Hedged High Yield Bond Index includes qualifying corporate bonds that must have a below investment grade (IG) rating (based on ratings from Moody’s, S&P and Fitch); a bond is eligible if it has either 2 or 3 high-yield (HY) ratings, 1 HY and 1 IG rating or 1 HY and no IG rating. The Treasury-Hedged High Yield Bond Index includes bonds, including callable bonds, issued by issuers incorporated in the United States. As of the date of June 30, 2014, approximately 27% of the Treasury-Hedged High Yield Bond Index is comprised of Rule 144A securities. As of June 30, 2014, the Treasury-Hedged High Yield Bond Index consisted of approximately 789 below investment grade bonds of 414 issuers.

Qualifying securities must have at least one year remaining term to final maturity, a fixed coupon schedule and a minimum amount outstanding of \$500 million. Original issue zero coupon bonds, Rule 144A securities, both with and without registration rights, and payment-in-kind securities, including toggle notes, qualify for inclusion in the Treasury-Hedged High Yield Bond Index. Payment-in-kind securities pay distributions or interest in the form of additional securities. Toggle notes are a type of payment-in-kind bond where the issuer has the option to defer an interest payment by agreeing to pay an increased coupon in the future. Callable perpetual securities qualify provided they are at least one year from the first call date. A callable perpetual security is a type of bond that has no maturity date but may be redeemed by the issuer at certain times. Fixed-to-floating rate securities also qualify provided they are callable within the fixed rate period and are at least one year from the last call prior to the date the bond transitions from a fixed to a floating rate security. Excluded from the Treasury-Hedged High Yield Bond Index are Eurodollar bonds (U.S. dollar-denominated bonds not issued in the U.S. domestic market), taxable and tax-exempt U.S. municipal, warrant-bearing and defaulted securities.

Long Portfolio Index constituents are modified market capitalization-weighted and issuers are capped at 3% and the excess weight shall be redistributed proportionately across the other Long Portfolio constituents.

The Short Portfolio of the Treasury-Hedged High Yield Bond Index includes a short position on the cheapest-to-deliver five-year U.S. Treasury note determined monthly as of the most recent rebalance date.

The Treasury-Hedged High Yield Bond Index is calculated and maintained by Interactive Data Pricing and Reference Data, LLC on behalf of the Index Provider. The Treasury-Hedged High Yield Bond Index values are calculated and disseminated at the end of each day when either the US bond market is open for trading or at least one of the components of the Treasury-Hedged High Yield Bond Index is available for trading.

The Long Portfolio and Short Portfolio of the Treasury-Hedged High Yield Bond Index are rebalanced as of the close of business on the last trading day of each month to where the absolute dollar amount of the short exposure is equivalent to the dollar amount of the Long Portfolio’s high-yield bond positions, based on information available up to and including the fifth business day before the last business day of the month. Issues that meet the qualifying criteria are included in the Treasury-Hedged High Yield Bond Index for the following month. Issues that no longer meet the criteria during the course of the month remain in the Treasury-Hedged High Yield Bond Index until the next month-end rebalancing at which point they are removed from the Treasury-Hedged High Yield Bond Index. The Short Portfolio of the Treasury-Hedged High Yield Bond Index includes a short position on the cheapest-to-deliver five-year Treasury note (*i.e.*, the Index position is expected to increase in value if the value of the Treasury note decreases, such as may occur when interest rates rise with respect to such Treasury note).

The Adviser has entered into a licensing agreement with each Index Provider to use each Fund's respective Index. Each Fund is entitled to use its respective Index pursuant to a sublicensing arrangement with the Adviser.

Copyright 2014 JPMorgan Chase & Co. All rights reserved. J.P. Morgan is the marketing name for JPMorgan Chase & Co., and its subsidiaries and affiliates worldwide. J.P. Morgan Securities Inc. is a member of NYSE and SIPC. JPMorgan Chase Bank, National Association is a member of FDIC. J.P. Morgan Futures Inc. is a member of the NFA. J.P. Morgan Securities Ltd. and J.P. Morgan plc are authorized by the FSA and members of the LSE. J.P. Morgan Europe Limited is authorized by the FSA. J.P. Morgan Equities Limited is a member of the Johannesburg Securities Exchange and is regulated by the FSB. J.P. Morgan Securities (Asia Pacific) Limited is registered as an investment adviser with the Securities & Futures Commission in Hong Kong and its CE number is AAJ321. J.P. Morgan Securities Singapore Private Limited is a member of Singapore Exchange Securities Trading Limited and is regulated by the Monetary Authority of Singapore ("MAS"). J.P. Morgan Securities Asia Private Limited is regulated by the MAS and the Financial Services Agency in Japan. J.P. Morgan Australia Limited (ABN 52 002 888 011) is a licensed securities dealer.

The Shares of the Market Vectors Emerging Markets Local Currency Bond ETF are not sponsored, endorsed, sold or promoted by J.P. Morgan. J.P. Morgan makes no representation or warranty, express or implied, to the owners of the Shares of the Market Vectors Emerging Markets Local Currency Bond ETF or any member of the public regarding the advisability of investing in securities generally, or in the Shares of the Market Vectors Emerging Markets Local Currency Bond ETF particularly, or the ability of the Emerging Markets Index to track general bond market performance. J.P. Morgan's only relationship to the Adviser is the licensing of the Emerging Markets Index which is determined, composed and calculated by J.P. Morgan without regard to the Adviser or the Shares of the Market Vectors Emerging Markets Local Currency Bond ETF. J.P. Morgan has no obligation to take the needs of the Adviser or the owners of the Shares of the Market Vectors Emerging Markets Local Currency Bond ETF into consideration in determining, composing or calculating the Emerging Markets Index. J.P. Morgan is not responsible for and has not participated in the determination of the timing of, prices at, or quantities of the Shares of the Market Vectors Emerging Markets Local Currency Bond ETF to be issued or in the determination or calculation of the equation by which the Shares of the Market Vectors Emerging Markets Local Currency Bond ETF are to be converted into cash. J.P. Morgan has no obligation or liability in connection with the administration, marketing or trading of the Shares of the Market Vectors Emerging Markets Local Currency Bond ETF.

THE EMERGING MARKETS INDEX AND SHARES OF THE MARKET VECTORS EMERGING MARKETS LOCAL CURRENCY BOND ETF ARE PROVIDED "AS IS" WITH ANY AND ALL FAULTS. J.P. MORGAN DOES NOT GUARANTEE THE AVAILABILITY, SEQUENCE, TIMELINESS, QUALITY, ACCURACY AND/OR THE COMPLETENESS OF THE EMERGING MARKETS INDEX AND/OR THE SHARES OF THE MARKET VECTORS EMERGING MARKETS LOCAL CURRENCY BOND ETF AND/OR ANY DATA INCLUDED THEREIN, OR OTHERWISE OBTAINED BY THE ADVISER, OWNERS OF THE SHARES OF THE MARKET VECTORS EMERGING MARKETS LOCAL CURRENCY BOND ETF, OR BY ANY OTHER PERSON OR ENTITY, FROM ANY USE OF THE EMERGING MARKETS INDEX AND/OR SHARES OF THE MARKET VECTORS EMERGING MARKETS LOCAL CURRENCY BOND ETF. J.P. MORGAN MAKES NO EXPRESS OR IMPLIED WARRANTIES, AND HEREBY EXPRESSLY DISCLAIMS ALL WARRANTIES OF MERCHANTABILITY OF FITNESS FOR A PARTICULAR PURPOSE OR USE WITH RESPECT TO THE EMERGING MARKETS INDEX OR ANY DATA INCLUDED THEREIN, OR OTHERWISE OBTAINED BY THE ADVISER, OWNERS OF SHARES OF THE MARKET VECTORS EMERGING MARKETS LOCAL CURRENCY BOND ETF, OR BY ANY OTHER PERSON OR ENTITY, FROM ANY USE OF THE EMERGING MARKETS INDEX AND/OR SHARES OF THE MARKET VECTORS EMERGING MARKETS LOCAL CURRENCY BOND ETF. THERE ARE NO REPRESENTATIONS OR WARRANTIES WHICH EXTEND BEYOND THE DESCRIPTION ON THE FACE OF THIS DOCUMENT, IF ANY. ALL WARRANTIES AND REPRESENTATIONS OF ANY KIND WITH REGARD TO THE EMERGING MARKETS INDEX AND/OR SHARES OF THE MARKET VECTORS EMERGING MARKETS LOCAL CURRENCY BOND ETF, ARE DISCLAIMED INCLUDING ANY IMPLIED WARRANTIES OF MERCHANTABILITY, QUALITY, ACCURACY, FITNESS FOR A PARTICULAR PURPOSE AND/OR AGAINST INFRINGEMENT AND/OR WARRANTIES AS TO ANY RESULTS TO BE OBTAINED BY AND/OR FROM THE USE OF THE EMERGING MARKETS INDEX AND/OR THE USE AND/OR THE PURCHASE OF THE SHARES OF THE MARKET VECTORS EMERGING MARKETS LOCAL CURRENCY BOND ETF. WITHOUT LIMITING ANY OF THE FOREGOING, IN NO EVENT SHALL J.P. MORGAN HAVE ANY LIABILITY FOR ANY SPECIAL, PUNITIVE, DIRECT, INDIRECT, OR CONSEQUENTIAL DAMAGES, INCLUDING LOSS OF PRINCIPAL AND/OR LOST PROFITS, EVEN IF NOTIFIED OF THE POSSIBILITY OF SUCH DAMAGES.

The Adviser has entered into a licensing agreement with MVIS to use each of the BDC Index, EM Aggregate Bond Index, Floating Rate Index, Mortgage REITs Index, Renminbi Bond Index and Treasury-Hedged High Yield Bond Index. Each of Market Vectors BDC Income ETF, Market Vectors Emerging Markets Aggregate Bond ETF, Market Vectors Investment Grade Floating Rate ETF, Market Vectors Mortgage REIT Income ETF, Market Vectors Renminbi Bond ETF and Market Vectors Treasury-Hedged High Yield Bond ETF is entitled to use its Index pursuant to a sub-licensing arrangement with the Adviser.

The Shares of Market Vectors BDC Income ETF, Market Vectors Emerging Markets Aggregate Bond ETF, Market Vectors Investment Grade Floating Rate ETF, Market Vectors Mortgage REIT Income ETF, Market Vectors Renminbi Bond ETF and Market Vectors Treasury-Hedged High Yield Bond ETF are not sponsored, endorsed, sold or promoted by MVIS. MVIS makes no

representation or warranty, express or implied, to the owners of Shares of Market Vectors BDC Income ETF, Market Vectors Emerging Markets Aggregate Bond ETF, Market Vectors Investment Grade Floating Rate ETF, Market Vectors Mortgage REIT Income ETF, Market Vectors Renminbi Bond ETF and Market Vectors Treasury-Hedged High Yield Bond ETF or any member of the public regarding the advisability of investing in securities generally or in the Shares of Market Vectors BDC Income ETF, Market Vectors Emerging Markets Aggregate Bond ETF, Market Vectors Investment Grade Floating Rate ETF, Market Vectors Mortgage REIT Income ETF, Market Vectors Renminbi Bond ETF and Market Vectors Treasury-Hedged High Yield Bond ETF particularly or the ability of the BDC Index, EM Aggregate Bond Index, Floating Rate Index, Mortgage REITs Index, Renminbi Bond Index and Treasury-Hedged High Yield Bond Index to track the performance of its respective securities market. MVIS's only relationship to the Adviser is the licensing of certain service marks and trade names and of the BDC Index, EM Aggregate Bond Index, Floating Rate Index, Mortgage REITs Index, Renminbi Bond Index and Treasury-Hedged High Yield Bond Index that is determined, composed and calculated by MVIS without regard to the Adviser or the Shares of Market Vectors BDC Income ETF, Market Vectors Emerging Markets Aggregate Bond ETF, Market Vectors Investment Grade Floating Rate ETF, Market Vectors Mortgage REIT Income ETF, Market Vectors Renminbi Bond ETF and Market Vectors Treasury-Hedged High Yield Bond ETF. MVIS has no obligation to take the needs of the Adviser or the owners of Shares of Market Vectors BDC Income ETF, Market Vectors Emerging Markets Aggregate Bond ETF, Market Vectors Investment Grade Floating Rate ETF, Market Vectors Mortgage REIT Income ETF, Market Vectors Renminbi Bond ETF and Market Vectors Treasury-Hedged High Yield Bond ETF into consideration in determining, composing or calculating the BDC Index, EM Aggregate Bond Index, Floating Rate Index, Mortgage REITs Index, Renminbi Bond Index and Treasury-Hedged High Yield Bond Index. MVIS is not responsible for and has not participated in the determination of the timing of, prices at, or quantities of the Shares of Market Vectors BDC Income ETF, Market Vectors Emerging Markets Aggregate Bond ETF, Market Vectors Investment Grade Floating Rate ETF, Market Vectors Mortgage REIT Income ETF, Market Vectors Renminbi Bond ETF and Market Vectors Treasury-Hedged High Yield Bond ETF to be issued or in the determination or calculation of the equation by which the Shares of Market Vectors BDC Income ETF, Market Vectors Emerging Markets Aggregate Bond ETF, Market Vectors Investment Grade Floating Rate ETF, Market Vectors Mortgage REIT Income ETF, Market Vectors Renminbi Bond ETF and Market Vectors Treasury-Hedged High Yield Bond ETF are to be converted into cash. MVIS has no obligation or liability in connection with the administration, marketing or trading of the Shares of Market Vectors BDC Income ETF, Market Vectors Emerging Markets Aggregate Bond ETF, Market Vectors Investment Grade Floating Rate ETF, Market Vectors Mortgage REIT Income ETF, Market Vectors Renminbi Bond ETF and Market Vectors Treasury-Hedged High Yield Bond ETF.

MVIS DOES NOT GUARANTEE THE ACCURACY AND/OR THE COMPLETENESS OF THE BDC INDEX, EM AGGREGATE BOND INDEX, FLOATING RATE INDEX, MORTGAGE REITS INDEX, RENMINBI BOND INDEX AND TREASURY-HEDGED HIGH YIELD BOND INDEX OR ANY DATA INCLUDED THEREIN AND MVIS SHALL HAVE NO LIABILITY FOR ANY ERRORS, OMISSIONS, OR INTERRUPTIONS THEREIN. MVIS MAKES NO WARRANTY, EXPRESS OR IMPLIED, AS TO RESULTS TO BE OBTAINED BY THE ADVISER, OWNERS OF SHARES OF MARKET VECTORS BDC INCOME ETF, MARKET VECTORS EMERGING MARKETS AGGREGATE BOND ETF, MARKET VECTORS INVESTMENT GRADE FLOATING RATE ETF, MARKET VECTORS MORTGAGE REIT INCOME ETF, MARKET VECTORS RENMINBI BOND ETF AND MARKET VECTORS TREASURY-HEDGED HIGH YIELD BOND ETF, OR ANY OTHER PERSON OR ENTITY FROM THE USE OF THE BDC INDEX, EM AGGREGATE BOND INDEX, FLOATING RATE INDEX, MORTGAGE REITS INDEX, RENMINBI BOND INDEX OR TREASURY-HEDGED HIGH YIELD BOND INDEX OR ANY DATA INCLUDED THEREIN. MVIS MAKES NO EXPRESS OR IMPLIED WARRANTIES, AND EXPRESSLY DISCLAIMS ALL WARRANTIES OF MERCHANTABILITY OR FITNESS FOR A PARTICULAR PURPOSE OR USE WITH RESPECT TO THE BDC INDEX, EM AGGREGATE BOND INDEX, FLOATING RATE INDEX, MORTGAGE REITS INDEX, RENMINBI BOND INDEX OR TREASURY-HEDGED HIGH YIELD BOND INDEX OR ANY DATA INCLUDED THEREIN. WITHOUT LIMITING ANY OF THE FOREGOING, IN NO EVENT SHALL MVIS HAVE ANY LIABILITY FOR ANY SPECIAL, PUNITIVE, INDIRECT, OR CONSEQUENTIAL DAMAGES (INCLUDING LOST PROFITS), EVEN IF NOTIFIED OF THE POSSIBILITY OF SUCH DAMAGES.

The Shares of Market Vectors BDC Income ETF, Market Vectors Emerging Markets Aggregate Bond ETF, Market Vectors Mortgage REIT Income ETF and Market Vectors Renminbi Bond ETF are not sponsored, promoted, sold or supported in any other manner by Solactive AG nor does Solactive AG offer any express or implicit guarantee or assurance either with regard to the results of using the BDC Index, EM Aggregate Bond Index, Mortgage REITs Index and Renminbi Bond Index and/or its trade mark or its price at any time or in any other respect. BDC Index, EM Aggregate Bond Index, Mortgage REITs Index and Renminbi Bond Index are calculated and maintained by Solactive AG. Solactive AG uses its best efforts to ensure that the BDC Index, EM Aggregate Bond Index, Mortgage REITs Index and Renminbi Bond Index are calculated correctly. Irrespective of its obligations towards MVIS, Solactive AG has no obligation to point out errors in the BDC Index, EM Aggregate Bond Index, Mortgage REITs Index and Renminbi Bond Index to third parties including but not limited to investors and/or financial intermediaries of Market Vectors BDC Income ETF, Market Vectors Emerging Markets Aggregate Bond ETF, Market Vectors Mortgage REIT Income ETF and Market Vectors Renminbi Bond ETF. Neither publication of the BDC Index, EM Aggregate Bond Index, Mortgage REITs Index and Renminbi Bond Index by Solactive AG nor the licensing of the BDC Index, EM Aggregate Bond Index, Mortgage REITs Index and

Renminbi Bond Index or its trade mark for the purpose of use in connection with Market Vectors BDC Income ETF, Market Vectors Emerging Markets Aggregate Bond ETF, Market Vectors Mortgage REIT Income ETF and Market Vectors Renminbi Bond ETF constitutes a recommendation by Solactive AG to invest capital in Market Vectors BDC Income ETF, Market Vectors Emerging Markets Aggregate Bond ETF, Market Vectors Mortgage REIT Income ETF and Market Vectors Renminbi Bond ETF nor does it in any way represent an assurance or opinion of Solactive AG with regard to any investment in Market Vectors BDC Income ETF, Market Vectors Emerging Markets Aggregate Bond ETF, Market Vectors Mortgage REIT Income ETF and Market Vectors Renminbi Bond ETF. Solactive AG is not responsible for fulfilling the legal requirements concerning the accuracy and completeness of Market Vectors BDC Income ETF's, Market Vectors Emerging Markets Aggregate Bond ETF's, Market Vectors Mortgage REIT Income ETF's and Market Vectors Renminbi Bond ETF's Prospectus.

Market Vectors Investment Grade Floating Rate ETF is not sponsored, issued or advised by Wells Fargo & Company, Wells Fargo Securities, LLC or any of their affiliates. The Market Vectors US Investment Grade Floating Rate Index is the exclusive property of Market Vectors Index Solutions GmbH (a wholly owned subsidiary of the Adviser), which has contracted with Wells Fargo to create and maintain and with Interactive Data Pricing and Reference Data, LLC to calculate the Floating Rate Index. Neither Wells Fargo nor Interactive Data Pricing and Reference Data, LLC guarantees the accuracy and/or completeness of the Floating Rate Index or of any data supplied by it or its agents or makes any warranty as to the results to be obtained from investing in the Fund or tracking the Floating Rate Index. The Floating Rate Index is calculated by Interactive Data Pricing and Reference, LLC, which is not an adviser for or fiduciary to the Fund, and, like Wells Fargo, is not responsible for any direct, indirect or consequential damages associated with indicative optimized portfolio values and/or indicative intraday values. The Market Vectors Investment Grade Floating Rate ETF is not sponsored, endorsed, sold or promoted by Market Vectors Index Solutions GmbH and Market Vectors Index Solutions GmbH makes no representation regarding the advisability of investing in the Fund.

Market Vectors U.S. Treasury-Hedged High Yield Bond Index is the exclusive property of Market Vectors Index Solutions GmbH (a wholly owned subsidiary of the Adviser), which has contracted with Interactive Data Pricing and Reference Data, LLC to maintain and calculate the Treasury-Hedged High Yield Bond Index. Interactive Data Pricing and Reference Data, LLC is not an adviser for or a fiduciary to any account, fund or ETF managed by Van Eck Associates Corporation and is not responsible for any direct, indirect, or consequential damages associated with indicative optimized portfolio values and/or indicative intraday values. Market Vectors Treasury-Hedged High Yield Bond ETF is not sponsored, endorsed, sold or promoted by Market Vectors Index Solutions GmbH and Market Vectors Index Solutions GmbH makes no representation regarding the advisability of investing in the Fund.

Market Vectors Emerging Markets High Yield Bond ETF, Market Vectors Fallen Angel High Yield Bond ETF and Market Vectors International High Yield Bond ETF are not sponsored, endorsed, sold or promoted by Merrill Lynch. Merrill Lynch has not passed on the legality or suitability of, or the accuracy or adequacy of descriptions and disclosures relating to, Market Vectors Fallen Angel High Yield Bond ETF and Market Vectors International High Yield Bond ETF, nor makes any representation or warranty, express or implied, to the owners of Market Vectors Emerging Markets High Yield Bond ETF, Market Vectors Fallen Angel High Yield Bond ETF and Market Vectors International High Yield Bond ETF or any member of the public regarding Market Vectors Emerging Markets High Yield Bond ETF, Market Vectors Fallen Angel High Yield Bond ETF and Market Vectors International High Yield Bond ETF or the advisability of investing in Market Vectors Emerging Markets High Yield Bond ETF, Market Vectors Fallen Angel High Yield Bond ETF and Market Vectors International High Yield Bond ETF, particularly the ability of the Emerging Markets High Yield Index, Fallen Angel Index and High Yield Index to track performance of any market or strategy. Merrill Lynch's only relationship to the Adviser is the licensing of certain trademarks and trade names and indices or components thereof. The Emerging Markets High Yield Index, Fallen Angel Index and High Yield Index are determined, composed and calculated by Merrill Lynch without regard to the Adviser or Market Vectors Emerging Markets High Yield Bond ETF, Market Vectors Fallen Angel High Yield Bond ETF and Market Vectors International High Yield Bond ETF or their shareholders. Merrill Lynch has no obligation to take the needs of the Adviser or the shareholders of Market Vectors Emerging Markets High Yield Bond ETF, Market Vectors Fallen Angel High Yield Bond ETF and Market Vectors International High Yield Bond ETF into consideration in determining, composing or calculating the Emerging Markets High Yield Index, Fallen Angel Index and High Yield Index. Merrill Lynch is not responsible for and has not participated in the determination of the timing of, prices of, or quantities of the Shares of Market Vectors Emerging Markets High Yield Bond ETF, Market Vectors Fallen Angel High Yield Bond ETF and Market Vectors International High Yield Bond ETF to be issued or in the determination or calculation of the equation by which the Shares of Market Vectors Emerging Markets High Yield Bond ETF, Market Vectors Fallen Angel High Yield Bond ETF and Market Vectors International High Yield Bond ETF are to be priced, sold, purchased, or redeemed. Merrill Lynch has no obligation or liability in connection with the administration, marketing, or trading of Market Vectors Emerging Markets High Yield Bond ETF, Market Vectors Fallen Angel High Yield Bond ETF and Market Vectors International High Yield Bond ETF.

MERRILL LYNCH DOES NOT GUARANTEE THE ACCURACY AND/OR THE COMPLETENESS OF THE EMERGING MARKETS HIGH YIELD INDEX, FALLEN ANGEL INDEX AND HIGH YIELD INDEX OR ANY DATA INCLUDED THEREIN AND MERRILL LYNCH SHALL HAVE NO LIABILITY FOR ANY ERRORS, OMISSIONS, UNAVAILABILITY, OR INTERRUPTIONS THEREIN. MERRILL LYNCH MAKES

NO WARRANTY, EXPRESS OR IMPLIED, AS TO RESULTS TO BE OBTAINED BY THE ADVISER, SHAREHOLDERS OF MARKET VECTORS EMERGING MARKETS HIGH YIELD BOND ETF, MARKET VECTORS FALLEN ANGEL HIGH YIELD BOND ETF AND MARKET VECTORS INTERNATIONAL HIGH YIELD BOND ETF OR ANY OTHER PERSON OR ENTITY FROM THE USE OF THE EMERGING MARKETS HIGH YIELD INDEX, FALLEN ANGEL INDEX AND HIGH YIELD INDEX OR ANY DATA INCLUDED THEREIN. MERRILL LYNCH MAKES NO EXPRESS OR IMPLIED WARRANTIES, AND EXPRESSLY DISCLAIMS ALL WARRANTIES OF MERCHANTABILITY OR FITNESS FOR A PARTICULAR PURPOSE OR USE, WITH RESPECT TO EMERGING MARKETS HIGH YIELD INDEX, THE FALLEN ANGEL INDEX, HIGH YIELD INDEX OR ANY DATA INCLUDED THEREIN. WITHOUT LIMITING ANY OF THE FOREGOING, IN NO EVENT SHALL MERRILL LYNCH HAVE ANY LIABILITY FOR ANY SPECIAL, PUNITIVE, INDIRECT, INCIDENTAL, CONSEQUENTIAL DAMAGES, OR LOST PROFITS, EVEN IF NOTIFIED OF THE POSSIBILITY OF SUCH DAMAGES.

The BofA Merrill Lynch High Yield US Emerging Markets Liquid Corporate Plus Index, BofA Merrill Lynch US Fallen Angel High Yield Index, BofA Merrill Lynch US Fallen Angel High Yield Index, BofA Merrill Lynch Global Ex-US Issuers High Yield Constrained Index and BofA Merrill Lynch are trademarks of Merrill Lynch, Pierce, Fenner & Smith Incorporated or its affiliates and have been licensed for use by the Adviser.

Market Vectors Preferred Securities ex Financials ETF is not issued, sponsored, endorsed or advised by Wells Fargo & Company, Wells Fargo Securities, LLC or their subsidiaries and affiliates (collectively, "Wells Fargo"). Wells Fargo makes no representation or warranty, express or implied, to the Market Vectors Preferred Securities ex Financials ETF's investors or any member of the public regarding the advisability of investing in securities generally or in Market Vectors Preferred Securities ex Financials ETF particularly or the ability of any data supplied by Wells Fargo or the Preferred Securities Index to track financial instruments comprising the Preferred Securities Index or any trading market. Wells Fargo's only relationship to the Adviser is the licensing of certain trademarks and trade names of Wells Fargo and of the data supplied by Wells Fargo that is determined, composed and calculated by Wells Fargo or a third party index calculator, without regard to Market Vectors Preferred Securities ex Financials ETF or its shareholders. Wells Fargo has no obligation to take the needs of Market Vectors Preferred Securities ex Financials ETF or Market Vectors Preferred Securities ex Financials ETF's shareholders into consideration when determining, composing or calculating the data. Wells Fargo has no obligation or liability in connection with the administration, marketing or trading of Market Vectors Preferred Securities ex Financials ETF.

WELLS FARGO DOES NOT GUARANTEE THE ACCURACY AND/OR THE COMPLETENESS OF ANY INDEX DATA OR OTHER INFORMATION OR DATA SUPPLIED BY IT OR ANY DATA INCLUDED THEREIN. WELLS FARGO MAKES NO WARRANTY, EXPRESS OR IMPLIED, AS TO RESULTS TO BE OBTAINED BY THE ADVISER AND MARKET VECTORS PREFERRED SECURITIES EX FINANCIALS ETF, OR ANY OTHER PERSON OR ENTITY FROM THE USE OF THE PREFERRED SECURITIES INDEX AND OTHER DATA SUPPLIED BY WELLS FARGO OR ANY DATA INCLUDED THEREIN. WELLS FARGO MAKES NO EXPRESS OR IMPLIED WARRANTIES, AND EXPRESSLY DISCLAIMS ALL WARRANTIES OF MERCHANTABILITY OR FITNESS FOR A PARTICULAR PURPOSE OR USE WITH RESPECT TO THE PREFERRED SECURITIES INDEX OR OTHER DATA SUPPLIED BY WELLS FARGO OR ANY DATA INCLUDED THEREIN. WITHOUT LIMITING ANY OF THE FOREGOING, IN NO EVENT SHALL WELLS FARGO HAVE ANY LIABILITY FOR ANY SPECIAL, PUNITIVE, INDIRECT, OR CONSEQUENTIAL DAMAGES (INCLUDING LOST PROFITS), EVEN IF NOTIFIED OF THE POSSIBILITY OF SUCH DAMAGES.

NYSE ARCA IS NOT AFFILIATED WITH THE ADVISER OR WELLS FARGO AND DOES NOT APPROVE, ENDORSE, REVIEW OR RECOMMEND WELLS FARGO, VAN ECK OR MARKET VECTORS PREFERRED SECURITIES EX FINANCIALS ETF.

Market Vectors Preferred Securities ex Financials ETF is based on the Wells Fargo® Hybrid and Preferred Securities ex Financials Index and the values of such Wells Fargo® Hybrid and Preferred Securities ex Financials Index are derived from sources deemed reliable, but NYSE Arca and its suppliers do not guarantee the correctness or completeness of the Wells Fargo® Hybrid and Preferred Securities ex Financials Index, its values or other information furnished in connection with the Wells Fargo® Hybrid and Preferred Securities ex Financials Index. NYSE ARCA MAKES NO WARRANTY, EXPRESS OR IMPLIED, AS TO THE RESULTS TO BE OBTAINED BY ANY PERSON OR ENTITY FROM THE USE OF THE PREFERRED SECURITIES INDEX, TRADING BASED ON THE PREFERRED SECURITIES INDEX, OR ANY DATA INCLUDED THEREIN IN CONNECTION WITH THE TRADING OF THE ADVISER'S PRODUCTS, OR FOR ANY OTHER USE. WELLS FARGO AND NYSE ARCA MAKE NO WARRANTIES, EXPRESS OR IMPLIED, AND HEREBY EXPRESSLY DISCLAIM ALL WARRANTIES OF MERCHANTABILITY OR FITNESS FOR A PARTICULAR PURPOSE OR USE WITH RESPECT TO THE PREFERRED SECURITIES INDEX OR ANY DATA INCLUDED THEREIN.

The financial highlights table is intended to help you understand the Funds' financial performance since each Fund's inception. Certain information reflects financial results for a single Fund Share. The total returns in the table represent that rate that an investor would have earned (or lost) on an investment in a Fund (assuming reinvestment of all dividends and distributions). This information has been audited by Ernst & Young LLP, the Trust's independent registered public accounting firm, whose report, along with the Funds' financial statements, are included in the Funds' Annual Report, which is available upon request.

FINANCIAL HIGHLIGHTS (continued)

For a share outstanding throughout each period:

	BDC Income ETF	
	For the Year Ended April 30, 2014	For the Period February 11, 2013(a) through April 30, 2013
Net asset value, beginning of period	\$ 20.72	\$ 19.98
Income from investment operations:		
Net investment income	1.37	0.21
Net realized and unrealized gain (loss) on investments	(0.97)	0.74
Total from investment operations	0.40	0.95
Less:		
Dividends from net investment income	(1.28)	(0.21)
Net asset value, end of period	\$ 19.84	\$ 20.72
Total return (b)	1.94%	4.79%(c)
Ratios/Supplemental Data		
Net assets, end of period (000's)	\$33,728	\$11,398
Ratio of gross expenses to average net assets	0.81%	4.82%(d)
Ratio of net expenses to average net assets	0.40%	0.40%(d)
Ratio of net expenses, excluding interest expense, to average net assets	0.40%	0.40%(d)
Ratio of net investment income to average net assets	7.38%	6.67%(d)
Portfolio turnover rate	14%	0%(c)

	Emerging Markets Aggregate Bond ETF		
	For the Year Ended April 30,		For the Period May 11, 2011(a) through April 30, 2012
	2014	2013	
Net asset value, beginning of period	\$ 26.43	\$ 25.28	\$25.00
Income from investment operations:			
Net investment income	1.19	1.16	1.30
Net realized and unrealized gain (loss) on investments	(2.49)	1.10	0.18
Total from investment operations	(1.30)	2.26	1.48
Less:			
Dividends from net investment income	(0.61)	(1.10)	(1.19)
Distributions from net realized capital gains	-	(0.01)	(0.01)
Return of capital	(0.57)	-	-
Total dividends and distributions	(1.18)	(1.11)	(1.20)
Net asset value, end of period	\$ 23.95	\$ 26.43	\$25.28
Total return (b)	(4.78)%	9.25%	6.05%(c)
Ratios/Supplemental Data			
Net assets, end of period (000's)	\$21,556	\$47,571	\$7,583
Ratio of gross expenses to average net assets	1.34%	1.26%	1.92%(d)
Ratio of net expenses to average net assets	0.50%	0.49%	0.49%(d)
Ratio of net expenses, excluding interest expense, to average net assets	0.49%	0.49%	0.49%(d)
Ratio of net investment income to average net assets	4.57%	4.92%	5.44%(d)
Portfolio turnover rate	58%	11%	11%(c)

(a) Commencement of operations

(b) Total return is calculated assuming an initial investment made at the net asset value at the beginning of period, reinvestment of any dividends and distributions at net asset value on the dividend/distributions payment date and a redemption at the net asset value on the last day of the period. The return does not reflect the deduction of taxes that a shareholder would pay on Fund dividends/distributions or the redemption of Fund shares.

(c) Not annualized

(d) Annualized

For a share outstanding throughout each period:

	Emerging Markets High Yield Bond ETF	
	For the Year Ended April 30, 2014	For the Period May 8, 2012(a) through April 30, 2013
Net asset value, beginning of period	\$ 26.86	\$ 25.03
Income from investment operations:		
Net investment income	1.51	1.54
Net realized and unrealized gain (loss) on investments	(1.21)	1.75
Total from investment operations	0.30	3.29
Less:		
Dividends from net investment income	(1.48)	(1.45)
Distributions from net realized capital gains	-	(0.01)
Total dividends and distributions	(1.48)	(1.46)
Net asset value, end of period.....	\$ 25.68	\$ 26.86
Total return (b)	1.34%	13.47%(c)
Ratios/Supplemental Data		
Net assets, end of period (000's)	\$339,021	\$247,080
Ratio of gross expenses to average net assets.....	0.53%	0.69%(d)
Ratio of net expenses to average net assets.....	0.40%	0.40%(d)
Ratio of net expenses, excluding interest expense, to average net assets.....	0.40%	0.40%(d)
Ratio of net investment income to average net assets.....	6.05%	6.09%(d)
Portfolio turnover rate.....	16%	20%(c)

	Emerging Markets Local Currency Bond ETF			For the Period July 22, 2010(a) through April 30, 2011
	For the Year Ended April 30,			
	2014	2013	2012	
Net asset value, beginning of period	\$ 27.56	\$ 26.28	\$ 27.74	\$ 25.11
Income from investment operations:				
Net investment income	1.38	1.36	1.41	0.96
Net realized and unrealized gain (loss) on investments	(3.98)	1.13	(1.54)	2.51
Total from investment operations	(2.60)	2.49	(0.13)	3.47
Less:				
Dividends from net investment income	(0.87)	(1.14)	(1.33)	(0.84)
Return of capital	(0.40)	(0.07)	-	-
Total dividends	(1.27)	(1.21)	(1.33)	(0.84)
Net asset value, end of period.....	\$ 23.69	\$ 27.56	\$ 26.28	\$ 27.74
Total return (b)	(9.35)%	9.75%	(0.34)%	14.02%(c)
Ratios/Supplemental Data				
Net assets, end of period (000's)	\$810,369	\$1,504,998	\$741,109	\$349,530
Ratio of gross expenses to average net assets.....	0.52%	0.48%	0.47%	0.49%(d)
Ratio of net expenses to average net assets.....	0.47%	0.47%	0.47%	0.49%(d)
Ratio of net expenses, excluding interest expense, to average net assets.....	0.47%	0.47%	0.47%	0.48%(d)
Ratio of net investment income to average net assets.....	5.47%	5.28%	5.71%	5.60%(d)
Portfolio turnover rate.....	16%	16%	21%	3%(c)

(a) Commencement of operations

(b) Total return is calculated assuming an initial investment made at the net asset value at the beginning of period, reinvestment of any dividends and distributions at net asset value on the dividend/distributions payment date and a redemption at the net asset value on the last day of the period. The return does not reflect the deduction of taxes that a shareholder would pay on Fund dividends/distributions or the redemption of Fund shares.

(c) Not annualized

(d) Annualized

FINANCIAL HIGHLIGHTS (continued)

For a share outstanding throughout each period:

	Fallen Angel High Yield Bond ETF		
	For the Year Ended April 30,		For the Period April 10, 2012(a) through April 30, 2012
	2014	2013	
Net asset value, beginning of period	\$ 27.54	\$ 25.20	\$ 25.00
Income from investment operations:			
Net investment income	1.54	1.62	0.07
Net realized and unrealized gain on investments	0.37	2.39	0.13
Total from investment operations	1.91	4.01	0.20
Less:			
Dividends from net investment income	(1.55)	(1.55)	-
Distributions from net realized capital gains	(0.08)	(0.12)	-
Total dividends and distributions	(1.63)	(1.67)	-
Net asset value, end of period	\$ 27.82	\$ 27.54	\$ 25.20
Total return (b)	7.31%	16.40%	0.80%(c)
Ratios/Supplemental Data			
Net assets, end of period (000's)	\$16,695	\$11,017	\$10,080
Ratio of gross expenses to average net assets	1.47%	1.48%	6.27%(d)
Ratio of net expenses to average net assets	0.40%	0.40%	0.40%(d)
Ratio of net expenses, excluding interest expense, to average net assets	0.40%	0.40%	0.40%(d)
Ratio of net investment income to average net assets	5.72%	6.16%	4.90%(d)
Portfolio turnover rate	35%	34%	0%(c)

	International High Yield Bond ETF		
	For the Year Ended April 30,		For the Period April 2, 2012(a) through April 30, 2012
	2014	2013	
Net asset value, beginning of period	\$ 27.37	\$ 24.93	\$ 24.96
Income from investment operations:			
Net investment income	1.66	1.43	0.10
Net realized and unrealized gain (loss) on investments	0.44	2.43	(0.13)
Total from investment operations	2.10	3.86	(0.03)
Less:			
Dividends from net investment income	(1.69)	(1.42)	-
Distributions from net realized capital gains	(0.05)	-	-
Total dividends and distributions	(1.74)	(1.42)	-
Net asset value, end of period	\$ 27.73	\$ 27.37	\$ 24.93
Total return (b)	8.06%	16.01%	(0.12)%(c)
Ratios/Supplemental Data			
Net assets, end of period (000's)	\$160,853	\$273,736	\$19,943
Ratio of gross expenses to average net assets	0.58%	0.52%	2.85%(d)
Ratio of net expenses to average net assets	0.40%	0.40%	0.40%(d)
Ratio of net expenses, excluding interest expense, to average net assets	0.40%	0.40%	0.40%(d)
Ratio of net investment income to average net assets	5.59%	5.81%	5.65%(d)
Portfolio turnover rate	27%	11%	0%(c)

(a) Commencement of operations

(b) Total return is calculated assuming an initial investment made at the net asset value at the beginning of period, reinvestment of any dividends and distributions at net asset value on the dividend/distributions payment date and a redemption at the net asset value on the last day of the period. The return does not reflect the deduction of taxes that a shareholder would pay on Fund dividends/distributions or the redemption of Fund shares.

(c) Not annualized

(d) Annualized

For a share outstanding throughout each period:

	Investment Grade Floating Rate ETF			
	For the Year Ended April 30,			For the Period
	2014	2013	2012	April 25, 2011(a) through April 30, 2011
Net asset value, beginning of period	\$ 24.95	\$ 24.27	\$24.82	\$24.82
Income from investment operations:				
Net investment income	0.15	0.23	0.23	-(e)
Net realized and unrealized gain (loss) on investments	0.07	0.69	(0.58)	-
Total from investment operations	0.22	0.92	(0.35)	-
Less:				
Dividends from net investment income.....	(0.15)	(0.24)	(0.20)	-
Net asset value, end of period.....	\$ 25.02	\$ 24.95	\$24.27	\$24.82
Total return (b)	0.88%	3.82%	(1.40)%	0.00%(c)
Ratios/Supplemental Data				
Net assets, end of period (000's)	\$97,584	\$17,462	\$7,282	\$4,965
Ratio of gross expenses to average net assets.....	0.54%	1.48%	1.92%	30.87%(d)
Ratio of net expenses to average net assets.....	0.19%	0.19%	0.19%	0.19%(d)
Ratio of net expenses, excluding interest expense, to average net assets.....	0.19%	0.19%	0.19%	0.19%(d)
Ratio of net investment income (loss) to average net assets	0.62%	0.91%	0.95%	(0.15)%(d)
Portfolio turnover rate.....	13%	5%	14%	0%(c)

	Mortgage REIT Income ETF		
	For the Year Ended		For the Period
	2014	2013	August 16, 2011(a) through April 30, 2012
Net asset value, beginning of period	\$ 29.41	\$ 25.35	\$ 24.85
Income from investment operations:			
Net investment income	3.06	2.84	2.07
Net realized and unrealized gain (loss) on investments	(4.85)	4.08	0.36
Total from investment operations	(1.79)	6.92	2.43
Less:			
Dividends from net investment income.....	(2.61)	(2.72)	(1.93)
Distributions from net realized capital gains	-	(0.14)	-
Return of capital	(0.61)	-	-
Total dividends and distributions	(3.22)	(2.86)	(1.93)
Net asset value, end of period.....	\$ 24.40	\$ 29.41	\$ 25.35
Total return (b)	(4.87)%	28.75%	10.87%(c)
Ratios/Supplemental Data			
Net assets, end of period (000's)	\$106,140	\$130,884	\$34,228
Ratio of gross expenses to average net assets.....	0.60%	0.58%	1.19%(d)
Ratio of net expenses to average net assets.....	0.41%	0.41%	0.41%(d)
Ratio of net expenses, excluding interest expense, to average net assets.....	0.40%	0.40%	0.40%(d)
Ratio of net investment income to average net assets	12.22%	11.60%	14.50%(d)
Portfolio turnover rate.....	26%	6%	8%(c)

(a) Commencement of operations

(b) Total return is calculated assuming an initial investment made at the net asset value at the beginning of period, reinvestment of any dividends and distributions at net asset value on the dividend/distributions payment date and a redemption at the net asset value on the last day of the period. The return does not reflect the deduction of taxes that a shareholder would pay on Fund dividends/distributions or the redemption of Fund shares.

(c) Not annualized

(d) Annualized

(e) Amount represents less than \$0.005 per share

FINANCIAL HIGHLIGHTS (continued)

For a share outstanding throughout each period:

	Preferred Securities ex Financials ETF	
	For the Year Ended April 30, 2014	For the Period July 16, 2012(a) through April 30, 2013
Net asset value, beginning of period	\$ 20.69	\$ 20.06
Income from investment operations:		
Net investment income	1.25	0.89
Net realized and unrealized gain (loss) on investments	—(e)	0.57
Total from investment operations	1.25	1.46
Less:		
Dividends from net investment income	(1.24)	(0.83)
Net asset value, end of period	\$ 20.70	\$ 20.69
Total return (b)	6.59%	7.38%(c)

Ratios/Supplemental Data

Net assets, end of period (000's)	\$162,519	\$163,471
Ratio of gross expenses to average net assets	0.53%	0.51%(d)
Ratio of net expenses to average net assets	0.40%	0.40%(d)
Ratio of net expenses, excluding interest expense, to average net assets	0.40%	0.40%(d)
Ratio of net investment income to average net assets	6.40%	6.25%(d)
Portfolio turnover rate	19%	21%(c)

	Renminbi Bond ETF		
	For the Year Ended April 30,		For the Period October 11, 2011(a) through April 30, 2012
	2014	2013	
Net asset value, beginning of period	\$26.47	\$25.61	\$24.93
Income from investment operations:			
Net investment income	0.66	0.53	0.27
Net realized and unrealized gain (loss) on investments	(0.63)	0.89	0.63
Total from investment operations	0.03	1.42	0.90
Less:			
Dividends from net investment income	(0.96)	(0.56)	(0.22)
Net asset value, end of period	\$25.54	\$26.47	\$25.61
Total return (b)	0.08%	5.61%	3.61%(c)

Ratios/Supplemental Data

Net assets, end of period (000's)	\$5,107	\$5,293	\$5,121
Ratio of gross expenses to average net assets	3.08%	2.42%	3.32%(d)
Ratio of net expenses to average net assets	0.39%	0.39%	0.39%(d)
Ratio of net expenses, excluding interest expense, to average net assets	0.39%	0.39%	0.39%(d)
Ratio of net investment income to average net assets	2.51%	2.05%	2.01%(d)
Portfolio turnover rate	31%	26%	11%(c)

(a) Commencement of operations

(b) Total return is calculated assuming an initial investment made at the net asset value at the beginning of period, reinvestment of any dividends and distributions at net asset value on the dividend/distributions payment date and a redemption at the net asset value on the last day of the period. The return does not reflect the deduction of taxes that a shareholder would pay on Fund dividends/distributions or the redemption of Fund shares.

(c) Not annualized

(d) Annualized

(e) Amount represents less than \$0.005 per share

For a share outstanding throughout each period:

	<u>Treasury-Hedged High Yield Bond ETF</u>	
	<u>For the Year Ended April 30, 2014</u>	<u>For the Period March 21, 2013(a) through April 30, 2013</u>
Net asset value, beginning of period	\$ 25.34	\$ 25.00
Income from investment operations:		
Net investment income	0.89	0.06
Net realized and unrealized gain on investments	<u>0.48</u>	<u>0.28</u>
Total from investment operations	<u>1.37</u>	<u>0.34</u>
Less:		
Dividends from net investment income	(0.85)	-
Distributions from net realized capital gains	<u>(0.23)</u>	<u>-</u>
Total dividends and distributions	<u>(1.08)</u>	<u>-</u>
Net asset value, end of period.....	<u>\$ 25.63</u>	<u>\$ 25.34</u>
Total return (b)	5.55%	1.36%(c)
Ratios/Supplemental Data		
Net assets, end of period (000's)	\$10,251	\$10,136
Ratio of gross expenses to average net assets.....	2.50%	4.53%(d)
Ratio of net expenses to average net assets.....	1.22%	1.54%(d)
Ratio of net expenses, excluding interest expense and interest on securities sold short to average net assets	0.50%	0.50%(d)
Ratio of net investment income to average net assets	3.52%	2.26%(d)
Portfolio turnover rate.....	41%	124%(c)

(a) Commencement of operations

(b) Total return is calculated assuming an initial investment made at the net asset value at the beginning of period, reinvestment of any dividends and distributions at net asset value on the dividend/distributions payment date and a redemption at the net asset value on the last day of the period. The return does not reflect the deduction of taxes that a shareholder would pay on Fund dividends/distributions or the redemption of Fund shares.

(c) Not annualized

(d) Annualized

PREMIUM/DISCOUNT INFORMATION

Information regarding how often the Shares of a Fund traded on NYSE Arca at a price above (*i.e.*, at a premium) or below (*i.e.*, at a discount) the NAV of the Fund during the past four calendar quarters, as applicable, can be found at www.marketvectorsetfs.com.

GENERAL INFORMATION

CONTINUOUS OFFERING

The method by which Creation Units are created and traded may raise certain issues under applicable securities laws. Because new Creation Units are issued and sold by the Trust on an ongoing basis, at any point a “distribution,” as such term is used in the Securities Act, may occur. Broker dealers and other persons are cautioned that some activities on their part may, depending on the circumstances, result in their being deemed participants in a distribution in a manner which could render them statutory underwriters and subject them to the prospectus delivery and liability provisions of the Securities Act.

For example, a broker dealer firm or its client may be deemed a statutory underwriter if it takes Creation Units after placing an order with the Distributor, breaks them down into constituent Shares, and sells such Shares directly to customers, or if it chooses to couple the creation of a supply of new Shares with an active selling effort involving solicitation of secondary market demand for Shares. A determination of whether one is an underwriter for purposes of the Securities Act must take into account all the facts and circumstances pertaining to the activities of the broker dealer or its client in the particular case, and the examples mentioned above should not be considered a complete description of all the activities that could lead to a categorization as an underwriter.

Broker dealers who are not “underwriters” but are participating in a distribution (as contrasted to ordinary secondary trading transactions), and thus dealing with Shares that are part of an “unsold allotment” within the meaning of Section 4(3)(C) of the Securities Act, would be unable to take advantage of the prospectus delivery exemption provided by Section 4(3) of the Securities Act. This is because the prospectus delivery exemption in Section 4(3) of the Securities Act is not available in respect of such transactions as a result of Section 24(d) of the 1940 Act. As a result, broker dealer firms should note that dealers who are not underwriters but are participating in a distribution (as contrasted with ordinary secondary market transactions) and thus dealing with the Shares that are part of an overallotment within the meaning of Section 4(3)(A) of the Securities Act would be unable to take advantage of the prospectus delivery exemption provided by Section 4(3) of the Securities Act. Firms that incur a prospectus delivery obligation with respect to Shares are reminded that, under Rule 153 of the Securities Act, a prospectus delivery obligation under Section 5(b)(2) of the Securities Act owed to an exchange member in connection with a sale on NYSE Arca is satisfied by the fact that the prospectus is available at NYSE Arca upon request. The prospectus delivery mechanism provided in Rule 153 is only available with respect to transactions on an exchange.

In addition, certain affiliates of the Funds and the Adviser may purchase and resell Fund shares pursuant to this Prospectus.

OTHER INFORMATION

The Trust was organized as a Delaware statutory trust on March 15, 2001. Its Declaration of Trust currently permits the Trust to issue an unlimited number of Shares of beneficial interest. If shareholders are required to vote on any matters, each Share outstanding would be entitled to one vote. Annual meetings of shareholders will not be held except as required by the 1940 Act and other applicable law. See the Funds’ SAI for more information concerning the Trust’s form of organization. Section 12(d)(1) of the 1940 Act restricts investments by investment companies in the securities of other investment companies, including Shares of a Fund (except Market Vectors BDC Income ETF). Registered investment companies are permitted to invest in the Funds (except Market Vectors BDC Income ETF) beyond the limits set forth in Section 12(d)(1) subject to certain terms and conditions set forth in an SEC exemptive order issued to the Trust, including that such investment companies enter into an agreement with such Fund.

Dechert LLP serves as counsel to the Trust, including the Funds. Ernst & Young LLP serves as the Trust’s independent registered public accounting firm and will audit the Fund’s financial statements annually.

ADDITIONAL INFORMATION

This Prospectus does not contain all the information included in the Registration Statement filed with the SEC with respect to the Funds’ Shares. Information about the Funds can be reviewed and copied at the SEC’s Public Reference Room and information on the operation of the Public Reference Room may be obtained by calling the SEC at 1.202.551.8090. The Funds’ Registration Statement, including this Prospectus, the Funds’ SAI and the exhibits may be examined at the offices of the SEC (100 F Street, NE, Washington, DC 20549) or on the EDGAR database at the SEC’s website (<http://www.sec.gov>), and copies may be obtained,

after paying a duplicating fee, by electronic request at the following email address: publicinfo@sec.gov, or by writing the SEC's Public Reference Section, Washington, DC 20549-1520. These documents and other information concerning the Trust also may be inspected at the offices of NYSE Arca (20 Broad Street, New York, New York 10005).

The SAI for the Funds, which has been filed with the SEC, provides more information about the Funds. The SAI for the Funds is incorporated herein by reference and is legally part of this Prospectus. Additional information about the Funds' investments is available in each Fund's annual and semi-annual reports to shareholders. In each Fund's annual report, you will find a discussion of the market conditions and investment strategies that significantly affected the Fund's performance during its last fiscal year. The SAI and the Funds' annual and semi-annual reports may be obtained without charge by writing to the Funds at Van Eck Securities Corporation, the Funds' distributor, at 335 Madison Avenue, New York, New York 10017 or by calling the distributor at the following number: Investor Information: 1.888.MKT.VCTR (658-8287).

Shareholder inquiries may be directed to the Funds in writing to 335 Madison Avenue, 19th Floor, New York, New York 10017 or by calling 1.888.MKT.VCTR (658-8287).

The Funds' SAI is available at www.marketvectorsetfs.com.

(Investment Company Act file no. 811-10325)

[THIS PAGE INTENTIONALLY LEFT BLANK]

For more detailed information about the Funds, see the SAI dated September 1, 2014, which is incorporated by reference into this Prospectus. Additional information about the Funds' investments will be available in each Fund's annual and semi-annual reports to shareholders. In each Fund's annual report, you will find a discussion of the market conditions and investment strategies that significantly affected the Fund's performance during its last fiscal year.

Call Van Eck at 888.MKT.VCTR to request, free of charge, the annual or semi-annual reports, the SAI, or other information about the Funds or to make shareholder inquiries. You may also obtain the SAI or a Fund's annual or semi-annual reports, when available, by visiting the Van Eck website at www.marketvectorsetfs.com.

Information about the Funds (including the SAI) can also be reviewed and copied at the SEC Public Reference Room in Washington, D.C. Information about the operation of the Public Reference Room may be obtained by calling 202.551.8090.

Reports and other information about the Funds are available on the EDGAR Database on the SEC's internet site at <http://www.sec.gov>. In addition, copies of this information may be obtained, after paying a duplicating fee, by electronic request at the following email address: publicinfo@sec.gov, or by writing the SEC's Public Reference Section, Washington, DC 20549-0102.

Transfer Agent: The Bank of New York Mellon

SEC Registration Number: 333-123257

1940 Act Registration Number: 811-10325

INCOMEPRO

888.MKT.VCTR
marketvectorsetfs.com