May 2019

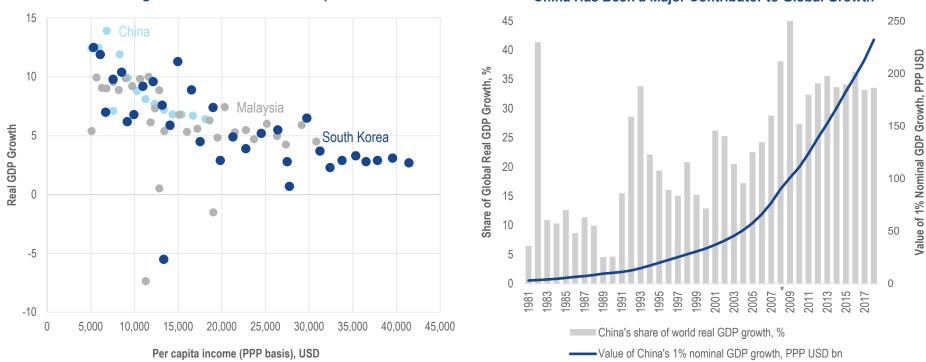


Access the opportunities.

China in 2019: Pursuing a middle-income growth model

Natural slowdown, bigger global contribution

- We believe China's economy is bound to slow as it matures and relies more on consumption similar to what happened with regional peers
- China's contribution to global growth will still remain significant, in our opinion



China Has High Real GDP but Low Per Capita Income

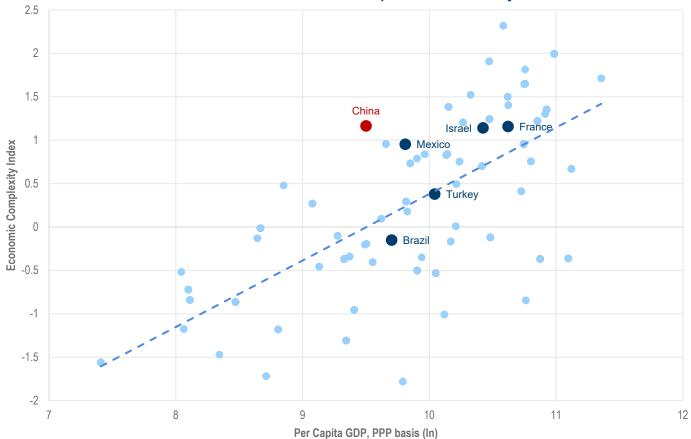
China Has Been a Major Contributor to Global Growth

Source: VanEck; Bloomberg. GDP: gross domestic product. PPP basis: Adjusted based on purchasing power parity, which accounts for differences in price levels. *Although not shown, china accounted for 100% of Global Real GDP in 2009.



Innovation, economic complexity ahead of peers

- We believe China's innovation record is impressive
- Economic complexity is significantly above the peer group



China Has a Diverse and Sophisticated Economy

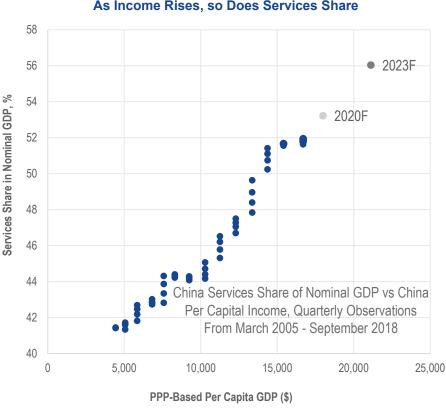
Source: VanEck, Bloomberg LP (left). The **Economic Complexity Index (ECI)** is a holistic measure of the productive capabilities of large economic systems, usually cities, regions, or countries. In particular, the ECI looks to explain the knowledge accumulated in a population and that is expressed in the economic activities present in a city, country, or region. To achieve this goal, the ECI defines the knowledge available in a location, as the average knowledge of the activities present in it, and the knowledge of an activity as the average knowledge of the places where that economic activity is conducted.



Vantek

Source: Bloomberg LP. GDP: Gross Domestic Product.

*Consumption refers to activities that directly provide utility to people, and investment refers to the accumulation of capital goods

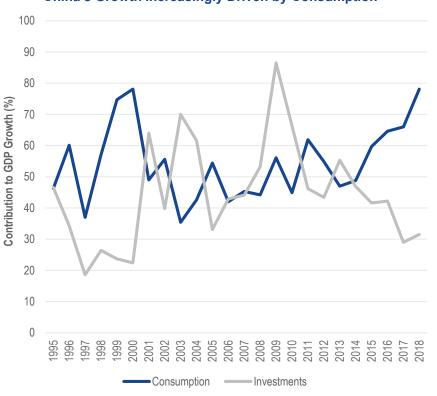


As Income Rises, so Does Services Share

associated with a higher share of services in GDP

The share of GDP driven by investment is slipping below 30% and services account for nearly 60% of fixed investments

Rising middle class drives secular transformation to consumption-base economy - higher incomes are

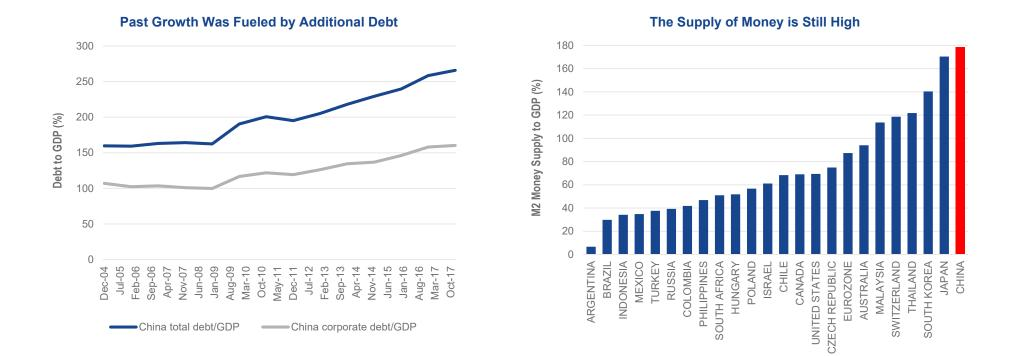


China's Growth Increasingly Driven by Consumption*

Secular transformation to consumption-based economy

Transformation has costs – widening macro imbalances

- China accumulated multiple macroeconomic imbalances while getting richer
- China's leverage including corporates is among the highest in the world
- So is M2/GDP ratio

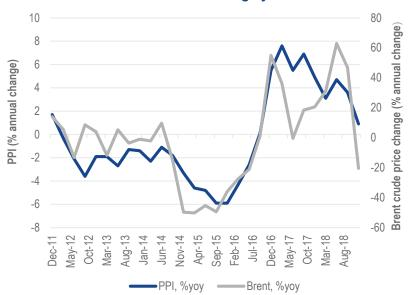


Source: Bloomberg LP (left); Unassuming Economist (right). M2 is a calculation of the money supply that includes cash and checking deposits, savings deposits, money market securities, mutual funds and other time deposits.

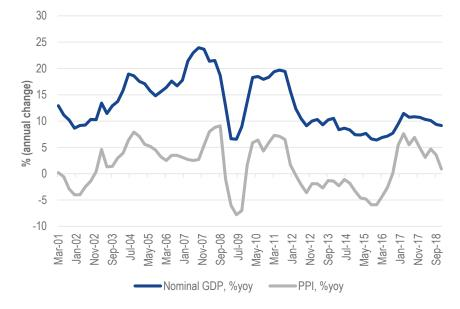


Price deflation reignited debt concerns

- Even though the producer price index (PPI) is driven mostly by commodity prices...
- ...it pushes nominal GDP lower, worsening China's debt/GDP ratio



PPI and Oil Prices are Highly Correlated



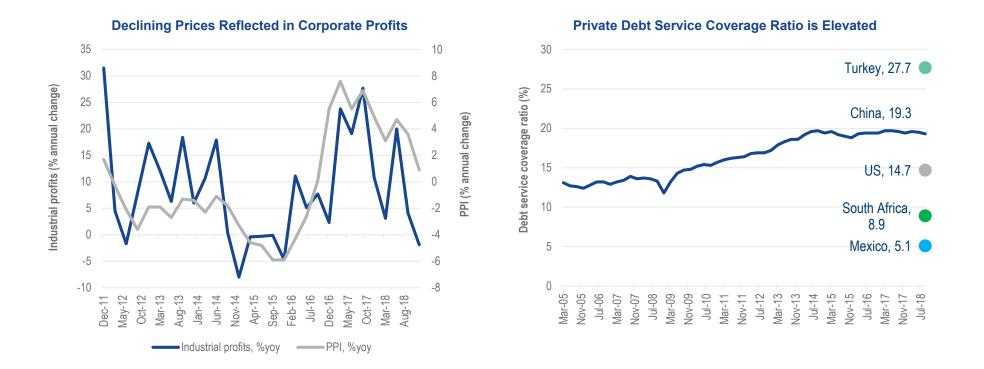
Decreasing Prices Have Pushed Down Nominal GDP



Source: VanEck Research, Bloomberg LP. PPI: Producer Price Index.

Price deflation has implications for corporates

- Lower PPI and nominal GDP growth may eat into corporate profits...
- ...which can be problematic as debt servicing ratios remain high



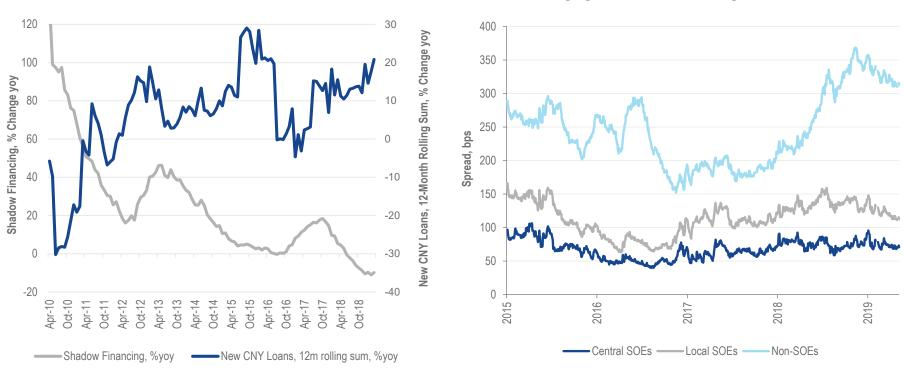
Source: VanEck Research, Bloomberg LP. Debt service coverage ratio is the ratio of cash available to debt servicing for interest, principal and lease payments.



Dealing with imbalances is painful

China Lending: New Loans Up, Shadow Banking Down

- China has begun to address some of the most pressing issues high leverage and shadow banking
- However, the deleveraging drive hit the private sector and smaller companies the hardest in our opinion, while State Owned Enterprise ("SOE") borrowing costs remained almost untouched



Deleveraging Has Raised Borrowing Costs for Non-SOEs

Source: VanEck, Bloomberg LP (left); UBS (right). SOE: State-Owned Enterprise. Shadow banking comprises private credit intermediation occurring outside the formal banking system.



Some traditional policy tools appear less effective

- We believe the transmission mechanism is not working properly in 2018, as past policy moves (2018 RRR cuts) failed to ease China's financial conditions as they had in the past easing cycles
- The PBoC, however, persevered, and the "drip stimulus" approach is finally bringing fruit



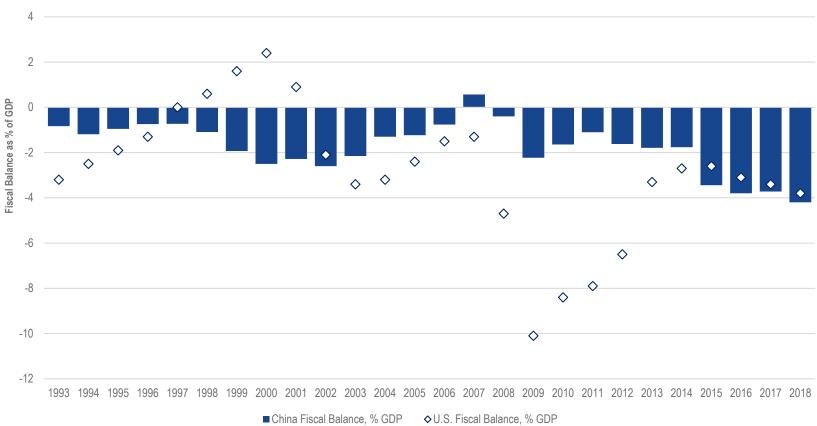
Citi China Financial Conditions Index

VanEck®

Source: Bloomberg. RRR: required reserve ratio.

Fiscal stance remains stimulative

- Authorities are relying more on policy support through fiscal channels, in our view
- China's budget deficit was at historic wide in 2018...
- ...albeit not as wide as it was in the U.S. after the global financial crisis



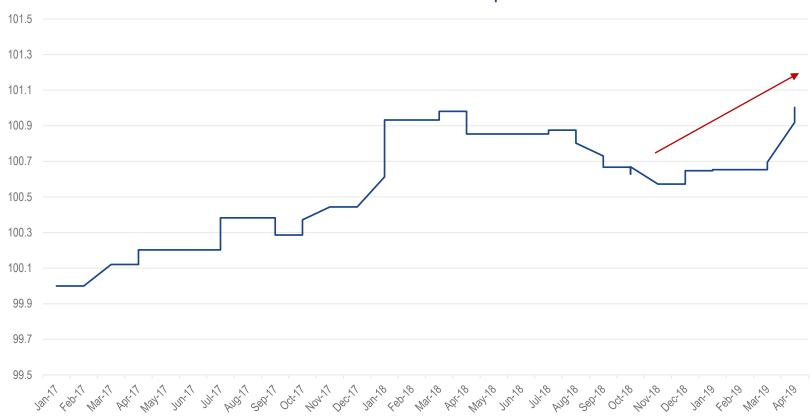
China Fiscal Balance, % GDP

Source: Bloomberg.



China growth forecasts becoming less pessimistic

- Downward revisions to GDP growth forecasts appear to have bottomed out
- We believe drip stimulus is kicking in



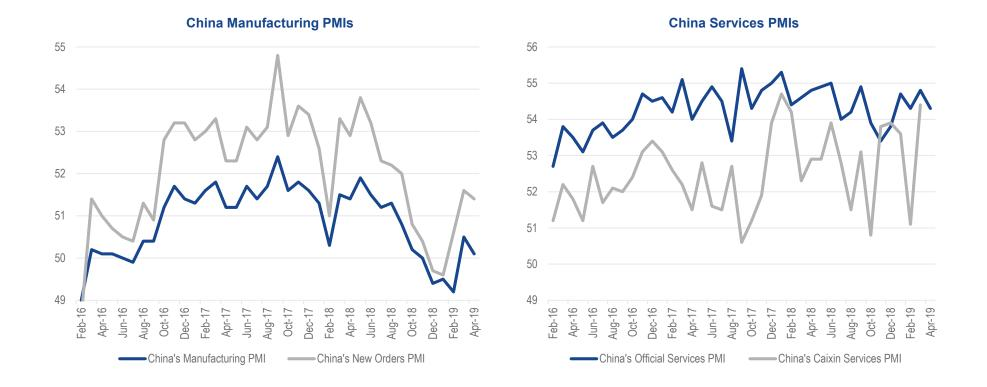
China Growth Forecast Revisions Show Drip Stimulus Effect

Source: VanEck; Bloomberg LP.



Services look fine and manufacturing may be turning

- · We believe China's manufacturing investments are rebounding
- Services look steady and new orders are rebounding

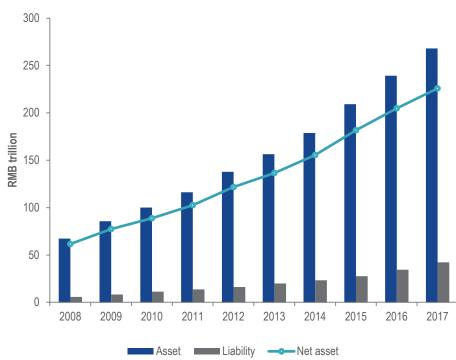


Source: Bloomberg. Purchasing Manager Index: is an indicator of economic health of a sector.

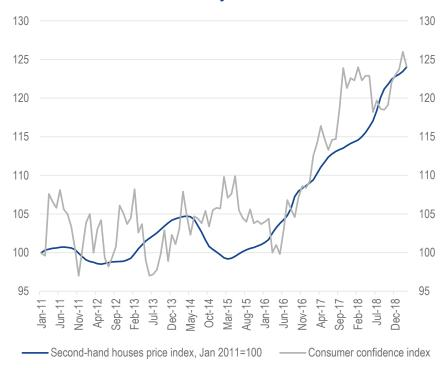


Important policy buffer: household balance sheets

- We believe household balance sheets are currently in good shape
- However, property comprises a large portion of household assets and consumer confidence shows strong correlation with housing sector
- A sustained drawdown in housing prices could have an outsized impact on consumer confidence and spending







Consumer confidence and housing prices are closely linked

Left chart: Source: BofA Merrill Lynch Global Research, CEIC.

Right chart: Source: BofA Merrill Lynch Global Research estimates, CEIC, Wind, PBoC. Other financial assets include stock, bond, insurance, trust and peer to peer investments



Geopolitical considerations to grow in importance

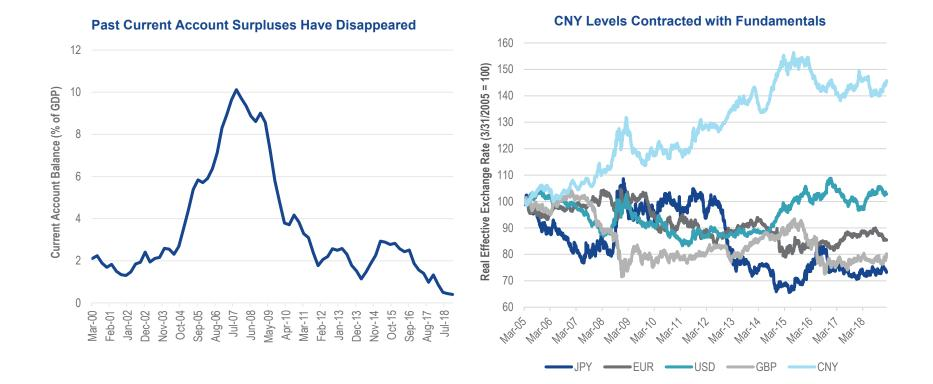
- Trade dispute with the U.S. is affecting trade flows and confidence
- We believe geopolitical issues will not disappear any time soon as U.S. demands strike at the heart of China's growth/social model
- Some supply chains may shift out of China
- China establishing alternative geopolitical networks/structures



US-China Trade: Exports to China

U.S. currency demands may create problems down the road

- The U.S.' "CNY stability" demand is in contradiction with fundamentals (slower growth, smaller current account surpluses)
- Renminbi appreciated a lot relative to regional peers and other reserve currencies in the past several years



Sources: Bloomberg. Real effective exchange rate is an index that describes the strength of a currency relative to a basket of currencies of a country's trading partners, taking into account differences in price levels in each country. Current account: the current account consists of the balance of trade, net primary income or factor income and net cash transfers, that have taken place over a given period of time. Past performance is not indicative of future results. Index performance is not representative of fund performance. See disclaimers at the end of this presentations.



Disclosure

Please note that Van Eck Securities Corporation (an affiliated broker-dealer of Van Eck Associates Corporation) may offer investments products that invest in the asset classes and country included in this presentation.

This is not an offer to buy or sell, or a solicitation of any offer to buy or sell any of the securities mentioned herein. The information presented does not involve the rendering of personalized investment, financial, legal, or tax advice. Certain statements contained herein may constitute projections, forecasts and other forward looking statements, which do not reflect actual results, are valid as of the date of this communication and subject to change without notice. Information provided by third party sources are believed to be reliable and have not been independently verified for accuracy or completeness and cannot be guaranteed. The information herein represents the opinion of the author(s), but not necessarily those of VanEck.

All investing is subject to risk, including the possible loss of the money you invest. As with any investment strategy, there is no guarantee that investment objectives will be met and investors may lose money. Diversification does not ensure a profit or protect against a loss in a declining market. Past performance is no guarantee of future results.

